
Surgicom
sudarsanam
SPINNING MILLS
Sudarsanam
FABRICS
taramtextiles

# Annual Report 2023-2024



# Our Founder's Mentor




SHRI P.A.C. RAMASAMY RAJA

# Our Founder



SHRI N.K. RAMARAJU



"Gurubakthamani" SHRI P.R. RAMASUBRAHMANEYA RAJHA Sridharmarakshakar - Ramco Group



Shri P.R. Venketrama Raja, B.Tech., M.B.A., Chairman

**Smt. Nalina Ramalakshmi**, B.Sc., M.S.C.S., Managing Director

Shri N.R.K. Ramkumar Raja, B.Tech., M.E., Managing Director

**Shri S. Sarathy Subburaj,** B.Tech., (Nominee of Govt. of Tamilnadu)

Shri N.K. Shrikantan Raja, B.Com.,

Justice Shri P.P.S. Janarthana Raja, B.L.,

Shri V. Santhanaraman, B.Com. C.A.I.I.B.,

Shri P.J. Ramkumar Rajha, B.Com.,

Shri P.A.S. Alaghar Raja, D.T.T.,

Shri P.A. Ramasubramania Raja, B.Sc.

**Chief Financial Officer** 

Shri N. Vijay Gopal, B.Com., FCA

**Company Secretary** 

Shri P. Muthukumar, M.Com., FCS, LLB (Hons.)

#### **Registered Office**

No. 2, 119/120, P.A.C. Ramasamy Raja Salai, Rajapalayam, Tamil Nadu - 626 117. E-mail : rscm@ramcotex.com Phone : 04563-235904 **Website:** www.ramarajusurgical.com

**Corporate Identification Number** 

L17111TN1939PLC002302

#### **Factories**

#### **Surgical Division**

THE RAMARAJU SURGICAL COTTON

MILLS LIMITED

- 1. Rajapalayam
- 2. Perumalpatti

# **Textile Division**

- 1. Rajapalayam
- 2. Subramaniapuram
- 3. Perumalpatti
- 4. Thirumalagiri Village, AP

#### Bankers

Axis Bank Limited Canara Bank Limited Federal Bank Limited ICICI Bank Limited IDBI Bank Limited Indian Bank RBL Bank Limited Yes Bank Limited Tamilnad Mercantile Bank Limited The Karur Vysya Bank Limited IDFC First Bank Limited

#### **Auditors**

**M/s. N.A. Jayaraman & Co.,** Chartered Accountants, 9, Cedar Wood, 11, 4<sup>th</sup> Main Road, Raja Annamalaipuram, Chennai - 600 028.

#### **Secretarial Auditor**

Shri M.R.L. Narasimha, Practising Company Secretary, 'Lotus', 370-A Alagesan Road, SB Mission Post, Coimbatore - 641 011.

#### **Cost Auditor**

Shri M. Kannan,
IV-B, Akshaya Homes,
9B-20, Tagore Nagar,
Bharathiyar 4<sup>th</sup> Street, S.S. Colony,
Madurai - 625 016.



# **Statutory Reports**

Notice to the Members	 3
Directors' Report	 2

# Separate Financial Statements

Independent Auditors' Report	76
Balance Sheet	92
Statement of Profit and Loss	93
Statement of Changes in Equity	94
Statement of Cash Flow	96
Notes to Separate Financial Statements	99
Disclosure forming part of Separate Financial Statements	136

# **Consolidated Financial Statements**

ndependent Auditors' Report 1	162
Balance Sheet 1	176
Statement of Profit and Loss1	177
Statement of Changes in Equity 1	178
Statement of Cash Flow1	180
Notes to Consolidated Financial Statements1	183
Disclosure forming part of Consolidated Financial Statements	228

#### NOTICE TO THE MEMBERS

Notice is hereby given that the 84<sup>th</sup> Annual General Meeting (AGM) of the Company will be held on 9.30 A.M. on Wednesday, the 28<sup>th</sup> August, 2024. This AGM is being conducted through Video Conferencing / Other Audio Visual Means (VC) the details of which are provided in the Notes to this Notice. The following are the business that would be transacted at this AGM.

#### **ORDINARY BUSINESS**

1. To consider and pass the following Resolution, as an **ORDINARY RESOLUTION**:

**RESOLVED THAT** the Company's Separate and Consolidated Audited Financial Statements for the year ended 31<sup>st</sup> March, 2024 and the Report of the Board of Directors and Auditors thereon be and are hereby considered and adopted.

2. To consider and pass the following Resolution, as an **ORDINARY RESOLUTION**:

**RESOLVED THAT** Shri P.R.Venketrama Raja (DIN: 00331406), who retires by rotation, be and is hereby re-appointed as Director of the Company.

3. To consider and pass the following Resolution, as an **ORDINARY RESOLUTION**:

**RESOLVED THAT** Shri N.K.Shrikantan Raja (DIN: 00350693), who retires by rotation, be and is hereby re-appointed as Director of the Company.

# SPECIAL BUSINESS

4. To consider and pass the following Resolution, as an **ORDINARY RESOLUTION** 

**RESOLVED THAT** pursuant to the provisions of Section 148 and other applicable provisions, if any, of the Companies Act, 2013 and Rule 14 of Companies (Audit and Auditors) Rules, 2014, the remuneration of ₹ 1,90,000/- (Rupees One Lakh Ninety Thousand Only) plus applicable taxes and out-of-pocket expenses payable to Shri M. Kannan, Cost Accountant (Firm Registration No. 102185) appointed as the Cost Auditor of the Company by the Board of Directors, for the financial year 2024-25 for auditing the Cost Records relating to manufacture of textile and pharmaceutical products, be and is hereby ratified and confirmed.

5. To consider and pass the following Resolution, as a **SPECIAL RESOLUTION** 

"**RESOLVED THAT** pursuant to the provisions of Sections 5 and 14 and all other applicable provisions of the Companies Act, 2013, read with Companies (Incorporation) Rules, 2014 (including any statutory modification(s) or re-enactment thereof, for the time being in force), and subject to such other requisite approvals, if any, and as per the recommendation of the Board of Directors of the Company, the consent of the members of the Company be and is hereby accorded the amended Article of Association by aligning with the provisions of the Company. Act, 2013 and shall substitute in its entirety the existing Articles of Association of the Company".



"**RESOLVED FURTHER THAT** any one of the Directors and Company Secretary of the Company be and are hereby authorized to file, sign, verify and execute all such e-forms, paper or documents, as may be required and to do all acts and take all such steps as may be necessary, proper or expedient to give effect to this resolution".

By Order of the Board, For **The Ramaraju Surgical Cotton Mills Limited**,

Rajapalayam 29<sup>th</sup> May, 2024 P.R. Venketrama Raja Chairman DIN: 00331406

#### Notes:

- 1. Statement pursuant to Section 102 of the Companies Act, 2013, setting out the material facts concerning each item of Special Business is annexed hereto.
- 2. The Company has chosen to conduct this AGM through Video Conferencing (VC), The AGM would be conducted in accordance with the
  - i) General Circular No: 09/2023 dated 25<sup>th</sup> September, 2023, issued by Ministry of Corporate Affairs, Government of India
  - ii) Circular No: SEBI/HO/CFD/CFD-PoD-2/P/CIR/2023/167 dated 07<sup>th</sup> October 2023, issued by Securities and Exchange Board of India (SEBI) and
  - iii) such other instructions that may be issued by Statutory Authorities
- 3. The Company would be providing the Central Depository Services (India) Limited's (CDSL) system for the members to cast their vote through remote e-voting and participate in the Annual General Meeting through Video Conference.
- 4. Proxies are not being sent to shareholders, as the meeting is being conducted through Video Conference.
- 5. The Company is also releasing a Public Notice by way of advertisement in English in Business Line (All editions) and in Tamil in Makkal Kural (Madurai edition), containing the following information:
  - Convening of AGM through VC in compliance with applicable provisions of the Act.
  - Date and Time of the AGM.
  - Availability of Notice of the Meeting on the website of the Company, the stock Exchange, viz. Metropolitan Stock Exchange of India Limited, where the Company's shares are listed and at <u>https://www.evotingindia.com</u>.
  - Reference to the link of the company's website, providing access to the full annual report
  - Requesting the members who have not registered their E-Mail addresses with the Company, to get the same registered with the Company.
- 6. The cut-off date will be 21<sup>st</sup> August, 2024, for determining the eligibility to vote by remote e- voting or in the AGM.
- 7. Pursuant to Rule 8 of Investor Education and Protection Fund (Accounting, Audit, Transfer and Refund) Rules, 2016, the Company has uploaded the details of unclaimed / unpaid dividends lying with the Company on the website of the Company (<u>www.ramarajusurgical.com</u>) and also on the website of the Ministry of Corporate Affairs. The dividends remaining unpaid for a period

THE RAMARAJU SURGICAL COTTON

of over 7 years will be transferred to the Investor Education and Protection Fund (IEPF) of the Central Government. Hence, the members who have not claimed their dividend relating to the earlier years may write to the Company for claiming the amount before it is so transferred to the Fund. The details of due dates for transfer of such unclaimed dividend to the said Fund are:

Financial Year Ended	Date of Declaration of Dividend	Last Date for claiming Unpaid Dividend	Due Date for Transfer to IEP Fund
31-03-2017	10-08-2017	09-08-2024	07-09-2024
31-03-2018	10-08-2018	09-08-2025	07-09-2025
31-03-2020	15-09-2020	14-09-2027	12-10-2027
31-03-2021	25-08-2021	24-08-2028	22-09-2028
31-03-2022	12-12-2022	11-12-2029	10-01-2030
31-03-2023	29-09-2023	28-09-2030	26-09-2030

- 8. In accordance with Section 125(5) of the Companies Act, 2013, the Company has transferred the unclaimed / unpaid dividends lying with the Company for a period of over 7 years, to the IEPF established by the Central Government.
- 9. In accordance with Section 124(6) of the Companies Act, 2013, read with the Investor Education and Protection Fund Authority (Accounting, Auditing, Transfer and Refund) Rules, 2016, the shares in respect of which, dividend has not been paid or claimed for 7 consecutive years or more have been transferred by the Company to IEPF. The shareholders / their legal heirs are entitled to claim the said shares and the dividend so transferred from the IEPF by making an online application in Form No: IEPF-5 to the IEPF Authority. The procedure and the form are available at <u>www.ramarajusurgical.com</u> and <u>www.iepf.gov.in</u>.
- 10. Dispatching of physical copies of the financial statements (including Director's report, Auditor's report or other documents required to be attached therewith), has been dispensed with. Such statements are being sent only by email to the members and to all other persons so entitled. The Annual Report will also be made available on the Company's Website <u>www.ramarajusurgical.com</u> and at the websites of the Stock Exchange i.e. Metropolitan Stock Exchange of India Limited, where the Company's shares are listed.
- 11. As per Income Tax Act, 1961, dividend income is taxable in the hands of Shareholders w.e.f. 1<sup>st</sup> April, 2020 and the Company is required to deduct tax at source from dividend payable to Shareholders at the prescribed rates. For the prescribed rates for various categories, the

Shareholders are requested to refer to the Income Tax Act, 1961 and amendments thereof. The Shareholders are requested to update their PAN with the Company (in case of shares held in physical mode) with the depositories (in case of shares held in demat mode).

A Resident individual shareholder with PAN and who is not liable to pay income tax can submit a yearly declaration in Form No. 15G/15H, to avail the benefit of non-deduction of tax at source by email to **rscm@ramcotex.com** on or before 20<sup>th</sup> August, 2024. Shareholders are requested to note that in case their PAN is not registered, the tax will be deducted at a higher rate of 20%.

Non-resident Shareholders can avail beneficial rates under tax treaty between India and their country of residence, subject to providing necessary documents i.e. No Permanent Establishment and Beneficial Ownership Declaration, Tax Residency Certificate, Form 10F, any other document which may be required to avail the tax treaty benefits by sending an email to rscm@ramcotex.com . The aforesaid declarations and documents need to be submitted by the Shareholders on or before 20<sup>th</sup> August, 2024.

- 12. Voting through electronic means;
  - A. In compliance with provisions of Section 108 of the Companies Act, 2013 and Rule 20 of the Companies (Management and Administration) Rules, 2014 and Regulation 44 of SEBI (Listing Obligations and Disclosure Requirements) Regulations, 2015, [LODR] the Company is providing members remote e-Voting facility to exercise their right to vote at the 84th Annual General Meeting and the business may be transacted through such voting, through e-Voting Services provided by CDSL.
  - B. The facility for remote e-voting shall remain open from 9.00 A.M on Sunday, the 25<sup>th</sup> August, 2024 to 5.00 P.M on Tuesday, the 27<sup>th</sup> August, 2024. During this period, the members of the Company, holding shares either in physical form or in dematerialised form, as on the cut-off date, viz. Wednesday, the 21<sup>st</sup> August, 2024, may opt for remote e-voting. Remote e-voting shall not be allowed beyond 5.00 P.M. on Tuesday, the 27<sup>th</sup> August, 2024.
  - C. In terms of SEBI Circular No. SEBI/HO/CFD/CMD/ CIR/P/2020/242 dated 9<sup>th</sup> December, 2020 on e-Voting facility provided by Listed Companies, Individual shareholders holding securities in Demat mode are allowed to vote through their Demat account maintained with Depositories and Depository Participants (DP). Shareholders are advised to update their mobile number and email Id in their Demat accounts in order to access e-Voting facility.
  - D. Pursuant to said SEBI Circular, Login method for e-Voting and joining the AGM through VC for Individual shareholders holding securities in Demat mode are given below:

THE RAMARAJU SURGICAL COTTON MILLS LIMITED

Type of Shareholders	Login Method		
Individual Shareholders holding securities in Demat mode with CDSL	1)	Users who have opted for CDSL Easi / Easiest facility, can login through their existing user id and password. Option will be made available to reach e-Voting page without any further authentication. The URL for users to login to Easi / Easiest are <u>https://web.cdslindia.com/myeasitoken/home/login</u> or visit <u>www.cdslindia.com</u> and click on Login icon and select New System Myeasi.	
	2)	After successful login the Easi / Easiest user will be able to see the e-Voting option for eligible companies where the evoting is in progress as per the information provided by company. On clicking the evoting option, the user will be able to see e-Voting page of the e-Voting service provider for casting your vote during the remote e-Voting period or joining virtual meeting & voting during the meeting. Additionally, there is also links provided to access the system of all e-Voting Service Providers i.e. CDSL/NSDL, so that the user can visit the e-Voting service providers' website directly.	
	3)	If the user is not registered for Easi/Easiest, option to register is available at https://web.cdslindia.com/myeasinew/Registration/EasiRegistration	
	4)	Alternatively, the user can directly access e-Voting page by providing Demat Account Number and PAN No. from a e-Voting link available on <u>www.cdslindia.com</u> home page. The system will authenticate the user by sending OTP on registered Mobile & Email as recorded in the Demat Account. After successful authentication, user will be able to see the e-Voting option where the evoting is in progress and also able to directly access the system of all e-Voting Service Providers.	



Type of Shareholders	Login Method		
Individual Shareholders holding securities in demat mode with NSDL	<ol> <li>If you are already registered for NSDL IDeAS facility, please visit the e-Services website of NSDL. Open web browser by typing the following URL: <u>https://eservices.nsdl.com</u> either on a Personal Computer or on a mobile. Once the home page of e-Services is launched, click on the "Beneficial Owner" icon under "Login" which is available under 'IDeAS' section. A new screen will open. You will have to enter your User ID and Password. After successful authentication, you will be able to see e-Voting services and you will be able to see e-Voting page. Click on company name or e-Voting service provider name and you will be re-directed to e-Voting service provider website for casting your vote during the remote e-Voting period or joining virtual meeting &amp; voting during the meeting.</li> </ol>		
	<ol> <li>If the user is not registered for IDeAS e-Services, option to register is available at <u>https://eservices.nsdl.com</u>. Select "Register Online for IDeAS "Portal or click at <u>https://eservices.nsdl.com/SecureWeb/IdeasDirectReg.jsp</u></li> </ol>		
	3) Visit the e-Voting website of NSDL. Open web browser by typing the following URL: <u>https://www.evoting.nsdl.com</u> either on a Personal Computer or on a mobile. Once the home page of e-Voting system is launched, click on the icon "Login" which is available under 'Shareholder/Member' section. A new screen will open. You will have to enter your User ID (i.e. your sixteen digit demat account number hold with NSDL), Password/OTP and a Verification Code as shown on the screen. After successful authentication, you will be redirected to NSDL Depository site wherein you can see e-Voting page. Click on company name or e-Voting service provider name and you will be redirected to e-Voting service provider website for casting your vote during the remote e-Voting period or joining virtual meeting & voting during the meeting.		

THE RAMARAJU SURGICAL COTTON

Type of Shareholders	Login Method
Individual	You can also login using the login credentials of your demat
Shareholders	account through your Depository Participant registered with
(holding	NSDL/CDSL for e- Voting facility. After Successful login, you
Securities in	will be able to see e-Voting option. Once you click on e-Voting
demat mode)	option, you will be redirected to NSDL/CDSL Depository site
login through	after successful authentication, wherein you can see e-Voting
their	feature. Click on company name or e-Voting service provider
Depository	name and you will be redirected to e-Voting service provider
Participants	website for casting your vote during the remote e-Voting
	period or joining virtual meeting & voting during the meeting.

**Important note:** Members who are unable to retrieve User ID/ Password are advised to use Forget User ID and Forget Password option available at above mentioned website.

E. <u>Helpdesk for Individual Shareholders holding securities in demat mode for any</u> technical issues related to login through Depository i.e. CDSL and NSDL

Login type	Helpdesk details
Individual	Members facing any technical issue in login can contact CDSL
Shareholders holding	helpdesk by sending a request at
securities in Demat	helpdesk.evoting@cdslindia.com or contact at
mode with	Toll free no. 1800 25 55 33.
CDSL	
Individual	Members facing any technical issue in login can contact NSDL
Shareholders holding	helpdesk by sending a request at evoting@nsdl.co.in or call at
securities in Demat	helpline no.: 022 - 4886 7000 and 022 - 2499 7000.
mode with NSDL	

**F.** Access through CDSL e-Voting system in case of Shareholders holding share in Physical mode and non-individual Shareholder in Demat mode.

# Login method for e-Voting and joining the AGM through VC for shareholders holding share in Physical mode and non-Individual Shareholder in Demat mode.

- 1. The shareholders should log on to the e-voting website **www.evotingindia.com**.
- 2. Click on "Shareholders" module.

- 3. Now enter your User ID
  - For CDSL: 16 digits beneficiary ID,
  - For NSDL: 8 Character DP ID followed by 8 Digits Client ID,
  - Shareholders holding shares in Physical Form should enter Folio Number registered with the Company.
- 4. Next enter the Image Verification as displayed and Click on Login.
- 5. If you are holding shares in Demat form and had logged on to **www.evotingindia.com** and voted on an earlier e-voting of any company, then your existing password is to be used.
- 6. If you are a first-time user follow the steps given below:

PAN	Enter your 10-digit alpha-numeric *PAN issued by Income Tax Department (Applicable for both Demat shareholders as well as physical shareholders).
	Shareholders who have not updated their PAN with the Company/ Depository Participant are requested to use the first two letters of their name and the 8 digits of the Folio Number in the PAN field.
	In case the Folio No is less than 8 digits, enter the applicable number of 0's before the Folio No. to make it 8 digits after the first two characters of the name in CAPITAL letters. Eg. If your name is GUHAN.S with folio number 1 then enter GU00000001 in the PAN Field.
Dividend Bank Details <b>OR</b> Date of Birth (DOB)	Enter the Dividend Bank Details or Date of Birth (in dd/mm/yyyy format) as recorded in your demat account or in the company records in order to login. If both the details are not recorded with the depository or company, please enter the member id / folio number in the Dividend Bank details field as mentioned in instruction (F).

For Shareholders holding shares in Physical Form and Shareholders holding shares in Demat Form other than individual holders:

After entering these details appropriately, click on "SUBMIT" tab.

G. Shareholders holding shares in physical form will then directly reach the Company selection screen. However, shareholders holding shares in Demat form will now reach 'Password Creation' menu wherein they are required to mandatorily enter their login password in the

THE RAMARAJU SURGICAL COTTON

new password field. Kindly note that this password is to be also used by the Demat holders for voting for resolutions of any other company on which they are eligible to vote, provided that company opts for e-voting through CDSL platform. It is strongly recommended not to share your password with any other person and take utmost care to keep your password confidential.

- H. For shareholders holding shares in physical form, the details can be used only for e-voting on the resolutions contained in this Notice.
- I. Click on the EVSN for THE RAMARAJU SURGICAL COTTON MILLS LIMITED on which you choose to vote.
- J. On the voting page, you will see "RESOLUTION DESCRIPTION" and against the same the option "YES/NO" for voting. Select the option YES or NO as desired. The option YES implies that you assent to the Resolution and option NO implies that you dissent to the Resolution.
- K. Click on the "RESOLUTIONS FILE LINK" if you wish to view the entire Resolution details.
- L. After selecting the resolution, you have decided to vote on, click on "SUBMIT". A confirmation box will be displayed. If you wish to confirm your vote, click on "OK", else to change your vote, click on "CANCEL" and accordingly modify your vote.
- M. Once you "CONFIRM" your vote on the resolution, you will not be allowed to modify your vote.
- N. You can also take a print of the votes cast by clicking on "Click here to print" option on the Voting page.
- O. If a Demat account holder has forgotten the login password, then Enter the User ID and the image verification code and click on Forgot Password & enter the details as prompted by the system.
- P. There is also an optional provision to upload Board Resolution / Power of Attorney if any uploaded, which will be made available to scrutinizer for verification
- Q. Facility for Non Individual Shareholders and Custodians –Remote Voting
  - i. Non-Individual shareholders (i.e. other than Individuals, HUF, NRI etc.) and Custodians are required to log on to **www.evotingindia.com** and register themselves in the "Corporates" module.
  - ii. A scanned copy of the Registration Form bearing the stamp and sign of the entity should be emailed to **helpdesk.evoting@cdslindia.com**.

- iii. After receiving the login details a Compliance User should be created using the admin login and password. The Compliance User would be able to link the account(s) for which they wish to vote on.
- iv. The list of accounts linked in the login will be mapped automatically and can be delinked in case of any wrong mapping
- v. It is mandatory that scanned copy of the Board Resolution and Power of Attorney (POA) which they have issued in favour of the Custodian, if any, should be uploaded in PDF format in the system for the scrutinizer to verify the same.
- vi. Alternatively Non Individual shareholders are required to send the relevant Board Resolution/ Authority letter etc. together with attested specimen signature of the duly authorized signatory who are authorized to vote, to the Scrutinizer at <u>mrIn54@outlook.com</u> or <u>mrIn54@gmail.com</u> and to the company at the email address viz; <u>rscm@ramcotex.com</u>, if they have voted from individual tab & not uploaded same in the CDSL e-voting system for the scrutinizer to verify the same.
- R. If you have any queries or issues regarding attending the meeting and e-Voting from CDSL e-Voting system, you can write to <u>helpdesk.evoting@cdslindia.com</u> or contact at toll free number 1800 22 55 33.
- 13. Instructions for shareholders attending the AGM through VC & e-voting during meeting are as under:
  - A. The procedure for attending meeting & e-Voting on the day of the AGM is same as the instructions mentioned above for Remote e-voting.
  - B. The Members can join the AGM in the VC mode upto 15 minutes before and after the scheduled time of the commencement of the Meeting by following the procedure mentioned in this Notice. The facility of participation at the AGM through VC will be made available to at least 1,000 members on first come first served basis. This will not include Members holding 2% or more shareholding, Promoters, Institutional Investors, Directors, Key Managerial Personnel, the Chairpersons of the Audit Committee, Nomination and Remuneration Committee and Stakeholders Relationship Committee, Auditors, etc. who are allowed to attend the AGM.
  - C. Members are requested to join the AGM through Laptops / IPads for better experience and will be required to have webcam and use Internet with a good speed to avoid any disturbance during the meeting.
  - D. Members are requested to use Stable Wi-Fi or LAN Connection to mitigate Audio/Video loss due to fluctuation in your network. Please avoid connecting through your Mobile Devices or Tablets or through Laptop via Mobile Hotspot.

THE RAMARAJU SURGICAL COTTON

- E. Members who would like to express their views/ask questions during the meeting may register themselves as a speaker by sending their request at least 5 working days prior to meeting (i.e. on or before 21<sup>st</sup> August, 2024) mentioning your name, demat account number / folio number, email id, mobile number (as registered with the Depository Participant (DP)/ Company) to the mail id: <u>rscm@ramcotex.com</u> Members who have registered themselves as a speaker will only be allowed to express their views/ask questions during the meeting.
- F. Members who do not wish to speak during the AGM but have queries may send your queries at least 3 working days prior to meeting (i.e. on or before 24<sup>th</sup> August, 2024) mentioning your name, Demat account number / folio number, email id, mobile number to the mail id: <u>rscm@ramcotex.com</u>. These queries will be replied by the company suitably by email.
- G. Non-Individual members intending to authorize their representatives to attend the Meeting are requested to send a scanned certified copy of the board resolution authorizing their representative to attend on their behalf at the meeting. The said Resolution / Authorization shall be sent to the Scrutinizer by email through its registered email address with a copy marked to <u>helpdesk.evoting@cdslindia.com</u>.
- H. The attendance of the Members attending the AGM through VC will be counted for the purpose of ascertaining the quorum under Section 103 of the Companies Act, 2013.
- I. The link for VC to attend meeting will be available where the EVSN of Company will be displayed after successful login as per the instructions mentioned above for Remote e-voting.
- J. Shareholders who have voted through Remote e-Voting will be eligible to attend the meeting. However, they will not be eligible to vote at the AGM.
- K. Only those shareholders, who are present in the AGM through VC and have not cast their vote on the Resolutions through remote e-Voting and are otherwise not barred from doing so, shall be eligible to vote through e-Voting system available during the AGM.
- L. In case of joint holder attending the Meeting, only such joint holder who is higher in the order of names will be entitled to vote, in case of joint holder attending the Meeting, only such joint holder who is higher in the order of names will be entitled to vote.
- 14. As an on-going measure to enhance the ease doing of business for investors in securities market, SEBI has issued Circular SEBI/HO/MIRSD/MIRSD-PoD-1/P/CIR/2023/37 dated 16<sup>th</sup> March, 2023 prescribed Common and Simplified Norms for processing investor's service request by RTAs and forms for furnishing PAN, KYC details and Nomination of the Shareholders w.e.f. 01-04-2023, in supersession of Circular No: SEBI / HO / MIRSD / MIRSD \_ RTAMB / P / CIR / 2021 / 655 dated 3<sup>rd</sup> November 2021 and SEBI/HO/MIRSD/MIRSD\_RTAMB/P/CIR/

2021/687 dated 14<sup>th</sup> December, 2021. The Company has sent a communication in this regard on 23-12-2021 and 31-05-2023 to all the Shareholders holding Physical Share certificates advised them to furnish the following details to the Company:

- a. PAN
- b. Nomination.
- c. Contact details
- d. Bank account details
- e. Specimen signature

The Company will freeze the folios, which are not having PAN, Nomination and KYC details on or after 01-10-2023. The shares in the frozen folios shall be –

- a) eligible to lodge grievance or avail service request from the RTA only after furnishing the complete documents / details as aforesaid
- b) eligible for any payment including dividend only through electronic mode w.e.f. 01-04-2024 and upon complying with the requirements of the above.
- c) referred by the RTA / Company to the administering authority under the Benami Transactions (Prohibitions) Act, 1988 and or Prevention of Money Laundering Act, 2002, if they continue to remain frozen as on 31<sup>st</sup> December, 2025.

All Shareholders are advised update the details as prescribed in the above said Circular with M/s. Cameo Corporate Services Limited, our Registrar to an Issue and Share Transfer Agent.

- 15. Process for those shareholders whose E-mail / Mobile No. are not registered with the Company / DP.
  - A. For Physical Shareholders, please submit form ISR-1 duly filled to M/s. Cameo Corporate Services Limited, our Registrar to an Issue and Share Transfer Agent
  - B. For Individual Demat shareholders, please update your email id & mobile no. with your respective DP which is mandatory while E-Voting & joining the AGM through VC through Depository.
- 16. Any person, who acquires shares of the Company and becomes a member of the Company after dispatch of the Notice and holding shares as of the cut-off date i.e. 21st August, 2024 may obtain the Login ID and Password by following the procedures mentioned in Point No: 13 (D) or (F), as the case may be.
- 17. The voting rights of shareholders shall be in proportion to the shares held by them in the paid up equity share capital of the Company as on 21st August, 2024.

- 18. Shri. M.R.L. Narasimha (COP no. 799), Practicing Company Secretary will act as the Scrutinizer to scrutinize the e-voting process in a fair and transparent manner.
- 19. The Scrutinizer shall, immediately after the conclusion of voting at the AGM, unblock the votes cast through e-voting in the presence of at least two witnesses not in the employment of the company and make, not later than two working days of conclusion of the meeting, a consolidated scrutinizer's report of the total votes cast in favour or against, if any, to the Chairman or a person authorised by him in writing who shall countersign the same and the Chairman or a person authorised by him in writing shall declare the result of the voting forthwith.
- 20. The results declared along with the report of the Scrutinizer shall be placed on the website of the Company at and on the website of CDSL immediately after the declaration of results by the Chairman or a person authorized by him. The results shall also be immediately forwarded to the Metropolitan Stock Exchange of India Limited.
- 21. All grievances connected with the facility for voting by electronic means may be addressed to Mr. Rakesh Dalvi, Sr. Manager, Central Depository Services (India) Limited, A Wing, 25<sup>th</sup> Floor, Marathon Futurex, Mafatlal Mill Compounds, N M Joshi Marg, Lower Parel (East), Mumbai - 400 013 or send an email to helpdesk.evoting@cdslindia.com or call toll free No. 1800 22 55 33.

By Order of the Board, For **The Ramaraju Surgical Cotton Mills Limited**,

Rajapalayam 29<sup>th</sup> May, 2024

THE RAMARAJU SURGICAL COTTON

> P.R. Venketrama Raja Chairman DIN: 00331406

# Statement Pursuant to Section 102 of The Companies Act, 2013

#### Item No. 5

In accordance with the provisions of Section 148 of the Companies Act, 2013 (the Act) and the Companies (Audit and Auditors) Rules, 2014 (the Rules), the Company is required to appoint a cost auditor to audit the cost records of Company, relating to manufacture of Textile and Pharmaceutical Products for the financial year 2023-24.

On the recommendation of the Audit Committee at its meeting held on 24<sup>th</sup> May, 2023, the Board of Directors had approved the appointment of Shri M. Kannan, Cost Accountant as the Cost Auditor of the Company to audit the Company's Cost Records relating to manufacture of Textile and Pharmaceutical Products at a remuneration of ₹ 1,90,000/- (Rupees One Lakh Ninety Thousand Only) plus applicable taxes and out-of-pocket expenses for the financial year 2023-24.

Shri M. Kannan is a Cost Accountant and Chartered Accountant, started his practice as Cost Accountant in the year 1990. He has rich experience in Industry, Consulting and Cost Management System, Cost Audits etc. He is a Cost Auditor for many Companies across several Industries engaged in Chemical, Textile, Steel, Base Metal, Salt and Power apart from Engineering Industries. His area of specialization includes providing specific solutions to his clients in Cost Management System and performance review system.

The remuneration of the cost auditor is required to be ratified by the Members in accordance with the provisions of Section 148(3) of the Act and Rule 14 of the Rules.

None of the Directors, Key Managerial Personnel or their relatives are deemed to be interested in this Resolution.

The Board recommends the ordinary resolution as set out in Item no. 5 of this notice for the approval of members.

# Item No. 6

The Articles of Association ("AoA") of the Company is presently in force since 1965. The existing Articles of Association are in line with the erstwhile Companies Act 1956, which are thus no longer in full conformity with the Companies Act, 2013 ('New Act'). The New Act is now largely in force and substantive sections of the Act which deal with the general working of companies stand notified. With the coming into force of the Act several articles of the existing Articles of Association of the Company require alteration / deletions. Given this position, it is considered expedient to wholly replace the existing Articles of Association (primarily based on Table F set out under the Companies Act, 2013), in place of existing Articles of Association of the Company instead of amending the Articles of Association by alteration/incorporation of provisions of the Companies Act, 2013.

Hence the Board of Directors at its meeting held on 29th May, 2024 decided to adopt new set of Articles in place of existing Articles of Association of the Company and seek shareholders' approval for the same. In terms of section 5 and 14 of the Companies Act, 2013, the consent of the members by way of special resolution is required for adoption of new set of Articles of Association of the Company. Approval of the Members was sought in terms of the provisions of inter-alia, Section 14 of the Companies Act, 2013, read with the Companies (Incorporation) Rules, 2014.

A copy of the proposed set of new Articles of Association of the Company would be available for inspection for the members at the Registered Office of the Company during the office hours on any working day, except Saturdays, between 11.00 a.m. to 4.00 p.m.

None of the Directors, Key Managerial Personnel of Company and their relatives are concerned or interested in the said resolution.

The Board recommends the special resolution as set out in Item no. 6 of this notice for the approval of members.

By Order of the Board, For **The Ramaraju Surgical Cotton Mills Limited**,

Rajapalayam 29<sup>th</sup> May, 2024

THE RAMARAJU SURGICAL COTTON

> P.R. Venketrama Raja Chairman DIN: 00331406

# ADDITIONAL INFORMATION ON DIRECTORS SEEKING RE-ELECTION AT THE ANNUAL GENERAL MEETING

# Details of Directors seeking Re-Appointment at the 84<sup>th</sup> Annual General Meeting pursuant to Secretarial Standards on General Meetings

Name of the Director	Shri P.R. Venketrama Raja		
Director Identification Number (DIN)	00331406		
Age	65 years		
Qualification & Experience	Shri P.R. Venketrama Raja has a Bachelor's Degree in Chemical Engineering from University of Madras and Masters in Business Administration from University of Michigan, USA. He has been on the Board of The Ramaraju Surgical Cotton Mills Limited since 1992. He has more than 3 decades of Industrial Experience with specific knowledge in Textiles, Cement and Information Technology sectors.		
Terms and conditions of re-appointment	Director liable to retire by rotation, under Section 152(6) of the Companies Act, 2013		
Date of First Appointment to the Board	04-03-1992		
Shareholding in the Company as on 31-03-2024	8,843 Equity shares of ₹ 10/- each		
Remuneration	He is eligible for sitting fees for attending Board / Committee meetings as applicable to the Directors from time to time		
Relationship with other Directors, Manager and other Key Managerial Personnel of the Company	He is the brother of Smt. Nalina Ramalakshmi, Managing Director of the Company.		
No. of Meetings of the Board attended during the year	Six		
Other Directorships as on 31-03-2024	<ol> <li>The Ramco Cements Limited</li> <li>Ramco Systems Limited</li> <li>Ramco Industries Limited</li> <li>Rajapalayam Mills Limited</li> <li>Sri Vishnu Shankar Mill Limited</li> <li>Sandhya Spinning Mill Limited</li> <li>Sandhya Spinning Mill Limited</li> <li>Rajapalayam Textile Limited</li> <li>Ramamandiram Agricultural Estate Private Limited</li> <li>Ramco Management Private Limited</li> <li>RCDC Securities and Investments Private Limited</li> <li>Ram Sandhya Farms Private Limited</li> <li>Nirmala Shankar Farms &amp; Estates Private Limited</li> <li>Sri Sandhya Farms (India) Private Limited</li> </ol>		



Memberships and Chairmanships	of	Details given below
Committees of other Board		

S. No.	Name of the Company	Name of the Committee	Position Held (Chairman / Member)
1	The Ramco Cements Limited	Audit Committee	Member
		Stakeholders Relationship Committee	Member
		Corporate Social Responsibility Committee	Member
		Nomination and Remuneration Committee	Member
2	Rajapalayam Mills Limited	Stakeholders Relationship Committee	Chairman
		Corporate Social Responsibility Committee	Chairman
		Risk Management Committee	Chairman
		Right Issue Committee	Chairman
3	Ramco industries Limited	Audit Committee	Member
		Stakeholders Relationship Committee	Chairman
		Corporate Social Responsibility Committee	Chairman
		Risk Management Committee	Chairman
4	Ramco Systems Limited	Corporate Social Responsibility Committee	Chairman
		Stakeholders Relationship Committee	Chairman
		Risk Management Committee	Chairman
		Fund Raising Committee	Member
		Allotment Committee	Member
5	Sri Vishnu Shankar Mill Limited	Corporate Social Responsibility Committee	Chairman
6	Sandhya Spinning Mill Limited	Corporate Social Responsibility Committee	Chairman



Name of the Director	Shri N.K. Shrikantan Raja	
Director Identification Number (DIN)	00350693	
Age	76 years	
Qualification & Experience	Shri N.K. Shrikantan Raja, has a Bachelor Degree in Commerce and he has been on the Board of The Ramaraju Surgical Cotton Mills Limited since 2002. He has vast knowledge and experience in Textile Industry and having more than 50 years of experience in doing business activity.	
Terms and conditions of re-appointment	Director liable to retire by rotation, under Section 152(6) of the Companies Act, 2013	
Date of First Appointment to the Board	15-04-2002	
Shareholding in the Company as on 31-03-2024	13,643 Equity shares of ₹ 10/- each (Including HUF)	
Remuneration	He is eligible for sitting fees for attending Board / Committee meetings as applicable to the Directors from time to time	
Relationship with other Directors, Manager and other Key Managerial Personnel of the Company		
No. of Meetings of the Board attended during the year	Six	
Other Directorships as on 31-03-2024	<ol> <li>Ramco Industries Limited</li> <li>Sudharsanam Investments Limited</li> <li>N.R.K. Infra System Private Limited</li> <li>Vinvent Chemilab Private Limited</li> </ol>	
Memberships and Chairmanships of Committees of other Board	Details given below	

S. No.	Name of the Company	Name of the Committee	Position Held (Chairman / Member)
1	Ramco Industries Limited	Nomination and Remuneration Committee	Member
		Stakeholders Relationship Committee	Member



# To the Members

The Board of Directors have pleasure in presenting their 84<sup>th</sup> Annual Report on the business and operations of the Company and the Audited Financial Statements (Separate and Consolidated) for the financial year ended 31<sup>st</sup> March, 2024.

# 1. Financial Results

The Standalone financial results for the year ended 31<sup>st</sup> March, 2024 after charging all expenses and contribution to Ramaraju Memorial Fund of ₹ 500 but before deducting finance cost and depreciation have resulted in EBITDA of ₹ 2,942.71 Lakhs against ₹ 3,967.28 Lakhs for the previous financial year 2022-23. After deducting ₹ 3,731.52 Lakhs towards finance cost and providing ₹ 3,570.67 Lakhs towards Depreciation, the Loss before Tax for the year is ₹ 4,359.48 Lakhs against loss of ₹ 3,608.19 Lakhs of the previous financial year 2022-23. Summary of Separate Financial Results and Consolidated Financial Results of the Company is furnished below

(₹ in Lakhs)

	Separate	Financials	<b>Consolidated Financials</b>	
Particulars	Year Ended 31-03-2024	Year Ended 31-03-2023	Year Ended 31-03-2024	Year Ended 31-03-2023
Profit / (Loss) Before Tax	(4,359.48)	(3,608.19)	(5,026.51)	(3,886.87)
Less: Current Tax	(82.50)	(5.81)	(82.50)	(5.83)
Less: Deferred Tax (including MAT Credit withdrawal of ₹ 414.89 lakh in 2023-24)	(534.40)	(544.62)	(618.97)	(407.89)
Add: Other Comprehensive Income net of tax	(26.96)	(38.46)	(35.64)	(34.93)
Add: Share of Associates		-	651.46	547.99
Total Comprehensive Income for the year	(3,769.54)	(3,096.22)	(3,709.22)	(2,960.09)

# 2. Share Capital and Listing on Stock Exchange

Pursuant to the scheme of amalgamation, on 4<sup>th</sup> July, 2023 company has allotted 51,340 equity shares of ₹ 10/- each to the shareholders of Shri Harini Textiles Limited in the ratio of 34 shares of the Company for every 1000 shares held.

# **RIGHTS ISSUE**

The Company has issued 18,17,227 fully paid-up equity shares of ₹ 10/- each at a price of ₹ 204/- (including ₹ 194/- Share premium) to an aggregated value of ₹ 3707.14 Lakhs on a Rights basis to the existing equity shareholders of the Company in the ration of 5 (FIVE)



rights equity shares for every 11 (ELEVEN) fully paid-up equity shares held by the existing equity shareholders on the record date i.e. Tuesday 5<sup>th</sup> March, 2024. The Issue was opened on 15<sup>th</sup> March, 2024 and Issue closed on 22<sup>nd</sup> March, 2024. The Rights Issue was over-subscribed by 136.38%.

The Company has allotted 18,17,227 fully paid-up equity shares of ₹ 10/- each on 28<sup>th</sup> March, 2024. Further, the Company has obtained listing approval on 2<sup>nd</sup> April, 2024 and Trading approval on 5<sup>th</sup> April, 2024 from Metropolitan Stock Exchange of India Limited, Mumbai (MSEI).

As on 31<sup>st</sup> March, 2024, the Authorised Share Capital of the Company stands at ₹ 1,000 Lakhs (Previous Year: ₹ 1,000 Lakhs) consisting of 1,00,00,000 Equity Shares of ₹ 10/- each. and the Paid-up Share Capital of the Company is ₹ 581.51 Lakhs (Previous Year: ₹ 399.79 Lakhs) consisting of 58,15,127 Equity Shares of ₹ 10/- each. The equity shares of the Company are listed with Metropolitan Stock Exchange of India Limited, Mumbai.

#### 3. Dividend

In view of loss incurred by the Company in the current year, your Directors are unable to recommend any Dividend.

#### 4. Taxation

An amount of ₹ 82.50 Lakhs pertaining to Current Tax for earlier years was reversed and Deferred Tax of ₹ 949.29 Lakhs has been provided for the year 2023-24. Withdrawal of MAT Credit for the year 2023-24 is ₹ 414.89 Lakhs.

# 5. Management Discussion and Analysis, Trade Conditions

#### A) Textiles Division

Cotton production in India for the cotton season 2022-23 (October 22 to September 23) was 319 Lakh bales compared to 307 Lakh bales produced in the previous cotton season, representing a 4% increase. However, due to sluggish market demand for cotton yarn, the cotton price remained range-bound between ₹ 57,000 to ₹ 62,000 per candy.

At the beginning of the cotton season 2023-24, the Cotton Association of India estimated the cotton crop for the new season to be 294 Lakh bales (compared to the previous year's 319 Lakh bales). The production this year is expected to come in lower by 24.8 lakh bales. Cotton production is affected due to area allocated for alternative crops, infestation of pink ball worms in the northern region and inadequate monsoon in many parts. The Cotton Corporation of India (CCI) reported its procurement of 32.8 lakh bales of cotton during the ongoing 2023-24 season. This procurement was initiated this year due to declining prices starting from mid October 2023. Acting as the Government's primary agency for cotton procurement at Minimum Support Prices (MSP), the CCI initiates purchases when market prices dip below MSP levels.



Due to geopolitical challenges and sluggish market demand for cotton yarn, margins for spinning mills took a severe hit. This situation forced many spinning mills across India to operate at lower capacity, with many spinning mills cutting down their production to limit their losses. The persisting Red Sea crisis resulting in significant shipping delays, escalated sea freight and insurance cost have impacted exports. On the domestic yarn sales, the company witnessed significant fall in open end yarn (OE) sales, majorly produced in its AP plant. Substantial lower realizations in OE forced the company to drastically reduced its OE production in the fiscal 2023-24. On the weaving side, we were able to increase our capacity utilization when compared to the previous fiscal year and our margins were better due to improved market demand for our wider width fabric.

Over the last fiscal our cut & sew operations has been very agile and been able to adapt to the demands of the home textile industry by delivering a wide range of samples. We are seeing this effort to beginning show results with increased interest for our products and bringing in orders. With an installed capacity of 10,000 sheet sets per day, which is one the biggest start-up capacity for sheeting, loading the plant to its fullest potential is expected to happen steadily over the upcoming quarters. We are looking at possible addition of top-of-the-bed product capacity with addition of quilting machines expand our product range. Home textiles, especially exports to USA is on a recovery path and reaching steady levels in the recent months. The established players have been able to reap the benefits of this recovery with the secondary players getting engagements. We expect this to flow down to the new players in the near term. India has further strengthened its position for the supply of mid to high range products made with 100% cotton and cotton-blends due to US's deliberate efforts to stay away from products produced with Chinese Xinjiang Cotton.

# B) Surgical Division

Surgical Division EBIDTA margins during the year 23-24 had improved compared to the previous financial year by 3.3%. We are adhering to strict quality standards and have made several improvements in our Surgical manufacturing operations by modernizing the plant and implementing streamlined processes.

# 6. Exports

During FY 23-24, the Company has made export of cotton yarn, greige fabrics and made-ups (including merchant exports) for a value of ₹ 92.13 crores as against ₹ 109.21 crores of the previous year.

#### 7. Power Cost

During the financial year 2023-24, the Company was able to consume power from its own wind farms and Solar to the extent of 36.3 % (PY: 32.8%) of total power requirement. The overall power cost per unit has increased by 6% in the year 23-24 compared to the previous year 22-23 mainly due to increase in the TNEB tariff rates. The Company has invested in Group Captive



Solar for 8.5 MW which will increase the share of renewable energy in the overall power mix and reduction in the power cost in the next fiscal 24-25.

#### 8. Finance Cost

The Finance cost has increased to ₹ 3,731.52 Lakhs during the financial year 2023-24 from ₹ 3,220.33 Lakhs of previous financial year mainly due to increase in long term borrowings and interest rates.

#### 9. Dividend Income

During the financial year 2023-24, the Company has received dividend income of ₹ 69.31 Lakhs (2022-23: ₹ 102.44 Lakhs) and the particulars of dividend received are provided under Note No. 36.

#### 10. Key Financial Ratios

Pursuant to Schedule V(B) of SEBI (LODR) Regulations, 2015, the Key Financial Ratios for the year 2023-24 are given below:

S. No.	Particulars	31-03-2024	31-03-2023	Formula adopted
1	Debtors Turnover Ratio (Days)	52	36	365 Days / (Net Revenue / Average Trade Receivables)
2	Inventory Turnover Ratio (Days)	120	101	365 Days / (Net Revenue / Average Inventories)
3	Interest Coverage Ratio	(0.17)	(0.12)	(Profit Before Tax + Interest)/ (Interest + Interest Capitalized)
4	Current Ratio	1.19	1.02	Current Assets / (Total Current Liabilities - Other Financial Liabilities - Current maturities of Long Term Debt)
5	Debt - Equity Ratio	4.65	4.38	Total Debt / Total Equity
6	Operating Profit Margins	8.34	9.64	EBITDA / Net Revenue
7	Net Profit Margin	(10.41)	(7.36)	Net Profit / Net Revenue
8	Return on Net worth	(41.6)	(28.7)	Total Comprehensive Income / Average Networth
9	Total Debt / EBITDA	14.12	10.02	Total Debt / EBITDA
10	Return on Capital	(0.02)	0.33	(TCI + Interest)/ (Average of Equity + Total Debit

#### Notes:

a) Serial No.1 had a significant change (i.e. 25% or more) in the ratio compared to previous year mainly due to increase in sale for higher credit period customers in the Textile segment.

b) Serial No. 3,7,8,9,10 had significant change (i.e.25% or more) mainly due to decline in sales and profitability in the textiles segment.

EBITDA denotes Profit Before Tax + Interest + Depreciation.



#### 11. Prospects for FY 24-25

After a year of turmoil last fiscal year, the cotton yarn spinning industry is expected to witness a breather this year. Operating Margins of cotton yarn spinners are set to improve by 150-200 basis points in 2024-25. According to CRISIL press release, in fiscal 2024, profitability was affected by lower cotton yarn spreads and inventory losses. Fiscal 2025 however holds better promise. Stable cotton prices due to better availability of cotton during cotton season 2024 and improved cotton spreads will support improvement in margins. Revenue too is expected to move up 4-6% this year, driven by moderate growth in downstream demand amid stable cotton yarn prices. Last year we saw a 5-7% decline last fiscal due to sharp reduction in yarn prices. On the weaving front, the demand for wider width fabrics is expected to increase and margins are expected to improve by 150-200 basis points. The home textile industry is on the road to recovery and India is expected to regain the global share following a correction in domestic cotton prices and restocking by big- box retailers in major markets abroad.

Our made ups division is making a space in for itself in the US home textiles space. We are in discussion for replenishment programs and it will help build a sustainable business. Product development has been a key focus area over the last 2 years, helping us to offer products with great value to the consumers primarily focusing on sustainability and performance aspects. This has been well received and appreciated by the customers. We will work further on enhancing our product offering capabilities in the coming years.

# 12. Wind Mill

The Company has wind mills with installed capacity of 8.30 MW for its captive power consumption.

The wind farm has generated 124.63 Lakhs Kwh as compared to 123.61 Lakhs Kwh of the previous year. The wind availability / velocity during the financial year 2023-24 was marginally lower as compared to the financial year 2022-23. All the Units generated by wind mills were adjusted for captive consumption at our Mills in Tamil Nadu. The income during the year from the Wind Mill Division was ₹ 875.71 Lakhs as against ₹ 813.31 Lakhs of previous year.

# 13. Solar Power

The Company has 1.2 MW of Solar Power Panels for its captive power consumption. The Solar Power Panels has generated 16.23 lakh units during 2023-24 as compared to 16.92 lakh Units in 2022-23.

# 14. Credit Rating

CRISIL, the Company's credit rating agency vide their letter dated 18<sup>th</sup> January, 2024 have revised the credit rating against borrowing programs as follows:

Total Bank loan facilities rated	₹ 531.60 Crores
Long term ratings	CRISIL BBB+/Stable (Reaffirmed)
Short term ratings	CRISIL A2 (Reaffirmed)

#### 15. Subsidiary Company

#### a. Madras Chipboard Limited

The Company's holding in MCBL as on 31<sup>st</sup> March, 2024 is 18,143 shares, constituting 75.01 % of the paid up share capital.

In accordance with Rule 5 of Companies (Accounts) Rules, 2014, a statement containing the salient features of the financial statements of the Company's Subsidiary is enclosed in Form AOC-1 as Annexure - 1.

#### b. Taram Textiles, LLC and Taram Textiles Online, Inc.

The Company incorporated Taram Textiles., LLC on 06<sup>th</sup> April, 2022 which is a wholly owned subsidiary in the State of Delaware, United States of America. The Company holds 100% equity in Taram Textiles, LLC.

Taram Textiles Online, Inc. is a step down subsidiary of Taram Textiles, LLC incorporated on 25<sup>th</sup> April, 2022 in the state of Delaware, United States of America. Taram Textiles, LLC holds 70.02 % equity in Taram Textiles Online, Inc.

In accordance with Rule 5 of Companies (Accounts) Rules, 2014, a statement containing the salient features of the financial statements of the Company's Subsidiary is enclosed in Form AOC-1 as Annexure - 1.

#### 16. Associate Company

The Company has 6 Associate Companies viz., M/s. The Ramco Cements Limited, M/s. Ramco Industries Limited, M/s. Ramco Systems Limited, M/s. Rajapalayam Mills Limited, M/s. Sri Vishnu Shankar Mill Limited, and M/s. Shri Harini Media Limited.

In accordance with Rule 5 of Companies (Accounts) Rules, 2014, a statement containing the salient features of the financial statements of the Company's Associates is enclosed in Form AOC-1 as Annexure – I.



#### 17. Consolidated Financial Statements

As per provisions of Section 129(3) of the Companies Act, 2013 and Regulation 34 of SEBI (LODR), 2015, Companies are required to prepare Consolidated Financial Statements of its Subsidiary and Associates to be laid before the Annual General Meeting of the Company.

Accordingly, the Consolidated Financial Statements incorporating the accounts of its Subsidiaries M/s. Madras Chipboard Limited M/s. Taram Textiles, LLC, Taram Textiles Online, INC (step-down subsidiary) and Associate Companies M/s. The Ramco Cements Limited, M/s. Ramco Industries Limited, M/s. Ramco Systems Limited, M/s. Rajapalayam Mills Limited, M/s. Sri Vishnu Shankar Mill Limited, and M/s. Shri Harini Media Limited along with the Auditors' Report thereon, forms part of this Annual Report. In accordance with Section 129(3) of the Act and Regulation 33 and 34 of SEBI LODR, the consolidated financial statements incorporating the accounts of subsidiary companies and associate company along with the Auditors' Report thereon are set out in this Annual Report and are available at the Company's website, at the following weblink: https://www.ramarajusurgical.com/investor. In accordance with Section 136(1) of the Act, separate audited / reviewed accounts in respect of the subsidiary companies are also made available at the Company's website, at the following weblink: https://www.ramarajusurgical.com/investor. In accordance with Section 136(1) of the Act, separate audited / reviewed accounts in respect of the subsidiary companies are also made available at the Company's website, at the following weblink: https://www.ramarajusurgical.com/investor.

The Consolidated Net Loss after Tax of the Company amounted to ₹ (3774.42) lakhs for the year ended 31<sup>st</sup> March, 2024 as against Net Loss after Tax of ₹ (2925.40) Lakhs in the previous year.

The Consolidated Total Comprehensive Income for the year under review is ₹ (3709.22) Lakhs as compared to Total Comprehensive Income of ₹ (2960.09) Lakhs in the previous year.

# 18. Directors & Key Managerial Personnel

Based on the recommendation of the Nomination & Remuneration Committee and Board of Directors at their Meeting held on 31<sup>st</sup> January, 2023 and the Shareholders via Postal Ballot on 22<sup>nd</sup> May, 2023 have approved the appointment of Smt. Nalina Ramalakshmi (DIN: 01364161) as Managing Director for a further period of 5 years from 01<sup>st</sup> April, 2023 to 31<sup>st</sup> March, 2028.

Based on the recommendation of the Nomination & Remuneration Committee, the Board of Directors at their meeting held on 24<sup>th</sup> May, 2023 have approved the appointment of Shri. P. A. Ramasubramania Raja (DIN: 10157477) as Additional Director in the category of Independent. The Shareholders via Postal Ballot on 17<sup>th</sup> August, 2023 have approved the appointment of Shri.P.A.Ramasubramania Raja as Non-Executive Independent Director for period of 5 years from 24<sup>th</sup> May, 2023.



In accordance with the provision of the Companies Act, 2013 and in terms of the Memorandum and Articles of Association of the Company, the following Directors retire by rotation at the ensuing Annual General Meeting and they are eligible for reappointment.

- a. Shri P.R. Venketrama Raja, (DIN: 00331406)
- b. Shri N.K. Shrikantan Raja, (DIN: 00350693)

During the year, Shri. Muthukumar P, has been appointed as Company Secretary and Compliance Officer of the Company with effect from 12<sup>th</sup> August, 2023.

# Changes after the Financial year ended 31.03.2024 till the date of report:

Based on the recommendation of the Nomination & Remuneration Committee, the Board of Directors at their meeting held on 7<sup>th</sup> May, 2024 has appointed Shri. N. V. Vasudevan (DIN: 10581939), Shri. K. Tiruvengada Krishnan (DIN: 10583209) and Shri. R. Ramanathan (DIN: 10584433) as Additional Director in the category of Independent and the approval sought from the Shareholders of the Company for the said appointment through Postal Ballot on 7<sup>th</sup> May, 2024.

Justice Shri P.P.S. Janarthana Raja, Shri. V. Santhanaraman and Shri. P.J. Ramkumar Rajha, Independent Directors retired from the company on 24<sup>th</sup> May, 2024 after completion of their term of two consecutive five years each in office.

# Independent Directors

The Independent Directors hold office for a fixed term of 5 years and are not liable to retire by rotation. No Independent Director has retired during the year.

Pursuant to Rule 8(5)(iii) of Companies (Accounts) Rules, 2014, it is reported that, other than the above, there have been no changes in the Directors or Key Managerial Personnel during the year.

The Company has received necessary declarations from all the Independent Directors under Section 149(7) of the Companies Act, 2013, that they meet the criteria of independence as provided in Section 149(6) of the Companies Act, 2013.

The Independent Directors have complied with the Code for Independent Directors prescribed in Schedule IV of the Companies Act, 2013.

The Company had formulated a Code of Conduct for the Directors and Senior Management Personnel and the same has been complied with.

The Audit Committee has four members, out of which three are Independent Directors. Pursuant to Section 177(8) of the Companies Act, 2013, it is reported that there has not been an occasion, where the Board had not accepted any recommendation of the Audit Committee.



#### Nomination and Remuneration Policy

The Company has a policy relating to appointment and remuneration of Directors, Key Managerial Personnel and other employees duly approved by the Board of Directors, based upon the recommendation of Nomination and Remuneration Committee in accordance with Section 178(3) of the Companies Act, 2013.

As per Proviso to Section 178(4) of the Companies Act, 2013, the salient features of the Nomination and Remuneration Policy should be disclosed in the Board's Report. Accordingly, the following disclosures are given:

Salient Features of the Nomination and Remuneration Policy:

The objective of the Policy is to ensure that:

- a. the level and composition of remuneration is reasonable and sufficient to attract, retain and motivate directors of the quality required to run the Company successfully;
- b. relationship of remuneration to performance is clear and meets appropriate performance benchmarks;
- c. remuneration to directors, key managerial personnel and senior management shall be appropriate to the working of the Company and its goals; and
- d. to carry out any other function as is mandated by the Board from time to time and / or enforced by any statutory notification, amendment or modification, as may be applicable.

The Nomination and Remuneration Committee and this Policy shall be in compliance with the Companies Act, 2013 and LODR. During the year under review, there has been no change in the policy.

The web address of the Policy is at www.ramarajusurgical.com/reports/Nomination-and- Remuneration-Policy.pdf

#### **19. Board Evaluation**

Pursuant to Section 134(3)(p) of the Companies Act, 2013 and Regulation 25(4) of SEBI (LODR) Regulations, 2015, Independent Directors have evaluated the quality, quantity and timeliness of the flow of information between the Management and the Board, Performance of the Board as a whole and its Members and other required matters.

Pursuant to Schedule II, Part D of SEBI (LODR) Regulations, 2015, the Nomination and Remuneration Committee has laid down evaluation criteria for performance evaluation of Independent Directors, which will be based on attendance, expertise and contribution brought in by the Independent Director at the Board and Committee Meetings, which shall be taken into account at the time of reappointment of Independent Director.



Pursuant to Regulation 17(10) of SEBI (LODR) Regulations, 2015, the Board of Directors have evaluated the performance of Independent Directors and observed the same to be satisfactory and their deliberations beneficial in Board / Committee meetings.

Pursuant to Regulation 4(f)(2)(ii) of SEBI (LODR) Regulations, 2015, the Board of Directors have reviewed and observed that the evaluation framework of the Board of Directors was adequate and effective.

The Board's observations on the evaluations for the previous year were similar to their observations for the year. No specific actions have been warranted based on current year observations. The Company would continue to familiarize its Directors on the industry, technological and statutory developments, which have a bearing on the Company and the industry, so that Directors would be effective in discharging their expected duties.

#### 20. Meetings

The Board of Directors has met six times during the year. The details of Meeting of the Board of Directors and its various Committees held during the financial year including the number of Meetings attended by each Director are given in the Corporate Governance Report.

#### 21. Secretarial Standards

As required under Clause 9 of Secretarial Standard 1, the Board of Directors confirms that the Company has complied with both mandatory as wells as non-mandatory Secretarial Standards.

# 22. Public Deposits

Pursuant to Rule 8(5)(v) & (vi) of Companies (Accounts) Rules, 2014, it is reported that the Company has not accepted any deposit from public during the financial year under review. There was no outstanding of deposits as on  $31^{st}$  March, 2024 (Previous year: Nil). The Company has no deposit, which is not in compliance with the Chapter V of the Companies Act, 2013.

# 23. Orders Passed by Regulators

Pursuant to Rule 8(5)(vii) of Companies (Accounts) Rules, 2014, it is reported that, there are no significant and material orders have been passed by the Regulators or Courts or Tribunals impacting the going concern status and Company's operations in future except the Scheme of Amalgamation approved by the National Company Law Tribunal on 31<sup>st</sup> May, 2023.



#### 24. Internal Financial Controls

In accordance with Section 134(5)(e) of the Companies Act, 2013, the Company has Internal Financial Controls Policy by means of Policies and Procedures commensurate with the size & nature of its operations and pertaining to financial reporting. In accordance with Rule 8(5) (viii) of Companies (Accounts) Rules, 2014, it is hereby confirmed that the Internal Financial Controls are adequate with reference to the financial statements. ERP System developed by M/s. Ramco Systems Limited has been installed for online monitoring of all functions and management information reports are being used to have better internal control system and to take decisions in time.

# 25. Particulars of Loans, Guarantees and Investments

Pursuant to Section 186(4) of the Companies Act, 2013, it is reported that:

- a. the Company has given corporate guarantee to Yes Bank Limited for the loan facilities availed by wholly owned subsidiary M/s. Taram Textiles LLC, USA during the year 2023-24 under Section 186 of the Companies Act, 2013.
- b. the particulars of the investments are provided under Note No.11 & 12 of Notes to Standalone Financial Statements.

# 26. Corporate Social Responsibility

In terms of Section 135 and Schedule VII of the Companies Act, 2013, the Board of Directors have constituted a Corporate Social Responsibility (CSR) Committee and adopted a CSR Policy which is based on the philosophy that "As the Organization grows, the Society and Community around it also grows."

The Company has undertaken various projects in the areas of education, health, promotion and development of traditional arts etc., in accordance with Schedule VII of the Companies Act, 2013.

Your Directors inform you that the Company have an obligation of ₹ 4.54 Lakhs pursuant to Section 135(5) of the Companies Act, 2013. However, the Company have spent ₹ 4.59 Lakhs on CSR during the year 2023-24.

The CSR policy is available at the Company's website at the following link at: http://www.ramarajusurgical.com/reports/corporate-social-responsibility-policy.pdf

The Annual Report on CSR activities as prescribed under Companies (Corporate Social Responsibility Policy) Rules, 2014 is enclosed as Annexure - II.



#### 27. Audits

#### **Statutory Audit**

M/s. N.A. Jayaraman & Co., Chartered Accountants (FRN: 001310S), are the Statutory Auditors of the Company.

The Shareholders of the Company at the meeting held on 12<sup>th</sup> December, 2022 have approved the appointment of M/s. N.A. Jayaraman & Co., Chartered Accountants (FRN: 001310S), as the Statutory Auditors of the Company for a further period of 5 consecutive years from the financial year 2022- 2023 and to hold office from the conclusion of 82<sup>nd</sup> Annual General Meeting till the conclusion of 87<sup>th</sup> Annual General Meeting to be held in the year 2027.

As required under Regulation 33(i)(d) of SEBI (LODR) Regulations, 2015, the Auditors have also confirmed that they hold a valid certificate issued by the Peer Review Board of the Institute of Chartered Accountants of India.

The report of the Statutory Auditors for the year ended 31<sup>st</sup> March, 2024 does not contain any qualification, reservation or adverse remarks. No fraud has been reported by the Company's Auditor.

#### **Secretarial Audit**

Shri M.R.L. Narasimha, Practicing Company Secretary is the Secretarial Auditor of the Company. Pursuant to Section 204(1) of the Companies Act, 2013, the Secretarial Audit Report issued by the Secretarial Auditor for the year ended 31<sup>st</sup> March, 2024 is enclosed as Annexure - III. The Secretarial Audit Report doesn't contain any qualification, reservation or adverse remarks.

As required under Regulation 34(3) read with Schedule V Para C (10) (i) of SEBI (Listing Obligation and Disclosure Requirements), Regulations, 2015, Certificate from the Secretarial Auditor that none of the Company's Director have been debarred or disqualified from being appointed or continuing as directors of the Companies is enclosed as Annexure - IV.

# Cost Audit

As per Rule 3 of Companies (Cost Records and Audit) Rules, 2014, the Company is required to maintain cost records and accordingly such records and accounts are made and maintained.

The Board of Directors had approved the appointment of Shri M. Kannan, Cost Accountant as the Cost Auditor of the Company to audit the Company's Cost Records relating to manufacture of textile and pharmaceutical products for the year 2024-25 at a remuneration of ₹ 1.90 Lakhs plus applicable taxes and out-of-pocket expenses.

The remuneration of the Cost Auditor is required to be ratified by the Shareholders in accordance with the provisions of Section 148(3) of the Companies Act, 2013 and Rule 14 of Companies (Audit and Auditors) Rules, 2014. Accordingly, the matter relating to their remuneration had



# **DIRECTORS' REPORT**

been included in the Notice convening the 84<sup>th</sup> Annual General Meeting scheduled to be held on 28<sup>th</sup> August, 2024, for ratification by the Members.

The Cost Audit Report for the financial year 2022-23 due to be filed with Ministry of Corporate Affairs within 180 days from the closure of the financial year, had been filed on 8<sup>th</sup> September, 2023. The Cost Audit Report for the financial year 2023-24 due to be submitted by the Cost Auditor within 180 days from the closure of the financial year will be filed with the Ministry of Corporate Affairs, within 30 days thereof.

# 28. Conservation of Energy, Technology Absorption and Foreign Exchange Earnings and Outgo

Pursuant to Section 134(3)(m) of the Companies Act, 2013 and Rule 8(3) of Companies (Accounts) Rules, 2014, the information relating to Conservation of Energy, Technology Absorption and Foreign Exchange Earnings and Outgo is enclosed as Annexure - V.

# 29. Annual Return

In accordance with Section 92(3) of the Companies Act, 2013, read with Rule 12(1) of Companies (Management and Administration) Rules, 2014, the copy of the Annual Return for the year ended 31<sup>st</sup> March, 2023 in Form MGT-7, filed with Ministry of Corporate Affairs, is available in the Company's website at the following link:

# http://www.ramarajusurgical.com/reports/Annual%20Return%20as%20on%2031.03.2023.pdf

# 30. Corporate Governance

The Company has complied with the requirements regarding Corporate Governance as stipulated in SEBI (LODR) Regulations, 2015. As required under Schedule V(C) of SEBI (LODR) Regulations, 2015, a Report on Corporate Governance being followed by the Company is enclosed as Annexure - VI.

No complaints had been received pertaining to sexual harassment, during the year under review. The relevant statutory disclosure pertaining to the Sexual Harassment of Women at Workplace (Prevention, Prohibition and Redressal) Act, 2013 are provided at Point No. 11(xii) of Corporate Governance Report.

As required under Schedule V(E) of SEBI (LODR) Regulations, 2015, a Certificate from the Auditors confirming compliance is also enclosed as Annexure - VII to this Report. As required by the Listing Regulations, the CEO and CFO certification is provided in this Annual Report.

# 31. Vigil Mechanism / Whistle Blower Policy

In accordance with Section 177(9) and (10) of the Companies Act, 2013 and Regulation 22 of SEBI (LODR) Regulations, 2015, the Company has established a Vigil Mechanism and has a Whistle Blower Policy. The policy provides the mechanism for the receipt, retention and

# DIRECTORS' REPORT



treatment of complaints and to protect the confidentiality and anonymity of the stakeholder. The complaints can be made in writing to be dropped into Whistle Blower Drops Boxes or through Email to dedicated mail IDs. The Corporate Ombudsman shall have the sole access to these. The Policy provides to the complaint access to the Chairman of the Audit Committee. The web link for the Vigil Mechanism is disclosed in the Corporate Governance Report.

# 32. Particulars of Employees and Related Disclosures

The disclosures in terms of provisions of Section 197(12) of the Companies Act, 2013 read with Rule 5(1), (2) and (3) of Companies (Appointment and Remuneration of Managerial Personnel) Rules, 2014, relating to remuneration are provided in Annexure- VIII.

The statement containing names of the top ten employees in terms of remuneration drawn and the particulars of employees as required under section 197(12) of the Companies Act, 2013, read with Rule 5(2) and 5(3) of the Companies (Appointment and Remuneration of Managerial Personnel) rules, 2014, is provided in a separate Annexure forming part of this report.

However, the annual report is being sent to the members, excluding the aforesaid Annexure. In the terms of Section 136 of the Companies Act, 2013, the said annexure is open for inspection. Any member interested in obtaining a copy of the same may write to the Company Secretary.

# 33. Industrial Relations and Personnel

The Company has 2,111 employees as on 31<sup>st</sup> March, 2024. Industrial relations with employees remained cordial during the year. Human Resources Development activities received considerable focus. The emphasis was on imparting training and development of the skill-set of the employees to enable them to face the challenges in the work environment.

# 34. Related Party Transaction

Prior approval / Omnibus approval are obtained from the Audit Committee for all related party transactions and the transactions are periodically placed before the Audit Committee for its approval. No transaction with the related party is material in nature, in accordance with Company's "Related Party Transaction Policy" and Regulation 23 of SEBI (LODR) Regulations, 2015. In accordance with Indian Accounting Standard - 24 (Related Party Disclosure), the details of transactions with the related parties are set out in Note No. 48 of disclosures forming part of Financial Statements.

As required under Regulation 46(2)(g) of SEBI (LODR) Regulations, 2015, The Company's Related Party Transaction Policy is disclosed in the Company's Website and its web link is <u>http://www.ramarajusurgical.com/reports/Related%20Party%20Transaction%20Policy.pdf</u>

As required under 46(2)(g) of SEBI (LODR) Regulations, 2015, the Company's Material Subsidiary Policy is disclosed in the Company's website and its web link is

http://www.ramarajusurgical.com/reports/Policy%20on%20Material%20Subsidiaries.pdf



#### 35. Risk Management Policy

Pursuant to Section 134(3)(n) of the Companies Act, 2013 and Regulation 17(9) of SEBI (LODR) Regulations, 2015, the Company has developed and implemented a Risk Management Policy. The Policy envisages identification of risk and procedures for assessment and strategies to mitigate / minimization of risk thereof. The Risk Management Policy is available at the Company's website at the following web link

http://www.ramarajusurgical.com/reports/Risk%20Management%20Policy.pdf

#### 36. Investor Education and Protection Fund (IEPF)

Dividend Details	Amount Transferred (₹)	Date of Transfer to IEPF
Dividend 2016-17	99,601	07-09-2024

Shares corresponding to the unclaimed dividend more than 7 years were transferred to IEPF, as detailed below:

No. of Shares	Date of Transfer to IEPF
15,814	06-10-2024

Year wise amount of unpaid / unclaimed dividend lying in the unpaid dividend account which are liable to be transferred to IEPF and due dates for such transfer are tabled below:

Year	Type of Dividend	Date of Declaration of Dividend	Last Date for Claiming Unpaid Dividend	Due Date for transfer to IEP Fund	No. of Shares of ₹ 10/- each	Amount of unclaimed / unpaid dividend as on 31 <sup>st</sup> March, 2024 in ₹
2017-2018	Dividend	10-08-2018	09-08-2025	07-09-2025	1,31,526	65,603
2019-2020	Dividend	15-09-2020	14-09-2027	12-10-2027	1,31,935	65,867.50
2020-2021	Dividend	25-08-2021	24-08-2028	22-09-2028	1,87,112	93,496.00
2021-2022	Dividend	12-12-2022	11-12-2029	10-01-2030	1,49,986	1,38,730.00
2022-2023	Dividend	29-09-2023	28-09-2030	27-10-2030	2,32,529	1,16,264.50

#### 37. Directors' Responsibility Statement

Pursuant to Section 134(5) of the Companies Act, 2013, the Directors confirm that;

- a. they had followed the applicable accounting standards along with proper explanation relating to material departures, if any, in the preparation of the annual accounts for the year ended 31<sup>st</sup> March, 2024;
- b. they had selected such accounting policies and applied them consistently and made judgments and estimates that are reasonable and prudent so as to give a true and fair view of the state of affairs of the Company as on 31<sup>st</sup> March, 2024 and of the profit of the Company for the year ended on that date;
- c. they had taken proper and sufficient care for the maintenance of adequate accounting records in accordance with the provisions of this Act for safeguarding the assets of the Company and for preventing and detecting fraud and other irregularities;
- d. they had prepared the Annual Accounts on a going concern basis;
- e. they had laid down internal financial controls to be followed by the Company and that such internal financial controls are adequate and were operating effectively; and
- f. they had devised proper systems to ensure compliance with the provisions of all applicable laws and that such systems were adequate and operating effectively.

#### 38. Acknowledgement

We thank our customers, vendors, stockiest, investors, bankers, various Departments and agencies of the Central and State Governments for their continued support during the year. We place on record our appreciation of the contribution made by our employees at all levels.

On behalf of the Board, For **The Ramaraju Surgical Cotton Mills Limited**,

Rajapalayam 29<sup>th</sup> May, 2024 P.R. Venketrama Raja Chairman DIN: 00331406



# FORM AOC-1

Pursuant to Section 129(3) of the Companies Act, 2013 read with Rule 5 of Companies (Accounts) Rules, 2014

Statement containing the salient features of the financial statement of Subsidiary / Associate Companies

Particulars	2023-24		
Name of Subsidiary Company	Madras Chipboard Limited	Taram Textiles, LLC	*Taram Textiles Online, Inc.
Date on which the Subsidiary was acquired	03-03-2021	06-04-2022	25-04-2022
Reporting Currency	INR in Lakhs	USD in Million	USD in Million
Exchange Rate	NA	INR 83.374 per USD	INR 83.374 per USD
Share Capital	24.12	1,834.52	11.91
Reserves & Surplus	189.69	(597.87)	(454.38)
Total Assets	3,158.93	4,500.39	942.19
Total Liabilities	2,945.12	3,263.74	1,384.66
Investments	-	8.34	-
Total Income	364.24	4,234.43	7.94
Profit/(Loss) before Taxation	(9.36)	(253.72)	(447.74)
Provision for taxation	(3.23)	-	-
Profit /(Loss) after Taxation	(6.13)	(253.72)	(447.74)
Total Comprehensive Income	(6.13)	(253.72)	(447.74)
Percentage of Shareholding	75.01%	100%	70.02%

# Part A – Subsidiary Company

\* Step down Subsidiary of the Taram Textiles, LLC, USA.

Particulars		2023	3-24	
Name of the Associate Company	The Ramco Cements Limited	Ramco Industries Limited	Ramco Systems Limited	Rajapalayam Mills Limited
Last Audited Balance Sheet date		31-03-	2024	
No. of Shares held as on 31-03-2024	33,13,175	1,35,880	12,739	1,68,999
Amount of Investment in Associate as on 31-03-2024 (₹ in Lakhs)	18.16	0.53	12.15	205.29
Extent of Shareholding % as on 31-03-2024	1.40	0.16	0.04	1.83
Description of how there is significant influence	Note No. 1			
Reason why Associate is not consolidated		Not app	licable	
Net worth attributable to Shareholding (₹ in Lakhs)	7,24,149.00	4,06,090.00	31,503.60	2,30,162.00
Profit / (Loss) for the Year (Consolidated) ₹ in Lakhs)	42,074.00	17,749.00	(23,616.50)	6,083.00
a) Considered in Consolidation (₹ in Lakhs)	550.94	11.44	(1.02)	(10.74)
b) Not considered in Consolidation (₹ in Lakhs)	41,523.06	17,737.56	(23,615.48)	6,072.26

# Part B – Associate Company

Particulars	2023-24	
Name of the Associate Company	Sri Vishnu Shankar Mills Limited	Shri Harini Media Limited
Last Audited Balance Sheet date	Audited Balance Sheet date 31-03-2024	
No. of Shares held as on 31 <sup>st</sup> March 2024	11,200	60,00,500
Amount of Investment in Associate as on 31-03-2024 (₹ in Lakhs)	1.68	60.01
Extent of Shareholding % as on 31-03-2024	0.75	2.65
Description of how there is significant influence	Not	te 1
Reason why Associate is not consolidated	Not ap	olicable



Particulars	202	2023-24	
Name of the Associate Company	Sri Vishnu Shankar Mills Limited	Shri Harini Media Limited	
Net worth attributable to Shareholding (₹ in Lakhs)	19,245.28		
Profit / (Loss) for the Year (Consolidated) (₹ in Lakhs)	(2,075.36)		
a) Considered in Consolidation (₹ in Lakhs) -		Note No.4	
b) Not considered in Consolidation (₹ in Lakhs)	(2,075.36)		

#### Notes:

- 1) Significant influence exists based on combined voting rights.
- 2) Names of associates or joint ventures which are yet to commence operations Nil
- 3) Names of associates or joint ventures which have been liquidated or sold during the year Nil
- 4) Due to negative net worth and net loss of the associate, it was not considered for the purpose of consolidation.

By Order of the Board, For **The Ramaraju Surgical Cotton Mills Limited**,

Rajapalayam 29<sup>th</sup> May, 2024 P.R. Venketrama Raja Chairman DIN: 00331406



# Annual Report on Corporate Social Responsibility Policy (CSR) Activities

#### 1. A brief outline of the Company's CSR policy:

The objective of the CSR Policy is;

- a) to ensure an increased commitment at all levels in the organization, to operate its business in an economically, socially & environmentally sustainable manner, while recognizing the interests of all its stakeholders.
- b) to directly or indirectly take up programmes that benefit the communities in & around its work locations and results, over a period of time, in enhancing the quality of life & economic well being of the local populace.
- c) to generate, through its CSR initiatives, a community goodwill for the Company and help reinforce a positive & socially responsible image of the Company as a corporate entity.

S. No.	Name of the Director	Designation / Nature of Directorship	No of Meetings of CSR held during the year	No of Meetings of CSR attended during the year
1	Shri P.R. Venketrama Raja	Chairman of the Committee	1	1
2	Smt. Nalina Ramalakshmi	Managing Director & Non-Independent Director	1	-
3	Shri. N.K. Shrikantan Raja	Non-Executive & Non- Independent Director	1	1
4	Shri. R. Ramanathan*	Non-Executive & Non- Independent Director	1	1

2. The Composition of the CSR Committee:

\* CSR Committee has been reconstituted on 7<sup>th</sup> May, 2024.

- Provide the web-link where Composition of CSR committee, CSR Policy and CSR projects approved by the board are disclosed on the website of the Company <u>http://www.ramarajusurgical.com/investor.html</u> <u>http://www.ramarajusurgical.com/reports/corporate-social-responsibility-policy.pdf</u>
- 4. Provide the executive summary along with web-link(s) of Impact Assessment of CSR Projects carried out in pursuance of sub-rule (3) of rule 8, if applicable Not Applicable
- 5. a. Average net profit of the Company as per section 135(5): Net Profit of ₹ 226.94 Lakhs:
  - b. Two percent of average net profit of the Company as per sub-section (5) of Section 135: ₹ 4.54 Lakhs.



- c. Surplus arising out of the CSR Projects or programmes or activities of the previous financial years NIL
- d. Amount required to be set-off for the financial year, if any ₹ 0.03 Lakhs
- e. Total CSR obligation for the financial year [(b) + (c) (d)] ₹ 4.51 Lakhs
- 6. a. Amount spent on CSR Projects (both Ongoing Project and other than Ongoing Project) ₹ 4.54 Lakhs
  - b. Amount spent in Administrative Overheads NIL
  - c. Amount spent on Impact Assessment, if applicable Not applicable
  - d. Total amount spent for the Financial Year (a + b + c) ₹ 4.59 Lakhs
  - e. CSR amount spent or unspent for the financial year:

	Amount Unspent (₹ in Lakhs)				
Total amount spent for the Financial Year (₹ in Lakhs)	Total Amount transferred to Unspent CSR Account as per sub-section (6) of Section 135		Amount transferred to any fund specified under Schedule VII as per second proviso to sub-section (5) of Section 135		
	Amount	Date of transfer	Name of the Fund	Amount	Date of transfer
4.59	NIL	NIL	NIL	NIL	NIL

f. Excess amount for set off, if any

S. No.	Particulars	Amount (₹ in Lakhs)
I	Two per cent of average net profit of the Company as per Section 135(5)	4.54
ii	Total amount spent for the Financial year	4.59
iii	Excess amount spent for the Financial year [(ii)-(i)]	0.05
iv	Surplus arising out of the CSR projects or programmes or activities of the previous financial years, if any	NIL
v	Amount available for set-off in succeeding financial years [(iii)-(iv)]	0.05



- Amount transferred to any fund Amount **Balance** amount Amount remaining specified under Schedule VII as per transferred to in unspent CSR Amount spent to be spent in Precedina second proviso to subsection (5) of SI. unspent CSR Account under in the reporting Financial succeedina Section 135. if any No. Account under sun-section (6) of Financial vear financial years year Section 135(6) Section 135 (₹ in Lakhs) Name of the (₹ in Date of (₹ in Lakhs) (₹ in Lakhs) (₹ in Lakhs) Fund Lakhs) transfer) 1 2022-23 NIL NIL 26.75 NA NA NIL NIL 2 2021-22 NIL NIL NIL NIL 17.92 NA NA 3 2020-21 NIL NIL 1.74 NIL NIL NA NA Total 46.41
- 7. Details of Unspent CSR amount for the preceding three financial years:

- 8. Whether any capital assets have been created or acquired through Corporate Social Responsibility amount spent in the Financial Year: No.
- 9. Specify the reason(s), if the Company has failed to spend two per cent of the average net profit as per Section 135(5) Not applicable

The Company has complied with the provision of Section 135(5) of the Companies Act, 2013.

Shri. N.R.K.Ramkumar Raja

Managing Director DIN: 01948373

Rajapalayam 29<sup>th</sup> May, 2024

**Shri P.R. Venketrama Raja** Chairman DIN: 00331406



# FORM MR-3

#### Secretarial Audit Report for the Financial Year ended 31<sup>st</sup> March, 2024

[Pursuant to Section 204(1) of the Companies Act, 2013 and Rule No.9 of the Companies (Appointment and Remuneration of Managerial Personnel) Rules, 2014]

To,

The Members, **The Ramaraju Surgical Cotton Mills Limited**, (CIN: L17111TN1939PLC002302) P.A.C. Ramasamy Raja Salai, Rajapalayam - 626 117.

I have conducted the Secretarial Audit of compliance of applicable statutory provisions and adherence to good corporate practices by THE RAMARAJU SURGICAL COTTON MILLS LIMITED (CIN: L17111TN1939PLC002302) (hereinafter called "the Company") during the financial year from 1<sup>st</sup> April, 2023 to 31<sup>st</sup> March, 2024 ("the year"/ "audit period"/ "period under review"). I have conducted the Secretarial Audit in a manner that provided me a reasonable basis for evaluating the Company's corporate conducts/statutory compliances and expressing my opinion thereon.

I am issuing this report based on my verification of the books, papers, minute books and other records maintained by the Company, forms and returns filed, compliance related action taken by the Company during the year as well as after 31<sup>st</sup> March, 2024 but before the issue of this report and the information provided by the Company, its officers, agents and authorised representatives during my conduct of the Secretarial Audit.

- 1. I hereby report that:
  - 1.1. In my opinion, during the audit period covering the financial year ended on 31<sup>st</sup> March 2024, the Company has complied with the statutory provisions listed hereunder and also has proper Board processes and compliance mechanism in place to the extent, in the manner and subject to the reporting made hereinafter. The Members are requested to read this report along with my letter of even date annexed to this report as Annexure A.
  - 1.2. I have examined the books, papers, minute books and other records maintained by the Company and the forms, returns, reports, disclosures and information filed or disseminated during the year according to the applicable provisions of:
    - (i) The Companies Act, 2013 (the Act) and the rules made thereunder.
    - (ii) Securities Contracts (Regulation) Act, 1956 and the rules made thereunder.
    - (iii) The Depositories Act, 1996 and the regulations and bye-laws framed thereunder.



- (iv) Foreign Exchange Management Act, 1999 and the rules and regulations made there under to the extent of Overseas Direct Investments;
- (v) The following Regulations prescribed under the Securities and Exchange Board of India Act, 1992 ('SEBI Regulations'): -
  - (a) Securities and Exchange Board of India (Substantial Acquisition of Shares and Takeovers) Regulations, 2011;
  - (b) Securities and Exchange Board of India (Prohibition of Insider Trading) Regulations, 2015;
  - (c) Securities and Exchange Board of India (Listing Obligations and Disclosure Requirements) Regulations, 2015;
  - (d) Securities and Exchange Board of India (Issue of Capital and Disclosure Requirements) Regulations, 2009

During the period under review the Company has complied with the provisions of the Act, Rules, Regulations, Guidelines, Standards, etc. mentioned above.

- (vi) The following laws, those are specifically applicable to the Company:
  - (a) Essential Commodities Act 1955, with reference to "Hank Yarn Packing Notification 2003" (No.2/TDRO/8/2003 dated 17th April, 2003); and
  - (b) The Electricity Act, 2003.
- 1.3 I have also examined compliance with the applicable clauses of the following:
  - Secretarial Standards (SS-1) on "Meetings of the Board of Directors" and Secretarial Standards (SS-2) on "General Meetings" issued by The Institute of Company Secretaries of India and
  - (ii) The Listing Agreement entered into by the Company with M/s. Metropolitan Stock Exchange of India Limited.
- 1.4. During the period under review, and also considering the compliance related action taken by the Company after 31st March, 2024 but before the issue of this report, the Company has, to the best of my knowledge and belief and based on the records, information and explanations furnished to me, complied with the applicable provisions/clauses of the Acts, Rules, Regulations, Agreements and Standards mentioned under paragraphs 1.2 and 1.3.
- 1.5. I am informed that, during/ in respect of the year:
  - (i) The Company was not required to comply with the following laws/guidelines/regulations and consequently was not required to maintain any books, papers, minute books or other records or file any forms/ returns under:



- (a) Foreign Exchange Management Act, 1999 and the rules and regulations made there under to the extent of Foreign Direct Investment and External Commercial Borrowings
- (b) Securities and Exchange Board of India (Share Based Employee Benefits) Regulations, 2014;
- (c) Securities and Exchange Board of India (Buyback of Securities) Regulations, 1998;
- (d) Securities and Exchange Board of India (Delisting of Equity Shares) Regulations, 2021;
- (e) Securities and Exchange Board of India (Registrars to an Issue and Share Transfer Agents) Regulations, 1993 regarding the Companies Act, 2013 and dealing with client and
- (f) The Securities and Exchange Board of India (Issue and Listing of Debt Securities) Regulations, 2008.
- (ii) There was no law, other than those specified in paragraph 1.2(v) above, that was specifically applicable to the Company, considering the nature of its business. Hence, the requirement to report on compliance with specific laws did not arise.
- 2. I further report that:
  - 2.1 The Board of Directors of the Company is duly constituted with proper balance of Executive Directors, Non-Executive Directors and Independent Directors. The Board also has a woman director.
  - 2.2 Adequate notice is given to all directors to schedule the Board Meetings. Notice of Board meetings were sent at least seven days in advance. Agenda and detailed notes on agenda were sent at-least seven days before the Board meetings with the exception of the following items, which were either circulated separately or at the meetings:
    - (i) Supplementary agenda notes and annexures in respect of unpublished price sensitive information such as audited accounts/ results, unaudited financial results and connected papers; and
    - (ii) Additional subjects/ information/ presentation and supplementary notes.

Consent of the Board for circulating them separately or at the meeting was duly obtained as required under the Secretarial Standards.



- 2.3 A system exists for directors to seek and obtain further information and clarifications on the agenda items before the meetings and for their meaningful participation at the meetings. Majority decision is carried through. I am informed that there were no dissenting members' views on any of the matters during the year that were required to be captured and recorded as part of the minutes.
- 3. I further report that:

There are adequate systems and processes in the Company commensurate with its size and operations to monitor and ensure compliance with applicable laws, rules, regulations and guidelines.

4. The Board of Directors at their meeting held on 12<sup>th</sup> August 2023 had approved raising of funds not exceeding ₹ 40/- Crores on Rights basis to the existing shareholders of the Company. Rights Issue Committee at its meeting held on 28<sup>th</sup> March, 2024 had allotted 18,17,227 Equity Shares of face value of ₹ 10/- each at an issue price of ₹ 204/- per share (including a premium of ₹ 194/- per share) for the aggregate amount of ₹ 37.07 Crores. Consequent to the above allotment, the paid up capital has increased from ₹ 399.79 Lakhs to ₹ 581.51 Lakhs.

M.R.L. Narasimha Membership No: F2851 Certificate of Practice: 799 PRNO:1420/2021 UDIN:- F002851F000477457

Place: Coimbatore Date: 29<sup>th</sup> May, 2024



# Annexure – A to Secretarial Audit Report of even date

То

The Members, **The Ramaraju Surgical Cotton Mills Limited,** (CIN: L17111TN1939PLC002302) P.A.C. Ramasamy Raja Salai, Rajapalayam - 626 117.

My Secretarial Audit Report (Form MR-3) of even date for the financial year ended 31<sup>st</sup> March, 2024 is to be read along with this letter.

- 1. The Company's management is responsible for maintenance of secretarial records and compliance with the provisions of corporate and other applicable laws, rules, regulations and standards. My responsibility is to express an opinion on the secretarial records produced for my audit.
- 2. I have followed such audit practices and processes as I considered appropriate to obtain reasonable assurance about the correctness of the contents of the secretarial records.
- 3. While forming an opinion on compliance and issuing this report, I have also considered compliance related action taken by the Company after 31<sup>st</sup> March, 2024 but before the issue of this report.
- 4. I have verified the secretarial records furnished to me on a test basis to see whether the correct facts are reflected therein. I also examined the compliance procedures followed by the Company on a test basis. I believe that the processes and practices I followed provide a reasonable basis for my opinion.
- 5. I have not verified the correctness and appropriateness of financial records and books of accounts of the Company.
- 6. I have obtained the Management's representation about compliance of laws, rules and regulations and happening of events, wherever required.
- 7. My Secretarial Audit report is neither an assurance as to the future viability of the Company nor of the efficacy or effectiveness with which the management has conducted the affairs of the Company.

M.R.L. Narasimha Membership No: F2851 Certificate of Practice: 799 PRNO:1420/2021 UDIN:- F002851F000477457

Place: Coimbatore Date: 29<sup>th</sup> May, 2024



#### Certificate from Company Secretary in Practice

[In terms of Regulation 34(3) read with Schedule V Para *C*(10)(*i*) to the Securities and Exchange Board of India (Listing Obligations and Disclosure Requirements) Regulations, 2015]

То

The Members,

# The Ramaraju Surgical Cotton Mills Limited,

(CIN: L17111TN1939PLC002302),

119/120, P.A.C. Ramasamy Raja Salai,

Rajapalayam – 626 117.

I hereby certify that, in my opinion, none of the directors on the Board of The Ramaraju Surgical Cotton Mills Limited ("the Company") as on the 31<sup>st</sup> March, 2024, as listed below, have been debarred or disqualified from being appointed or continuing as directors of companies by the Securities and Exchange Board of India (SEBI) or the Ministry of Corporate Affairs, Government of India (MCA):

SI. No.	Name of Director	Nature of Directorship	Director's Identification Number
1	Poosapadi Ramasubrahmaneya Rajha Venketrama Raja	Chairman	00331406
2	Nalina Ramalakshmi	Managing Director	01364161
3	Namboor R Krishnama Raja Ramkumar Raja	Managing Director	01948373
4	Nambur Krishnama Raja Shrikantan Raja	Non Independent Director	00350693
5	Senthilvel SarathySubburaj	Nominee Director	07601727
6	Posapadi Perumal Subba Raja Janarthana Raja	Independent Director	06702871
7	Vaidyanathan Santhanaraman	Independent Director	00212334
8	Poosapadi Jagadeeswara Raja Ramkumar Rajha	Independent Director	00487193
9	Poosapadi Sankarraja Alagharraja	Independent Director	00487312
10	Ramasubramaniaraja Annamaraja Poosapaadi	Independent Director	10157477



I am issuing this certificate based on the following, which to the best of my knowledge and belief were considered necessary in this regard:

- 1. My verification of the information relating to the directors available in the official website of MCA;
- 2. My verification of the disclosures/declarations/confirmations provided by the said directors to the Company and other relevant information, explanation and representations provided by the Company, its officers and agents.

I wish to state that the management of the Company is responsible to ensure the eligibility of a person for appointment / continuation as a Director on the Board of the Company. My responsibility is to express an opinion on these based on my verification. This certificate is neither an assurance as to the future viability of the Company nor of the efficacy or effectiveness of the corporate governance processes followed by the management of the Company.

> M.R.L. Narasimha Membership No: F2851 Certificate of Practice: 799 PRNO:1420/2021 UDIN: F002851F000477446

Place: Coimbatore Date: 29<sup>th</sup> May, 2024



# Conservation of Energy, Technology Absorption and Foreign Exchange Earnings and Outgo

[Pursuant to Section 134(3)(m) of the Companies Act, 2013 read with Rule 8(3) of Companies (Accounts) Rules 2014]

# A. Conservation of Energy

The Company pays attention at all levels to reduce energy consumption by continuous monitoring maintenances and improvements.

(i)	the steps taken on conservation of energy;	<ul> <li>All the units have taken various measures in conservation of energy. The thrust is to measure the existing system parameters and then implement improvements. Emphasis is also given to optimise the operation of various Equipment which also lead to energy conservation.</li> <li>The Company has done the followings for conservation of energy during the year.</li> <li>Inverter is provided for spinning hall plant pump motor-6 Nos</li> <li>Inverter is provided for preparatory hall plant pump motor-6 Nos</li> <li>Inverter is provided for Waste collection MTF motor-5 Nos.</li> <li>Inverter is provided for Compressor motor-2 Nos.</li> <li>B/R UNIFLOC material transport fan motor inverter provided material requesting time:50hz running. STOP time :30hz run.</li> <li>Frequency reduced from 50 Hz to 40 Hz at Boiler ID Fan in fabric unit.</li> <li>By converting Star/Delta drive to inverter at Elgi Screw compressor at surgical B unit.</li> <li>By converting IE2 18.5 Kw motor to IE5 15 KW motor at RO Plant no:1 in surgical.</li> </ul>	
		<ol> <li>Reducing motor power load from 51.1 Kw to 34.3 Kw at Evaporator plant in surgical unit.</li> </ol>	
		10. In VXL waste collection plant pressure Transducer has been fixed.	
	Impact on conservation of energy	The above steps have resulted in power saving of 2.23 Lakhs units per annum.	
(ii)	the steps taken by the Company for utilising alternate sources of energy		



(iii)	the capital investment on energy	₹ 21.62 Lakhs
	conservation equipments	

#### B. Technology Absorption

(i)	the efforts made towards technology absorption;	The Company is continuously making efforts for adaptation of latest technology in all its units.
(ii)	the benefits derived like product improvement, cost reduction, product development or import substitution;	Cost reduction, quality improvement
(iii)	in case of imported technology (imported during the last three years reckoned from the beginning of the financial year)	
	(a) the details of technology imported;	Nil
	(b) the year of import;	Nil
	<ul><li>(c) whether the technology been fully absorbed;</li></ul>	Not Applicable
	<ul> <li>(d) if not fully absorbed, areas where absorption has not taken place and the reasons thereof; and</li> </ul>	Not Applicable
(iv)	the expenditure incurred on Research and Development	Not Applicable

# C. Foreign Exchange Earnings and Outgo:

The Foreign Exchange earned in terms of actual inflows during the year and	₹ 8,851.94 Crores
The Foreign Exchange outgo during the year in terms of actual outflows.	₹ 4,260.12 Crores

# By Order of the Board, For **The Ramaraju Surgical Cotton Mills Limited**,

Rajapalayam 29<sup>th</sup> May, 2024 P.R. Venketrama Raja Chairman DIN: 00331406



#### **Report On Corporate Governance**

[Pursuant to Para C of Schedule V of SEBI (LODR) REGULATIONS, 2015]

#### 1. Company's Philosophy on Code of Governance

Since inception, The Ramaraju Surgical Cotton Mills Limited is assiduously following it's selfdetermined goals on Corporate Governance. The object of the Company is to protect and enhance the value of all the stake holders of the Company viz., Shareholders, Creditors, Customers and Employees. It strives to achieve these objectives through high standards in dealings and following business ethics in all its activities.

The Company believes in continuous up-gradation of technology to improve the quality of its production and productivity to achieve newer and better products for total customer's satisfaction. The Company leverages the developments in the technology for better compliances and communication.

The Company lays great emphasis on team building and motivation. A contended and well developed employee will give to the Company better work and therefore better profits. The Company has strong faith in innate and infinite potential of human resources. It believes in the creative abilities of the people who work for the Company and believes in investing in their development and growth as foundation for strong and qualitative growth of the Organization.

If there is no customer, there is no business. Customers' continued satisfaction and sensitivity to their needs are the Company's source of strength and security.

The Company also believes that as the Organization grows, the society and the community around it should also grow.

#### 2. Board of Directors

The Board of Directors is headed by the Chairman Shri P.R. Venketrama Raja. The Board consists of eminent persons with considerable professional expertise in various fields such as Administration, Banking, Finance, Law, Engineering, Information Technology etc. The Board had 10 Directors as on 31<sup>st</sup> March, 2024. Except Smt. Nalina Ramalakshmi and Shri N.R.K. Ramkumar Raja, all other Directors are Non-Executive. As required under Regulation 17 of the SEBI (LODR) Regulations, 2015 not less than 50% of the Board consists of Independent Directors. There are no pecuniary relationships or transactions of the Non-Executive Directors vis-à-vis the Company.

In accordance with Clause C(h)(i) and (ii) of Schedule V read with Regulations 34(3) of SEBI (LODR) Regulations, 2015, the Board of Directors had identified the following Core Skills / Expertise / Competencies, required for Board Members in the context of Company's business and sectors, to function effectively.



- \* Textile Technology
- \* Strategy Management
- \* Business Management
- \* Banking and Financial Management
- \* Project Management
- \* Risk Management including Foreign Exchange Management
- Industrial Relationship Management, including Environment, Health and Safety
- \* Legal Knowledge
- \* Tax Planning and Management
- \* General Administration
- \* Information Technology

The skills / expertise / competencies available with the Directors have been furnished under the individual Director's profile.

#### **Directors Profile**

# Shri P.R. Venketrama Raja

Shri P.R. Venketrama Raja aged 65, has a Bachelor's Degree in Chemical Engineering from University of Madras and Masters in Business Administration from University of Michigan, USA. He has been on the Board of The Ramaraju Surgical Cotton Mills Limited since 1992. He has more than 3 decades of Industrial Experience with specific knowledge in Textiles, Cement and Information Technology sectors.

Skill / Expertise / Competency	Expert in Textile Technology, Information Technology,
	Strategy Management and Business Management

Names of the listed entities other than M/s. The Ramaraju Surgical Cotton Mills Limited in which Shri P.R. Venketrama Raja is a Director and his category of Directorship:

Name of the Company	Category of Directorship
The Ramco Cements Limited	Managing Director
Ramco Industries Limited	Non-Executive & Non-Independent
Ramco Systems Limited	Non-Executive & Non-Independent
Rajapalayam Mills Limited	Non-Executive & Non-Independent

# Smt Nalina Ramalakshmi

Smt. Nalina Ramalakshmi aged 61, has a Bachelor's Degree in B.SC., and Master Degree in M.S. Computer Science. She has knowledge and rich experience in Textile Industry and she



has been on the board of The Ramaraju Surgical Cotton Mills Limited since 2005. She was appointed as Managing Director of the Company on 12<sup>th</sup> August, 2005. She is also holding the position of Managing Director in Shri Harini Media Limited.

 Expert in Strategy Management, Business Management and General Administration	
and General Administration	

Other than M/s. The Ramaraju Surgical Cotton Mills Limited, Smt Nalina Ramalakshmi does not hold Directorship in any other listed entity.

# Shri N.R.K. Ramkumar Raja

Shri N.R.K. Ramkumar Raja aged 67, has a Bachelor's Degree in Chemical Engineering from University of Madras and Masters in Industrial Engineering from Texas A&M University, USA. He has vast experience in Textiles and managing the affairs of the Company. He was in the Board of the Company from July, 2003 to May, 2014 and he has been appointed as Managing Director of the Company from 14<sup>th</sup> February, 2016.

Skill / Expertise / Competency	Expert in Strategy Management, Business Management		nent,		
	-	•	General	Administration	and
	Informat	ion Technology			

Other than M/s. The Ramaraju Surgical Cotton Mills Limited, Shri N.R.K. Ramkumar Raja does not hold Directorship in any other listed entity.

# Shri N.K. Shrikantan Raja

Shri N.K. Shrikantan Raja, has a Bachelor Degree in Commerce and he has been on the Board of The Ramaraju Surgical Cotton Mills Limited since 2002. He has vast knowledge and experience in Textile Industry and having more than 50 years of experience in doing business activity.

Skill / Expertise / Competency	Expert in Strategy Management, Business Management
	and General Administration

Names of the listed entities other than M/s. The Ramaraju Surgical Cotton Mills Limited in which Shri N.K. Shrikantan Raja is a Director and his category of Directorship:

Name of the Company	Category of Directorship
Ramco Industries Limited	Non-Executive & Non Independent

# Shri S Sarathy Subburaj

Shri S.Sarathy Subburaj is B.Tech in Textiles. He served the Dept. of Handlooms and Textiles for the past three decades. At present, he is the Joint Director of Textiles. He has been on the Board of The Ramaraju Surgical Cotton Mills Limited since November, 2021.



Skill / Expertise / Competency	Expert in Textile Technology and Strategy Management.

Other than M/s. The Ramaraju Surgical Cotton Mills Limited, Shri S Sarathysubburaj does not hold Directorship in any other listed entity.

# Justice Shri P.P.S. Janarthana Raja

Justice Shri P.P.S. Janarthana Raja, has a graduate in Law from the Madras Law College and has more than 41 years of experience in Taxation matters. He was a Honourable Justice in the High Court of Madras from December, 2005 to January, 2013. He has been on the Board of The Ramaraju Surgical Cotton Mills Limited since 2014.

```
Skill / Expertise / Competency Expert Legal Knowledge, Tax Planning and Management
```

Names of the listed entities other than M/s. The Ramaraju Surgical Cotton Mills Limited in which Justice Shri P.P.S. Janarthana Raja is a Director and his category of Directorship:

Name of the Company	Category of Directorship	
Ramco Systems Limited	Non-Executive & Independent	
Rajapalayam Mills Limited	Non-Executive & Independent	

#### Shri V. Santhanaraman

Shri V. Santhanaraman, holds a degree in Commerce and C.A.I.I.B. He has been on the Board of The Ramaraju Surgical Cotton Mills Limited since 2014. He has more than 41 Years of experience in Banking Sector. He had held the positions of General Manager in Indian Bank from 1998 to 2006 and Executive Director in Bank of Baroda from October, 2006 to August, 2009.

Skill / Expertise / Competency	Banking & Financial Management, Risk Management
	including Foreign Exchange Management

Names of the listed entities other than M/s. The Ramaraju Surgical Cotton Mills Limited in which Justice Shri V. Santhanaraman is a Director and his category of Directorship:

Name of the Company	Category of Directorship		
Ramco Industries Limited	Non-Executive & Independent		
Rajapalayam Mills Limited	Non-Executive & Independent		

#### Shri P.J. Ramkumar Rajha

Shri P.J. Ramkumar Rajha, has a Bachelor's Degree in Commerce. He has knowledge and rich experience in Textile Industry and he has been on the board of The Ramaraju Surgical Cotton Mills Limited since 2014. He is the Managing Director of Senthur Textiles Private Limited.

Skill / Expertise / Competency	Expert in Business Management, Tax Planning an	d
	Management	



Other than M/s. The Ramaraju Surgical Cotton Mills Limited, Shri P.J. Ramkumar Rajha does not hold Directorship in any other listed entity.

# Shri P.A.S. Alaghar Raja

Shri P.A.S. Alaghar Raja, has a Diploma in Textile. He has vast experience in Textiles and managing the affairs of the Company.

Skill / Expertise / Competency Expert in Textile Technology and Strategy Management

Names of the listed entities other than M/s. The Ramaraju Surgical Cotton Mills Limited in which Shri P.A.S. Alaghar Raja is a Director and his category of Directorship.

Name of the Company	Category of Directorship
Rajapalayam Mills Limited	Non-Executive & Independent

#### Shri P. A. Ramasubramania Raja

Shri P.A.Ramasubramania Raja holds a degree in Electronics and communication. He has vast experience in Textiles and managing the affairs of the Company. He has been on the Board of The Ramaraju Surgical Cotton Mills Limited since May, 2023.

```
Skill / Expertise / Competency Expert in General Administration and Textile Technology.
```

Other than M/s. The Ramaraju Surgical Cotton Mills Limited, Shri P.A.Ramasubramania Raja, does not hold Directorship in any other listed entity.

# Details of attendance of each Director at the Board Meetings held during the year are as follows:

SI. No.	Name of the Director, Director Identification Number (DIN) & Directorship	24.05.2023	04.07.2023	12.08.2023	09.11.2023	23.11.2023	12.02.2024	Attendance at last AGM held on 29.09.2023
1.	Shri P.R. Venketrama Raja Chairman DIN: 00331406, Directorship: P & NE	Yes						
2.	Smt. Nalina Ramalakshmi Managing Director DIN: 01364161, Directorship: P & E	Yes	Yes	No	Yes	Yes	Yes	Yes
3.	Shri N.R.K. Ramkumar Raja Managing Director DIN: 01948373, Directorship: P & E	Yes						
4.	Shri N.K. Shrikantan Raja DIN: 00350693, Directorship: NE	Yes						
5.	Justice Shri P.P.S. Janarthana Raja DIN: 06702871, Directorship: NE & ID	Yes						
6.	Shri V. Santhanaraman DIN: 00212334, Directorship: NE & ID	Yes						
7.	Shri P.J. Ramkumar Rajha DIN: 00487193, Directorship: NE & ID	Yes						



SI. No.	Name of the Director, Director Identification Number (DIN) & Directorship	24.05.2023	04.07.2023	12.08.2023	09.11.2023	23.11.2023	12.02.2024	Attendance at last AGM held on 29.09.2023
8.	Shri P.A.S . Alaghar Raja DIN : 00487312 Directorship: NE & ID	Yes						
9.	Shri. P. A. Ramasubramania Raja DIN : 10157477 Directorship: NE & ID	Yes						
10.	Shri S. Sarathysubburaj Joint Director of Textiles, Government of Tamilnadu, DIN: 07601727, Directorship: NE	Yes	Yes	Yes	No	Yes	Yes	Yes

P- Promoter E - Executive NE - Non Executive ID - Independent

#### Other Directorships

The number of other Boards or Board Committees in which the Director is a Member or Chairperson as on 31<sup>st</sup> March, 2024 is given below:

SI.	SI. Name of the Director Other Directorships*	Committee F	Positions **	
No.		Other Directorships	Chairperson	Member
1.	Shri. P.R.Venketrama Raja	8	3	3
2.	Smt. Nalina Ramalakshmi	3	-	-
3.	Shri. N.R.K. Ramkumar Raja	2	-	1
4.	Shri. N.K. Shrikantan Raja	6	3	3
5.	Justice Shri. P.P.S. Janarthana Raja	-	-	-
6.	Shri. V. Santhanaraman	3	1	3
7.	Shri. P.J. Ramkumar Rajha	2	-	1
8.	Shri. P.A.S. Alaghar Raja	6	2	-
9.	Shri. S.Sarathy Subburaj	3	-	2
10.	Shri. P.A. Ramasubramania Raja	-	-	-

\* Public Limited Companies, other than The Ramaraju Surgical Cotton Mills Limited.

\*\* Audit Committee and Stakeholders' Relationship Committee of Public Limited Companies, other than The Ramaraju Surgical Cotton Mills Limited.

During the year, separate meeting of the Independent Directors was held on 31<sup>st</sup> January, 2024 and all the Independent Directors were present at the meeting.

#### Disclosure of relationships between Directors inter-se:

- a) Shri P.R. Venketrama Raja is a brother of Smt. Nalina Ramalakshmi.
- b) Smt. Nalina Ramalakshmi is a Spouse of Shri N.R.K. Ramkumar Raja.
- c) Shri N.R.K. Ramkumar Raja is a Brother of Shri N.K. Shrikantan Raja.



#### Details of familiarization programme for Independent Directors

The details of the familiarization Programme for Independent Directors are available at the Company's website, at the following link at http://www.ramarajusurgical.com/investor.html

The Board of Directors periodically review Compliance Reports pertaining to all Laws applicable to the Company. No non-compliance was reported during the year under review. The Board is also satisfied that plans are in place for orderly succession for appointment of Board of Directors and Senior Management. The Board of Directors is also satisfied itself that plans are in place for orderly succession for Appointment of Board of Directors orderly succession for Appointment.

A Code of Conduct has been laid out for all Members of the Board and Senior Management suitably incorporating the duties of Independent Directors as laid down in the Companies Act, 2013. The Code is available at the Company's website, at the following link at http://www.ramarajusurgical.com/reports/Code-of-Conduct-for-Board-Members-and-Senior-Management-Personnel.pdf

The minimum information to be placed before the Board of Directors at their meeting, as specified in Part A of Schedule II of SEBI (LODR) Regulations, 2015 have been adequately complied with.

#### 3. Audit Committee

The terms of reference of the Audit Committee include:

- i) To review the reports of Internal Audit Department;
- ii) To review the Auditors' Report on the financial statements;
- iii) To review and approve the Related Party Transactions;
- iv) To review the Annual Cost Audit Report of the Cost Auditor;
- v) To review the Annual Secretarial Audit Report of the Secretarial Auditor
- vi) To review the strength and weakness of the internal controls and to provide recommendations relating thereto;
- vii) To generally assist the Board to discharge their functions more effectively.
- viii) To review the financial statements and any investments made by the Company.

In addition, the Audit Committee would discharge the roles and responsibilities as prescribed by SEBI (Listing Obligations and Disclosure Requirements) Regulations, 2015 and Companies Act, 2013.



The composition of the Audit Committee and the details of attendance of its Members are as follows:

SI. No.	Name of the Director	24.05.2023	12.08.2023	09.11.2023	12.02.2024
1.	Justice Shri P.P.S. Janarthana Raja, Chairman of the Committee	Yes	Yes	Yes	Yes
2.	Shri N.K. Shrikantan Raja,	Yes	Yes	Yes	Yes
3.	Shri P.J. Ramkumar Rajha	Yes	Yes	Yes	Yes
4.	Shri V. Santhanaraman	Yes	Yes	Yes	Yes

The Statutory Auditor and Chief Financial Officer and Head of Internal Audit and Internal Auditors are invitees to the Audit Committee Meetings. The Company Secretary is the Secretary to the Committee. The representatives of the Cost Auditor and Secretarial Auditor are invited to attend the meeting of the Audit Committee when their reports are tabled for discussion.

3/4<sup>th</sup> of the members of the Audit Committee are Independent Directors as against the minimum requirements of 2/3rd as stipulated in Regulation 18(1)(b) of LODR.

# 4. Nomination and Remuneration Committee

The Nomination and Remuneration Committee discharges the functions as envisaged for it by the Companies Act, 2013, SEBI (LODR) Regulations, 2015 and functions as mandated by the Board of Directors from time to time. The Nomination and Remuneration Policy is to ensure that the level and composition of remuneration is reasonable, the relationship of remuneration to performance is clear and appropriate to the long term goals of the Company.

The complete details about the terms of reference for Nomination and Remuneration Committee and Nomination and Remuneration Policy are available at Company's website

# http://www.ramarajusurgical.com/reports/Nomination-and-Remuneration-Policy.pdf

The composition of the Nomination and Remuneration Committee and the details of attendance of its Members are as follows:

SI. No.	Name of the Director	24.05.2023	12.08.2023
1.	Shri P.J. Ramkumar Rajha, Chairman of the Committee	Yes	Yes
2.	Shri N.K. Shrikantan Raja	Yes	Yes
3.	Shri P.A.S. Alaghar Raja	Yes	Yes

The Nomination and Remuneration Committee has laid down evaluation criteria for performance evaluation of Independent Directors, which will be based on attendance, independence, expertise and contribution brought in by the Independent Director at the Board and Committee Meetings, which shall be taken into account at the time of re-appointment of Independent Director.



 $2/3^{rd}$  of the members of the Nomination and Remuneration Committee are Independent Directors as stipulated in Regulation 19(1)(c) of LODR.

# 5. Stakeholders Relationship Committee

The composition of Stakeholders Relationship Committee and the details of attendance of its members at the Stakeholders Relationship Committee meetings are as follows:

SI. No.	Name of the Director	24.05.2023
1.	Shri P.R. Venketrama Raja, Chairman of the Committee	Yes
2.	Shri N.K. Shrikantan Raja	Yes
3.	Shri N.R.K. Ramkumar Raja	Yes
4.	Shri P.J. Ramkumar Rajha	Yes

Name of Non-executive Director heading the Committee	Shri P.R. Venketrama Raja
Name and Designation of the Compliance Officer	Shri Muthukumar P*
No. of complaints received during the year	Nil
No. of complaints not solved to the Satisfaction of shareholders	Nil
No. of pending complaints	Nil

\* Appointed w.e.f. 12<sup>th</sup> August, 2023.

#### 6. Remuneration to Directors

The Directors were paid Sitting Fee of ₹ 20,000/- per Meeting for attending the Board and ₹ 15,000/- per Meeting for Committees thereof.

There are no pecuniary relationships or transaction of the Non-Executive Directors vis-à-vis the Company, other than those reported in related party transactions under Note no. 48.

The appointment and remuneration to Managing Directors are governed by the Special Resolution passed by the Shareholders at the Annual General Meeting held on 14<sup>th</sup> August, 2019 and 12<sup>th</sup> December, 2022 and the remuneration is equivalent to 10% of the Net Profits of the Company i.e. 5% per Managing Director and in case of no profits or inadequate profits, as per Section II, Part II of Schedule V of the Companies Act, 2013.



Name of the Director	(₹	No. of Shares	
	Sitting Fees	Remuneration	field as off date
Shri P R Venketrama Raja	1.65	-	8,843
Smt. Nalina Ramalakshmi	1.15	126.21*	27,48,961
Shri N.R.K. Ramkumar Raja	1.95	126.21*	3,31,024
Shri N.K. Shrikantan Raja	3.15	-	5,243
Shri S. Sarathy Subburaj	1.00	-	-
Shri P A Ramasubramania Raja	1.35	-	-
Justice Shri P.P.S. Janarthana Raja	1.95	-	-
Shri V. Santhanaraman	1.95	-	-
Shri P.J. Ramkumar Rajha	3.30	-	8,040
Shri P.A.S Alaghar Raja	2.25	-	2,010

The Details of remuneration paid for the financial year 2023-24 are as follows:

\* The remuneration paid to Managing Director consists of the following: (₹ in Lakhs)

Particulars	Smt Nalina Ramalakshmi	Shri N.R.K. Ramkumar Raja
Gross Salary	120.00	120.00
Contribution to Provident Fund	4.71	4.71
Contribution to Superannuation Trust Fund	1.50	1.50
Total	126.21	126.21

#### 7. General Meetings

#### i. Location and time, where last three AGMs / EGM held:

Year ended	Date of AGM / EGM	Time	Venue
31 <sup>st</sup> March, 2023	29th September, 2023	10.00 AM	Held through VC
31 <sup>st</sup> March, 2022	12 <sup>th</sup> December, 2022	11.30 A.M	Held through VC
31 <sup>st</sup> March, 2021	25 <sup>th</sup> August, 2021	09.30 A.M	Held through VC



ii. Details of Special Resolutions passed in the previous three Annual General Meetings / Extra-ordinary General Meeting

Date of AGM	Subject Matter of the Special Resolution	
29th September, 2023	i) Approval for the proposal of issuance of equity shares on right basis.	
12 <sup>th</sup> December, 2022	<ul> <li>i) Continuation of Non-Executive Directorship of Shri N K Shrikantan Raja who attained 75 years of age on 20<sup>th</sup> July, 2022</li> </ul>	
	<ul> <li>Reappointment of Shri.N.R.K.Ramkumar Raja as Managing Director for a period of five years with effect from 14<sup>th</sup> February, 2022</li> </ul>	
	iii) To approve the material related party transaction limit of ₹ 1,250 Crores per FY with Taram Textiles, LLC for a period of three years from FY 2023-2024 upto and including FY 2025-2026	
	iv) To Enhance the borrowing limits of the Company from ₹ 600 Crores to ₹ 1,000 Crores	

iii. Details of Special Resolution on matters requiring postal ballot were passed during the period under review.

Date of Circular Resolution	Subject Matter of the Special Resolution	
22 <sup>nd</sup> May, 2023	<ul> <li>Re-appointment of Smt.Nalina Ramalakshmi (DIN:01364161) as Managing Director of the Company for a period of 5 years with effect from 01<sup>st</sup> April, 2023.</li> </ul>	
17 <sup>th</sup> August, 2023	<ul> <li>Appointment of Shri P.A.Ramasubramania Raja (DIN:10157477) as Non- Executive Independent Director of the Company for a period of 5 years with effect from 24<sup>th</sup> May, 2023</li> </ul>	

iv. No Special Resolution is proposed to be passed through Postal Ballot as on date.

#### 8. Means of Communication

The Unaudited Quarterly and Half yearly financial results and Audited Annual Results are published in English in Business Line (All editions) and in Tamil in Makkal Kural (Virudhunagar edition). The results were also displayed on the Company's website at **www.ramarajusurgical.com**.

All the financial results are provided to Stock Exchange and the same is also disseminated in Company's website.



# 9. General Shareholder Information

i.	Annual General Meeting	On 28 <sup>th</sup> August, 2024 at 9.30 AM at through Video Conference / Other Audio Visual means.
ii.	Financial Year	1 <sup>st</sup> April, 2023 to 31 <sup>st</sup> March, 2024
iii.	Dividend Payment date	Not Applicable
iv.	Name and address of Stock exchange at which the Company's Shares are listed	The Company's shares are listed in M/s. Metropolitan Stock Exchange of India Limited, Building A, Unit 205A, 2 <sup>nd</sup> Floor, Piramal Agastya Corporate Park, L.B.S Road, Kurla West, Mumbai - 400070. The Company has paid the listing fee to the Stock Exchange for the financial year 2023-24.
V.	Stock Code / Symbol – Metropolitan Stock Exchange of India Limited	RAMARAJU
vi.	Whether the securities are suspended from trading	No
vii.	Registrar and Transfer Agents	M/s. Cameo Corporate Services Limited, Subramanian Building, No. 1 Club House Road, Chennai - 600 002.
viii.	Share Transfer System	For shares held in electronic mode, transfers are effected under the depository system of NSDL and CDSL. For shares held in physical mode, the transfers have been effected in-house till 31-03-2019.
		Vide Press Release No: 49/2018 dated 03-12- 2018 of SEBI, transmission or transposition of securities were effected in physical form till 23- 01-2022
		SEBI vide Gazette Notification no. SEBI/ LADNRO/GN/2022/66 dated January 24, 2022, has mandated that the shares that are issued pursuant to investor service request shall henceforth be issued in demat mode only and hence the share certificates (wherever applicable) will be retained at Company's end.
ix.	Distribution of Shareholding	Enclosed as Annexure - A.
Х.	Dematerialization of Shares	As on 31 <sup>st</sup> March 2024, 95.59% of the shares are in Demat.



xi.	Outstanding GDRs/ ADRs /Warrants or any Convertible instruments, date and likely impact on equity	Nil
xii.	Commodity Price Risk or Foreign Exchange Risk and Hedging Activities	With respect to Buyers' Credit in foreign currencies, forward contracts are booked taking in to account, the cost of hedging and the foreign currency receivables. The currency rate movements are monitored closely for taking covers with respect to un hedged portions, if any.

#### xiii. Plant Locations

#### Surgical:

#### The Ramaraju Surgical Cotton Mills Limited

a. Rajapalayam

2,119, 120, P.A.C. Ramasamy Raja Salai, Rajapalayam – 626 117, Tamil Nadu.

b. Perumalpatti

2/318 to 2/321, Sankaran Kovil Road, Perumalpatti Village, Tirunelveli – 627 753, Tamil Nadu.

#### Spinning Division:

#### **Sudarsanam Spinning Mills**

- a. 118, P.A.C. Ramasamy Raja Salai, Rajapalayam 626 117, Tamil Nadu.
- b. 898, 899, Subramaniapuram, Vanniampatti Road, Pillayarkulam Village, Srivilliputtur Taluk 626 137, Tamil Nadu.
- c. Survey No. 52, 53, Thirumalagiri Village, Jaggaiahpet Mandal, Krishna Dist. 521 178, Andhra Pradesh.

#### Sri Harini Textiles

Survey No. 47, 48, 49, Thirumalagiri Village, Jaggaiahpet Mandal, Krishna Dist. – 521 178, Andhra Pradesh.

#### Weaving Division:

#### Sudarsanam Fabrics

2/318-2/321, Sankaran Kovil Road, Perumalpatti Village, Sankaran Kovil Taluk, Tirunelveli – 627 753, Tamil Nadu.



#### Cut & Sew Division:

#### **Taram Textiles**

53, Annamaraja Nagar, Sankarankoil Road, Rajaplayam – 626 117, Tamil Nadu.

#### Wind Farm Division:

Rajampatti, Dhanakkarkulam, Uthumalai, Kolumakondan, Aralvaimozhi in Tamil Nadu.

# xiv. Name, designation & address of the Compliance Officer:

Muthukumar P\* Company Secretary & Compliance Officer, The Ramaraju Surgical Cotton Mills Limited, 2, 119, 120, P.A.C. Ramasamy Raja Salai, Rajapalayam – 626 117, Tamil Nadu. Phone: 04563-235904 E-Mail: **rscm@ramcotex.com** 

\* Appointed w.e.f 12th August, 2023

# Address of the Registrar and Transfer Agent

Cameo Corporate Services Limited, "Subramanian Building", 1, Club House Road, Anna Salai, Chennai - 600 002. Phone : +91 44 40020741 Fax : +91 44 2846 0129 Email : investor@cameoindia.com

# Stock Exchange

Metropolitan Stock Exchange of India Limited, Building A, Unit 205A, 2<sup>nd</sup> Floor, Piramal Agastya Corporate Park, L.B.S Road, Kurla West, Mumbai - 400 070.

# xv. Credit Rating

CRISIL, the Company's credit rating agency vide their letter dated 18<sup>th</sup> January, 2024 have reaffirmed the credit rating against borrowing programs as follows:

Total Bank loan facilities rated	₹ 531.60 Crores	
Long term ratings	CRISIL BBB+/Stable (Reaffirmed)	
Short term ratings CRISIL A2 (Reaffirmed)		

#### 10. Other Disclosures

- i. There are no materially significant related party transactions made by the Company that may have potential conflict with the interests of the Company at large.
- ii. There are no instances of non-compliance by the Company, and no penalties or strictures were imposed on the company by Stock Exchange or SEBI or any Statutory Authority, on any matter related to capital markets, during the last three years.
- iii. The Company has a Whistle Blower Policy, available at the Company's website and it is affirmed that no personnel has been denied access to the Audit Committee. The policy is available at the following web link: http://www.ramarajusurgical.com/reports/whistle-blower-policy.pdf
- The Company has complied with the Mandatory requirements of Corporate Governance stipulated under SEBI (LODR) Regulations, 2015. The status of adoption of the Non-Mandatory requirements are given below:
  - a. The Company's financial statements are unmodified audit opinion for the year 2023-24.
  - b. The Company has appointed separate persons to the post of Chairperson and Managing Director.
- v. The Material Subsidiary Policy is disclosed in the Company's website and its weblink is http://www.ramarajusurgical.com/reports/Policy%20on%20Material%20Subsidiaries.pdf
- vi. The Related Party Transaction Policy is disclosed in the Company's website and its web link is http://www.ramarajusurgical.com/reports/Related%20Party%20Transaction%20Policy.pdf
- vii. The Company has not undertaken any transaction in commodity price risks and commodity hedging.
- viii. The Company has not raised any funds through Preferential Allotment or Qualified Institutional Placement.
- ix. Shri. M.R.L. Narasimha, Practising Company Secretary, have certified that none of the Directors of the Company have been debarred or disqualified from being appointed or continuing of Directors of Companies by the Board / Ministry of Corporate Affairs or any such statutory authority.
- x. There has not been an occasion, where the Board had not accepted any recommendation of any Committee of the Board.
- xi. The total fees all the services paid by the Company on a consolidated basis to the Statutory Auditor are ₹ 8.70 lakhs.



No other entity in the network firm or network entity of which the Statutory Auditor is a part has been hired for any services by our subsidiary. The Subsidiary Companies have separate Statutory Auditors not connected with the Company's Statutory Auditor.

xii. Disclosure in relation to Sexual Harassment of Women at Workplace (Prevention, Prohibition and Redressal) Act, 2013.

Pursuant to Rule 8(5)(x) of Companies (Accounts) Rules, 2014, the Company has complied with the provisions relating to the constitution of Internal Complaints Committee under Sexual Harassment of Women at Workplace (Prevention, Prohibition and Redressal) Act, 2013

- a) Number of Complaints filed during the financial year Nil
- b) Number of Complaints disposed of during the financial year Nil
- c) Number of Complaints pending as on end of the financial year Nil
- **11.** The Company has complied with the requirements of Corporate Governance Report of subparas (2) to (10) of Schedule V of SEBI (LODR) Regulations, 2015.
- **12.** The extent to which the discretionary requirements specified in Part E of Schedule II have been adopted, is given against Clause 11(iv) above.
- **13.** The Company has complied with the corporate governance requirements specified in regulation 17 to 27 of LODR.

As required under Regulation 46(2)(b) to (i) and (t) of SEBI (LODR) Regulations, 2015, the following information have been duly disseminated in the Company's website.

- Terms and conditions of appointment of Independent Directors
- Composition of various committees of Board of Directors
- Code of Conduct of Board of Directors and Senior Management Personnel
- Details of establishment of Vigil Mechanism / Whistle Blower Policy
- Criteria of making payments to Non-Executive Directors
- Policy on dealing with Related Party Transactions
- Details of familiarization Programme imparted to Independent Directors
- Secretarial Compliance Report
- 14. The Company has no material subsidiary as on 31st March, 2024
- **15.** The Minutes of the Meeting of the Board of Directors of the unlisted subsidiaries are being placed before the Board of Directors of the Company.
- **16.** The Management of the unlisted subsidiary periodically bring to the notice of the Board, a statement on significant transactions and arrangements entered into by them.

# **ANNEXURE VI TO DIRECTORS' REPORT**



- **17.** Senior Management Personnel discloses to the Board of Directors all material, financial and commercial transactions where they have personal interest that may have a potential conflict with the Company's interest, if any.
- **18.** The Company submits quarterly compliance report on Corporate Governance to the Stock Exchange, in the prescribed format within 21 days from the close of the quarter or within such time limit as extended by Securities and Exchange Board of India.
- **19.** The various disclosures made in the Directors' Report, may be considered as disclosures made under this report.
- **20.** The Company also have the following Committees of the Board of Directors:

The Composition of the Corporate Social Responsibility Committee and the details of the attendance of its members are as follows:

SI. No.	Name of the Director	24.05.2023	12.08.2023
1.	Shri P.R. Venketrama Raja, Chairman	Yes	Yes
2.	Smt. Nalina Ramalakshmi, Member	Yes	No
3.	Shri N.K. Shrikantan Raja, Member	Yes	Yes
4.	Shri P. J. Ramkumar Rajha, Member*	Yes	Yes

\*The CSR Committee was reconstituted on 7<sup>th</sup> May, 2024. As per the reconstitution Shri P.J. Ramkumar Rajha, Member exit from the Committee and Shri R. Ramanathan was inducted as Member of the CSR Committee.

- **21.** Declaration signed by the Managing Director of the Company as per Schedule V (D) of SEBI (LODR) Regulations, 2015 on compliance with the Code of Conduct is Annexed.
- **22.** Compliance Certificate as per Regulations 17(8) read with Part B of Schedule II of SEBI (LODR) Regulations, 2015 provided by Managing Director and Chief Financial Officer is Annexed.

By Order of the Board, For **The Ramaraju Surgical Cotton Mills Limited**,

> P.R. Venketrama Raja Chairman DIN: 00331406

Rajapalayam 29<sup>th</sup> May, 2024



## ANNEXURE VI TO DIRECTORS' REPORT

## DECLARATION

As provided under Schedule V (D) of the SEBI (LODR) Regulations, 2015 the Members of the Board of Directors and Senior Management Personnel have affirmed compliance with the Company's Code of Conduct for the year ended 31<sup>st</sup> March, 2024.

By Order of the Board, For **The Ramaraju Surgical Cotton Mills Limited**,

Rajapalayam 29<sup>th</sup> May, 2024 Shri. N.R.K.Ramkumar Raja Managing Director DIN: 01948373

То

The Board of Directors, **The Ramaraju Surgical Cotton Mills Limited,** Rajapalayam – 626 117.

## Certificate Under Regulation 17(8) Of SEBI (LODR) Regulations, 2015

We, Shri.N.R.K.Ramkumar Raja, Managing Director and Shri. Narayan Vijay Gopal, Chief Financial Officer of The Ramaraju Surgical Cotton Mills Limited, Rajapalayam hereby confirm that;

- A. We have reviewed the financial statements and cash flow statement for the year 2023-24 and that to the best of our knowledge and belief:
  - 1. these statements do not contain any materially untrue statement or omit any material fact or contain statements that might be misleading;
  - 2. these statements together present a true and fair view of the company's affairs and are in compliance with existing accounting standards, applicable laws and regulations.
- B. There are, to the best of our knowledge and belief, no transactions entered into by the company during the year which are fraudulent, illegal or violative of the company's code of conduct.
- C. We accept responsibility for establishing and maintaining internal controls for financial reporting that we have and evaluated the effectiveness of internal control systems of the company pertaining to financial reporting and we have disclosed to the auditors and the Audit Committee, deficiencies in the design or operation of such internal controls, if any, of which we are aware and the steps we have taken or propose to take to rectify these deficiencies.
- D. We have indicated to the auditors and the Audit committee that -
  - 1. there are no significant changes in internal control over financial reporting during the year;
  - 2. there are no significant changes in accounting policies during the year
  - 3. there are no instances of significant fraud of which we have become aware.

Shri N. Vijay Gopal

**Chief Financial Officer** 

Shri. N.R.K.Ramkumar Raja Managing Director DIN: 01948373

Rajapalayam 29<sup>th</sup> May, 2024

## **ANNEXURE VI TO DIRECTORS' REPORT**

· · · · · · · · · · · · · · · · · · ·						
Description	Total Shareholders	Total Shares	%			
A. Promoters Holding						
1. Promoter and Promoter Group	10	31,77,863	54.65			
Sub-total (A)	10	31,77,863	54.65			
B. Non - Promoters Holding						
1. Banks, FI'S INS. Cos, Govt.Institutions	3	86,760	1.49			
2. NRIs / OCBs & Non-Domestic Companies	9	27,560	0.47			
3. Corporate Bodies	24	72,038	1.24			
4. IEPF	1	50,082	0.86			
5. Directors & Their relatives	3	36,851	0.63			
6. Trusts	1	4,000	0.07			
7. Residents	1,390	23,59,973	40.58			
Sub-total (B)	1,431	26,37,264	45.35			
Total (A) + (B)	*1,441	58,15,127	100.00			

# ANNEXURE – A Pattern of Shareholding as on 31<sup>st</sup> March, 2024

\* After merging of first holder's PAN.

# Distribution of Shareholding as on 31<sup>st</sup> March, 2024

No. of Shares Held	Total Shareholders	%	Total Shares	%
Upto - 500	928	61.83	1,56,592	2.69
5001-1000	219	14.59	1,65,687	2.85
1001-2000	141	9.39	2,13,594	3.67
2001-3000	67	4.46	1,73,032	2.98
3001-4000	32	2.13	1,13,075	1.94
4001-5000	16	1.07	74,041	1.27
5001-10000	44	2.93	3,00,370	5.17
10001 & above	54	3.60	46,18,736	79.43
Total	1,501	100.00	58,15,127	100.00

# Category of Shareholding as on 31<sup>st</sup> March, 2024

Category	Total Shareholders	%	Total Shares	%
Dematerialized Form:				
NSDL	741	49.37	46,41,507	79.82
CDSL	414	27.58	9,17,018	15.77
Physical Form	346	23.05	2,56,602	4.41
Total	1,501	100.00	58,15,127	100.00



## Certificate Regarding Compliance of Conditions of Corporate Governance

[Pursuant to paragraph E of Schedule V of Securities and Exchange Board of India (Listing Obligations and Disclosure Requirements) Regulations, 2015]

То

The Members of

The Ramaraju Surgical Cotton Mills Limited,

[CIN: L17111TN1939PLC002302]

P.A.C. Ramasamy Raja Salai,

Rajapalayam - 626 117.

We have examined the compliance of the conditions of Corporate Governance by The Ramaraju Surgical Cotton Mills Limited ("the Company") during the financial year ended 31<sup>st</sup> March, 2024, as stipulated under Regulation numbers 17 to 27, 46(2)(b) to (i), Schedule II and Schedule V (paragraphs C, D and E) of the Securities and Exchange Board of India (Listing Obligations and Disclosure Requirements) Regulations, 2015.

The Company is required to comply with the said conditions of Corporate Governance on account of Listing Agreement entered into by the Company with Metropolitan Stock Exchange of India Limited.

The Company's management is responsible for compliance with the conditions of Corporate Governance. We have broadly reviewed the procedures adopted by the Company for ensuring compliance with the conditions of Corporate Governance and implementation thereof. Our review was neither an audit nor an expression of opinion on the financial statement of the Company.

We hereby certify that, in our opinion and to the best of our information and based on the records furnished for our verification and the explanations given to us by the Company, its officers and agents, the Company has, during the year ended 31<sup>st</sup> March, 2024, complied with the applicable conditions of Corporate Governance.

We further to state that our opinion regarding such compliance is neither an assurance as to the future viability of the Company nor of the efficiency or effectiveness with which the management has conducted the affairs of the Company during the said financial year.

For **N.A. Jayaraman & Co.,** Chartered Accountants, Firm Registration No. 001310S

R. PALANIAPPAN,

Partner Membership No. 205112 UDIN: 24205112BKEZKK2991

Rajapalayam 29<sup>th</sup> May, 2024



Disclosures relating to remuneration under Section 197 (12) of the Companies Act, 2013 read with Rule 5(1), (2) and (3) of Companies (Appointment and Remuneration of Managerial Personnel) Rules, 2014.

i. & ii. The ratio of the remuneration of each director to the median remuneration of the employees of the Company and the percentage increase in remuneration of each Director, Managing Director, Chief Financial Officer and Company Secretary in the Financial Year 2023-24.

Name of the Director / KMP and Designation	Remuneration of Director / KMP for the financial year 2023-24 (₹ in Lakhs)	% increase / (decrease) in remuneration in the financial year 2023-24	Ratio of remuneration of each Director / to median remuneration of employees
Shri P.R. Venketrama Raja Chairman	1.65	26.92	1
Smt. Nalina Ramalakshmi Managing Director	127.36	(0.04)	92
Shri N.R.K. Ramkumar Raja Managing Director	128.16	0.47	93
Shri N.K. Shrikantan Raja Non-Executive Director	3.15	16.67	2
Justice Shri P.P.S. Janarthana Raja Independent Director	1.95	2.63	1
Shri V. Santhanaraman Independent Director	1.95	(13.33)	1
Shri P.J. Ramkumar Rajha Independent Director	3.30	22.22	2
Shri P.A.S.Alaghar Raja Independent Director	2.25	66.67	2
Shri S.Sarathy Subburaj Independent Director	1.00	25.00	1
Shri. P. A. Ramasubramania Raja* Independent Director	1.35	-	1
Shri N. Vijay Gopal Chief Financial Officer	85.01	(3.03)	60
Shri. P. Muthukumar** Company Secretary	9.95	-	7

\* Appointed on 24<sup>th</sup> May, 2023.

\*\* Appointed on 12<sup>th</sup> August, 2023



# ANNEXURE VIII TO DIRECTORS' REPORT

- iii. The median remuneration of the employees during the financial year was ₹ 1,38,704 and the percentage increase in the median remuneration was 4.61 %.
- iv. There were 2,111 Permanent employees on the rolls of the Company, as on 31<sup>st</sup> March, 2024.
- v. Average percentage of increase in the salaries of the employees other than the managerial personnel in the financial year i.e. 2023-24 was NIL % whereas the increase in the managerial remuneration for the same financial year was NIL %.
- vi. It is hereby affirmed that the remuneration paid is as per the remuneration policy for Directors, Key Managerial Personnel and other employees.

By Order of the Board, For **The Ramaraju Surgical Cotton Mills Limited,** 

Rajapalayam 29<sup>th</sup> May, 2024 P.R. Venketrama Raja Chairman DIN: 00331406



# Separate Financial Statements 2023 - 2024



# INDEPENDENT AUDITOR'S REPORT

To the Members of M/s. The Ramaraju Surgical Cotton Mills Limited

# Report on the Audit of the Separate Financial Statements

# Opinion

We have audited the Separate financial statements of The Ramaraju Surgical Cotton Mills Limited ("the Company"), which comprise the Separate balance sheet as at 31<sup>st</sup> March 2024, and the Separate Statement of Profit and Loss, the Separate Statement of changes in Equity and the Separate Statement of cash flows for the year ended on that date, and notes to the separate financial statements, including a summary of material accounting policies and other explanatory information (hereinafter referred to as "the Separate Financial Statements").

In our opinion and to the best of our information and according to the explanations given to us, the aforesaid separate financial statements give the information required by the Companies Act 2013 ('the Act") in the manner so required and give a true and fair view in conformity with the accounting principles generally accepted in India, of the state of affairs of the Company as at March 31, 2024, and the loss and total comprehensive loss, changes in equity and its cash flows for the year ended on that date.

# **Basis for Opinion**

We conducted our audit in accordance with the Standards on Auditing (SAs) specified under section 143(10) of the Companies Act, 2013. Our responsibilities under those Standards are further described in the Auditor's Responsibilities for the Audit of the Separate Financial Statements section of our report. We are independent of the Company in accordance with the Code of Ethics issued by the Institute of Chartered Accountants of India together with the ethical requirements that are relevant to our audit of the separate financial statements under the provisions of the Companies Act, 2013 and the Rules there under, and we have fulfilled our other ethical responsibilities in accordance with these requirements and the Code of Ethics. We believe that the audit evidence we have obtained is sufficient and appropriate to provide a basis for our opinion.

# **Key Audit Matters**

Key audit matters are those matters that, in our professional judgment, were of most significance in our audit of the separate financial statements of the current period. These matters were addressed in the context of our audit of the separate financial statements as a whole, and in forming our opinion thereon, and we do not provide a separate opinion on these matters. We have determined the matters described below to be the key audit matters to be communicated in our report.



S. No.	Key Audit Matter	Auditor's Response
1	Recognition and measurement of deferred taxes The recognition and measurement of deferred tax items requires determination of differences between the recognition and the measurement of assets, liabilities, income and expenses in accordance with the Income Tax Act and other applicable tax laws including application of ICDS and financial reporting in accordance with Ind AS. Assessment of Deferred Tax Assets is done by the management at the close of each financial year taking into account forecasts of future taxable results. We have considered the assessment of deferred tax liabilities and assets as a key matter due to the importance of management's estimation and judgment and the materiality of amounts. (Refer to Note No. 5(C), (IV), (V), (VI), 5(S), (IV) to the Separate Financial Statements)	Principal Audit Procedures The key matter was addressed by performing audit procedures which involved assessment of underlying process and evaluation of internal financial controls with respect to measurement of deferred tax and re- performance of calculations and assessment of the items leading to recognition of deferred tax in light of prevailing tax laws and applicable financial reporting standards. Furthermore we assessed the adequacy and appropriateness of the disclosures in the separate financial statements.
2	Evaluation of uncertain Tax Position/ Other contingent liabilities The Company has material uncertain tax position in respect of possible or actual taxation disputes, litigations and claims. The provisions are estimated using a significant degree of management judgment in interpreting the various relevant rules, regulations and practices and in considering precedents in various legal forums. (Refer to Note No. 5(K), (IV), 5(S), (VII) to the Separate Financial Statements)	Principal Audit Procedures The Audit addressed this Key Audit Matter by assessing the adequacy of tax Provisions by reviewing the management's underlying assumptions in estimating the tax provisions and the possible outcome of the disputes. We reviewed the significant litigations and claims and discussed with the Company's legal counsel, external advisors about their views regarding the likely outcome and magnitude of and exposure to relevant litigation and claims. We also reviewed to relevant judgments and the opinions given by the company's advisers, which were relied on by the management for such claims. Furthermore we assessed the adequacy and appropriateness of the disclosures in the separate financial statements.



S. No.	Key Audit Matter	Auditor's Response
3	Existence and impairment of Trade Receivables Trade Receivables are significant to the Company's financial statements. The Collectability of trade receivables is a key element of the company's working capital management, which is managed on an ongoing basis by its management. Due to the nature of the Business and the requirements of customers, various contract terms are in place, there is a risk that the carrying values may not reflective of their recoverable amounts as at the reporting date, which would require an impairment provision. Where there are indicators of impairment, the company undertakes assessment of the recoverability of the amounts. Given the magnitude and inherent uncertainty involved in the judgment, involved in estimating impairment assessment of trade receivables, we have identified this as a key audit matter. (Refer to Note No. 5(P), (VIII), 5(S), (IX) to the Separate Financial Statements)	Principal Audit Procedures: We performed audit procedures on the assessment of trade receivables, which included substantive testing of revenue transactions, obtaining trade receivable external confirmations and testing the subsequent payments received. Assessing the impact of impairment on trade receivables requires judgment and we evaluated management's assumptions in determining the provision for impairment of trade receivables, by analyzing the ageing of receivables, assessing significant overdue individual trade receivables and specific local risks, combined with the legal documentations, where applicable. We also reviewed the system of obtaining monthly confirmation from the customers, which are kept in electronic mode by the company. We tested the timing of revenue and trade receivables recognition based on the terms agreed with the customers. We also reviewed, on a sample basis, terms of the contract with the customers, invoices raised, etc., as a part of our audit procedures. Furthermore we assessed the adequacy and appropriateness of the disclosures in the separate financial statements.



S. No.	Key Audit Matter	Auditor's Response
4	Evaluation of Carrying value of Non- Current Investments. The Company has Non-Current Investments in listed and unlisted subsidiaries, associates and other companies, amounting to ₹ 4671.21 lakhs as at 31 <sup>st</sup> March 2024 which is 100% % of the total non-current investments of the company. The Company's investments are valued at Cost less any impairment. These investments are assessed for impairment when an indicator of impairment exists. The management assess annually the existence of impairment indicators of each investment and made necessary changes in the value of such investment as on Balance Sheet date. The processes and methodologies for valuation and identification of impairment in the value of investments of unlisted companies requires application of significant judgment by the Company. The judgment has to be made with respect to the timing, quantity and estimation of future discounted cash flows of the unlisted entities. It involves significant estimates and judgment by the management because of the inherent uncertainty involved in forecasting the investee's future performance and discounting future cash flows. We consider the valuation and assessment of impairment in value of such investments to be significant to the audit, because of the materiality of the value of investments in the separate financial statements of the Company and estimates and judgments involved in assessing the various unobservable valuation inputs like estimating the future cash flows. Accordingly, the valuation and assessment of impairment value in such investments of unlisted entities is determined to be key audit matter in our audit of the separate financial statements. (Refer to Note No. 5(S), (VIII) to the Separate Financial Statements)	Principal Audit Procedures: We examined the policies and methodologies used by the management to estimate the carrying value of each investment. We evaluated the assessment techniques for forecasting the future cash flows and revenue estimates used by the management to assess the future prospect of the investee companies. We examined the report furnished to us by the management for the valuation of the business to assess the investment value in Companies. We reviewed and compared the estimates made by the management with the externally available industry data.



S. No.	Key Audit Matter	Auditor's Response
5	Existence and impairment of Goodwill:	Principal Audit Procedures:
	As at 31 <sup>st</sup> March 2024, the Company's goodwill balance was ₹ 1,882.38 Lakhs, which represents a significant portion of the total assets. Goodwill is tested annually for impairment, or more frequently if indicators of impairment are present as per Ind AS 36. The impairment assessment involves significant management judgment and estimation, particularly in forecasting future cash flows, determining the appropriate discount rates, and assessing the growth rates for the relevant cash-generating units (CGUs). Given the complexity and subjectivity involved in these estimates, we have identified the impairment of goodwill as a key audit matter.	We understood, evaluated and validated management's key controls over the impairment assessment process of goodwill. We assessed the appropriateness of the methodology used by management to perform the impairment test. We performed sensitivity analyses to assess the impact of changes in key assumptions on the impairment assessment. We considered whether reasonably possible changes in these assumptions would result in an impairment. We assessed the adequacy of the disclosures related to the impairment of goodwill, including the sensitivity of the impairment assessment to changes in key assumptions.

# Information Other than the Separate Financial Statements and Auditors' Report Thereon

The Company's Management and Board of Directors are responsible for the other information. The other information comprises the information included in the Company's annual report, Board's Report including Annexure to Board's Report, Business Responsibility Report, Corporate Governance and Report on CSR activities, and Shareholders information but does not include the separate financial statements and our auditor's report thereon.

Our opinion on the separate financial statements does not cover the other information and we do not express any form of assurance conclusion thereon.

In connection with our audit of the separate financial statements, our responsibility is to read the other information and, in doing so, consider whether the other information is materially inconsistent with the separate financial statements or our knowledge obtained during the course of our audit or otherwise appears to be materially misstated.

If, based on the work we have performed, we conclude that there is a material misstatement of this other information, we are required to report that fact. We have nothing to report in this regard.

# Management's Responsibility for the Separate Financial Statements

The Company's Management and Board of Directors are responsible for the matters stated in section 134(5) of the Act with respect to the preparation of these separate financial statements that give a true and fair view of the state of affairs, profit or loss including other comprehensive income, changes in equity and cash flows of the Company in accordance with the Indian Accounting Standards



(Ind AS) prescribed under Section 133 of Companies Act 2013 read with relevant rules issued there under and accounting principles generally accepted in India. This responsibility also includes maintenance of adequate accounting records in accordance with the provisions of the Act for safeguarding of the assets of the Company and for preventing and detecting frauds and other irregularities; selection and application of appropriate accounting policies; making judgments and estimates that are reasonable and prudent; and design, implementation and maintenance of adequate internal financial controls, that were operating effectively for ensuring the accuracy and completeness of the accounting records, relevant to the preparation and presentation of the separate financial statements that give a true and fair view and are free from material misstatement, whether due to fraud or error.

In preparing the separate financial statements, Management and Board of Directors are responsible for assessing the Company's ability to continue as a going concern, disclosing, as applicable, matters related to going concern and using the going concern basis of accounting unless management either intends to liquidate the Company or to cease operations, or has no realistic alternative but to do so.

Those Board of Directors are also responsible for overseeing the Company's financial reporting process.

# Auditor's Responsibilities for the Audit of the Separate Financial Statements

Our objectives are to obtain reasonable assurance about whether the separate financial statements as a whole are free from material misstatement, whether due to fraud or error, and to issue an auditor's report that includes our opinion. Reasonable assurance is a high level of assurance, but is not a guarantee that an audit conducted in accordance with SAs will always detect a material misstatement when it exists. Misstatements can arise from fraud or error and are considered material if, individually or in the aggregate, they could reasonably be expected to influence the economic decisions of users taken on the basis of these separate financial statements.

As part of an audit in accordance with SAs, we exercise professional judgment and maintain professional skepticism throughout the audit. We also:

- Identify and assess the risks of material misstatement of the separate financial statements, whether due to fraud or error, design and perform audit procedures responsive to those risks, and obtain audit evidence that is sufficient and appropriate to provide a basis for our opinion. The risk of not detecting a material misstatement resulting from fraud is higher than for one resulting from error, as fraud may involve collusion, forgery, intentional omissions, misrepresentations, or the override of internal control.
- Obtain an understanding of internal controls relevant to the audit in order to design audit procedures that are appropriate in the circumstances. Under section 143(3)(i) of the Companies Act, 2013, we are also responsible for expressing our opinion on whether the company has adequate internal financial controls with reference to separate financial statements in place and the operating effectiveness of such controls.
- Evaluate the appropriateness of accounting policies used and the reasonableness of accounting estimates and related disclosures made by management.



- Conclude on the appropriateness of management's use of the going concern basis of accounting and, based on the audit evidence obtained, whether a material uncertainty exists related to events or conditions that may cast significant doubt on the Company's ability to continue as a going concern. If we conclude that a material uncertainty exists, we are required to draw attention in our auditor's report to the related disclosures in the separate financial statements or, if such disclosures are inadequate, to modify our opinion. Our conclusions are based on the audit evidence obtained up to the date of our auditor's report. However, future events or conditions may cause the Company to cease to continue as a going concern.
- Evaluate the overall presentation, structure and content of the separate financial statements, including the disclosures, and whether the separate financial statements represent the underlying transactions and events in a manner that achieves fair presentation.

Materiality is the magnitude of misstatements in the separate financial statements that, individually or in aggregate, makes it probable that the economic decisions of a reasonably knowledgeable user of the separate financial statements may be influenced. We consider quantitative materiality and qualitative factors in (i) planning the scope of our audit work and in evaluating the results of our work; and (ii) to evaluate the effect of any identified misstatements in the separate financial statements.

We communicate with those charged with governance regarding, among other matters, the planned scope and timing of the audit and significant audit findings, including any significant deficiencies in internal control that we identify during our audit.

We also provide those charged with governance with a statement that we have complied with relevant ethical requirements regarding independence, and to communicate with them all relationships and other matters that may reasonably be thought to bear on our independence, and where applicable, related safeguards.

From the matters communicated with those charged with governance, we determine those matters that were of most significance in the audit of the separate financial statements of the current period and are therefore the key audit matters. We describe these matters in our auditor's report unless law or regulation precludes public disclosure about the matter or when, in extremely rare circumstances, we determine that a matter should not be communicated in our report because the adverse consequences of doing so would reasonably be expected to outweigh the public interest benefits of such communication.

# Report on Other Legal and Regulatory Requirements

As required by the Companies (Auditor's Report) Order, 2020 ("the Order"), issued by the Central Government of India in terms of sub-section (11) of section 143 of the Companies Act, 2013, we give in the **Annexure A**, a statement on the matters specified in paragraphs 3 and 4 of the Order, to the extent applicable.

As required by Section 143(3) of the Act, we report that:

(a) We have sought and obtained all the information and explanations which to the best of our knowledge and belief were necessary for the purposes of our audit.

- (b) In our opinion, proper books of account as required by law have been kept by the Company so far as it appears from our examination of those books.
- (c) The Separate Balance Sheet, the Separate Statement of Profit and Loss including Other Comprehensive Income, the Separate Statement of changes in equity and the Separate statement of Cash Flow dealt with by this Report are in agreement with the books of account.
- (d) In our opinion, the aforesaid separate financial statements comply with the Indian Accounting Standards specified under Section 133 of the Act, read with Rule 7 of the Companies (Accounts) Rules, 2014.
- (e) On the basis of the written representations received from the directors as on 31<sup>st</sup> March, 2024 taken on record by the Board of Directors, none of the directors is disqualified as on 31<sup>st</sup> March, 2024 from being appointed as a director in terms of Section 164 (2) of the Act.
- (f) With respect to the adequacy of the internal financial controls over financial reporting of the Company and the operating effectiveness of such controls, refer to our Separate Report in "Annexure B". Our report expresses an unmodified opinion on the adequacy and operating effectiveness of the company's internal financial control over financial reporting.
- (g) With respect to the other matters to be included in the Auditor's Report in accordance with the requirements of Section 197(16) of the Act, as amended.

In our opinion and to the best of our information and according to the explanations given to us, the remuneration paid by the Company to its directors during the year is in accordance with the provisions of section 197 of the Act.

- (h) With respect to the other matters to be included in the Auditor's Report in accordance with Rule 11 of the Companies (Audit and Auditors) Rules, 2014, in our opinion and to the best of our information and according to the explanations given to us:
  - The Company has disclosed the details of the pending litigations and its impact on the financial position in its separate financial statements have been disclosed in Note No. 44 of the Disclosures forming part of the Separate Financial Statements for the year ended 31<sup>st</sup> March 2024;
  - ii. The Company did not have any long-term contracts including derivative contracts for which there were any material foreseeable losses.
  - iii. There has been no delay in transferring amounts, required to be transferred, to the Investor Education and Protection Fund by the Company.
  - iv. (a) The Management has represented that, to the best of its knowledge and belief, no funds have been advanced or loaned or invested (either from borrowed funds or share premium or any other sources or kind of funds) by the Company to or in any other persons or entities, including foreign entities ("Intermediaries"), with the understanding, whether recorded in writing or otherwise, that the Intermediary shall, directly or indirectly lend or invest in other persons or entities identified in any manner whatsoever ("Ultimate Beneficiaries") by or on behalf of the Company or provide any guarantee, security or the like on behalf of the Ultimate Beneficiaries.

- (b) The Management has represented that, to the best of its knowledge and belief, no funds have been received by the Company from any persons or entities, including foreign entities ("Funding Parties"), with the understanding, whether recorded in writing or otherwise, that the Company shall directly or indirectly, lend or invest in other persons or entities identified in any manner whatsoever ("Ultimate Beneficiaries") by or on behalf of the Funding Parties or provide any guarantee, security or the like on behalf of the Ultimate Beneficiaries.
- (c) Based on the audit procedures performed that have been considered reasonable and appropriate in the circumstances, nothing has come to our notice that has caused us to believe that the representations under sub-clause (i) and (ii) of Rule 11(e) of Companies (Audit and Auditors) Rules, 2014, as provide under (a) and (b) above, contain any material mis-statement.
- v. The dividend proposed in the previous year, declared and paid by the Company during the year is in accordance with Section 123 of the Act.

As stated in Note No. 53 to the Separate Financial Statements, the Board of Directors of the Company have not proposed dividend for the financial year 2023-24.

vi. Based on our examination, which included test checks, the company has used accounting software for maintaining its books of account for the financial year ended March 31, 2024 which has a feature of recording audit trail (edit log) facility and the same has operated throughout the year for all relevant transactions recorded in the software. Further, during the course of audit, we did not come across any instance of the audit trail feature being tampered with.

As Proviso to Rule 3(1) of the Companies (Accounts) Rules, 2014 is applicable from April 1, 2023, reporting under Rule 11(g) of Companies (Audit and Auditors) Rules, 2014 on preservation of audit trail as per statutory requirements for record retention is not applicable for the financial year ended March 31, 2024.

For **N.A. JAYARAMAN & CO.,** Chartered Accountants Firm Registration Number: 001310S

**R. PALANIAPPAN** Partner Membership Number: 205112 UDIN: 24205112BKEZKG5155

Rajapalayam 29<sup>th</sup> May 2024

THE RAMARAJU SURGICAL COTTON

## "ANNEXURE A" TO THE INDEPENDENT AUDITOR'S REPORT

With reference to the Annexure A referred to in the Independent Auditor's Report to the members of company on the Separate financial statements for the year ended 31<sup>st</sup> March 2024, we report the following:

- (i) (a) A. The company has maintained proper records showing full particulars, including quantitative details and situation of Property, Plant and Equipment.
  - B. The Company has maintained proper records showing full particulars of intangible assets.
  - (b) As explained to us, all the Property, Plant and Equipment have been physically verified by the management in a phased periodical manner, which in our opinion is reasonable, having regard to the size of the Company and nature of its assets. According to the information and explanations given to us, no material discrepancies were noticed on such physical verification.
  - (c) According to the information and explanation given to us and on the basis of the verification of the records of the company the title deeds of immovable properties of the Company are held in the name of the Company.

In respect of immovable properties taken on lease and disclosed as right of use assets in the Separate financial statements, the lease agreements are in the name of company.

- (d) According to the information and explanations given to us and on the basis of our examination of the records of the Company, the Company has not revalued its property, plant and equipment (including right of use assets) or intangible assets or both during the year.
- (e) According to the information and explanations given to us and on the basis of our examination of the records of the Company, there are no proceedings initiated or pending against the Company for holding any Benami property under the Prohibition of Benami Property Transactions Act 1988 and rules made there under.
- (ii) (a) The management has conducted the physical verification of inventory at reasonable intervals.
  - (b) The discrepancies noticed on verification between the physical stocks and the books records were properly dealt with in the books of accounts and were not material.
  - (c) The Company has been sanctioned working capital limits in excess of five crore rupees from bankers on the basis of security of current assets and the quarterly statements filed with such banks are in agreement with the books of account of company.



(iii) (a) The company has made investments in/provided guarantee /granted loans/ advances in the nature of loans during the year details of which are given below:

₹ in Lakhs

Particulars	Investments	Guarantees	Loans
Aggregate amount granted during the year			
(i) Subsidiary & Associates	408.89	4168.70	NIL
(ii) Other Companies	570.21	NIL	NIL
(iii) Others	NIL	NIL	NIL
Balance outstanding as at Balance Sheet date			
(i) Subsidiary & Associates	4671.21	1025.50	NIL
(ii) Other Companies	578.48	NIL	NIL
(iii) Others	NIL	NIL	NIL

- (b) According to the information and explanations given to us and based on the audit procedures conducted by us, in our opinion, the investments made, guarantees provided, security given and the terms and conditions of the grant of all loans and advances in nature of loans and guarantees provided, prima facie, not prejudicial to the interest of the company.
- (c) According to the information and explanations given to us and based on the audit procedures conducted by us, in our opinion, in respect of loans and advances in the nature of loans, where the schedule of repayment of principal and payment of interest has been stipulated, the repayments or receipts are regular.
- (d) According to the information and explanations given to us and based on the audit procedures conducted by us, the Company has not granted loans repayable on demand without specifying any terms or period of repayment.
- (iv) According to information and explanations give to us, the company has complied with the provisions of Section 185 and 186 of the Act in relation to loans, guarantees provided and investments made.
- In our opinion and according to the information and explanations given to us, the company has not accepted any deposits or amounts which are deemed to be deposits during the year.
   Accordingly, reporting under this clause 3 (v) of the Order does not arise.
- (vi) The Central Government, under section 148 (1) of the Companies Act 2013 has specified maintenance of cost records and such accounts and records have been so made and maintained by the Company.
- (vii) According to the records of the Company and information and explanations given to us, the company is regular in depositing undisputed statutory dues including provident fund, employees' state insurance, income-tax, duty of customs, duty of excise, goods and services



tax, cess and any other statutory dues with the appropriate authorities. No undisputed amounts payable in respect of the above were in arrear as at 31<sup>st</sup> March 2024 for a period of more than six months from the date they become payable.

- (viii) According to the Information and explanations given to us and on the basis of our examination of the records of the Company, the Company has not surrendered or disclosed any transactions, previously unrecorded as income in the books of account, in the tax assessments under Income tax act 1961 as income during the year.
- (ix) (a) Based on our audit procedures and according to the information and explanations given to us by the management, we are of the opinion that the company has not defaulted in repayment of loans or borrowings or in the payment of interest thereon to any lender.
  - (b) According to the information and explanations given to us and on the basis of our examination of the records of the Company, the Company is not a declared wilful defaulter by any bank or financial institution or other lender.
  - (c) In our opinion and according to the information and explanations given to us by the management, term loans were applied for the purpose for which the loans were obtained.
  - (d) According to the information and explanations given to us, and on an overall examination of the balance sheet of the Company, we report that funds raised on short term basis have not been used for long term purposes.
  - (e) According to the information and explanations given to us and on an overall examination of the separate financial statements of the Company, we report that the Company has not taken any funds from any entity or person on account of or to meet the obligations of its associate companies as defined in the Act.
  - (f) According to the information and explanations given to us and the procedures performed by us, we report that the Company has raised loans during the year on the pledge of securities held in its associate companies as defined under the Act.
- (x) (a) According to the information and explanations given to us, and on the basis of our examination of the records of the Company, the Company has raised moneys by way of Rights Issue during the year and were applied for the purposes for which those are raised.
  - (b) In our opinion and according to the information and explanations given to us, and on the basis of our examination of the records of the Company, the Company has not raised funds by way of preferential allotment or private placement of shares during the year.
- (xi) (a) Based on examination of the books and records of the Company and according to the information and explanations given to us, considering the principles of materially outlined in the Standards on Auditing, we report that no fraud by the Company or on the Company has been noticed or reported during the course of the audit.



- (b) According to the information and explanations given to us, no report under sub-section (12) of Section 143 of the Act has been filed by the auditors in Form ADT-4 as prescribed under Rule 13 of Companies (Audit and Auditors) Rules, 2014 with the Central Government.
- (c) No whistle blower complaints received by the Company during the year. Accordingly, clause 3 (xi) (c) of the Order is not applicable to the Company.
- (xii) According to the information and explanations given to us, the Company is not a Nidhi Company. Accordingly, clause 3 (xii) of the Order is not applicable to the Company.
- (xiii) In our opinion and according to the information and explanation given to us, all transactions with the related parties are in compliance with sections 177 and 188 of Companies Act, 2013 where applicable and the details have been disclosed in the Separate Financial Statements, as required by the applicable accounting standards.
- (xiv) (a) Based on information and explanations given to us and our audit procedures, in our opinion, the Company has an internal audit system commensurate with the size and nature of its business.
  - (b) We have considered the internal audit reports of the Company till date for the period under audit.
- (xv) In our opinion and according to the information and explanations given to us, the Company has not entered into any non - cash transactions with directors or persons connected to its Directors. Accordingly, provisions of Section 192 of the Act are not applicable to the Company.
- (xvi) (a) In our opinion and according to the information and explanations given to us, the Company is not required to be registered under Section 45-IA of the Reserve Bank of India Act, 1934. Accordingly, the provision of clause 3 (xvi)(b)of the Order is not applicable to the Company
  - (b) The Company has not conducted non-banking financial activities or housing finance activities during the year. Accordingly, the reporting under clause 3(xvi)(b) of the Order is not applicable to the Company.
  - (c) The Company is not Core Investment Company (CIC) as defined in the regulations made by the Reserve Bank of India.
  - (d) According to the information and explanations provided to us during the course of our audit, the Group does not have any CICs.



- (xvii) The Company has incurred Cash Loss of ₹ 788.81 Lakhs (PY Cash profit of ₹ 746.95 Lakhs) in the current year.
- (xviii) There has been no resignation of the Statutory Auditors during the year.
- (xix) According to the information and explanations given to us and on the basis of the financial ratios, ageing and expected dates of realization of financial assets and payment of financial liabilities, other information accompanying the separate financial statements, our knowledge of the Board of Directors and management plans and based on our examination of the evidence supporting the assumptions, nothing has come to our attention, which causes us to believe that any material uncertainty exists as on the date of the audit report, that the Company is not capable of meeting its liabilities existing at the date of balance sheet as and when they fall due within a period of one year from the balance sheet date. We further state that our reporting is based on the facts up to the date of the audit report and we neither give any guarantee nor any assurance that all liabilities falling due within a period of one year from the date of the balance sheet, will get discharged by the Company as and when they fall due.
- (xx) In our opinion and according to the information and explanations given to us, there is no unspent amount under sub-section (5) of Section 135 of the Act pursuant to any project under CSR. According clauses 3 (xx) (a) and 3 (xx)(b) of the Order are not applicable.
- (xxi) The reporting under clause 3(xxi) of the Order is not applicable in respect of audit of Separate Financial Statements. Accordingly, no comment in respect of the said clause has been included in this report.

For **N.A. JAYARAMAN & CO.,** Chartered Accountants Firm Registration Number: 001310S

**R. PALANIAPPAN** Partner Membership Number: 205112 UDIN: 24205112BKEZKG5155

Rajapalayam 29<sup>th</sup> May 2024



# "ANNEXURE B" TO THE INDEPENDENT AUDITOR'S REPORT OF EVEN DATE ON THE SEPARATE FINANCIAL STATEMENTS PREPARED IN ACCORDANCE WITH THE INDIAN ACCOUNTING STANDARDS OF THE RAMARAJU SURGICAL COTTON MILLS LIMITED

# Report on the Internal Financial Controls under Clause (i) of Sub-section 3 of Section 143 of the Companies Act, 2013 ("the Act")

We have audited the internal financial controls over financial reporting of **M/s. THE RAMARAJU SURGICAL COTTON MILLS LIMITED** ("the Company") as of March 31, 2024 in conjunction with our audit of the separate financial statements of the Company for the year ended on that date.

# Management's Responsibility for Internal Financial Controls

The Company's management is responsible for establishing and maintaining internal financial controls based on the internal control over financial reporting criteria established by the Company considering the essential components of internal control stated in the Guidance Note on Audit of Internal Financial Controls Over Financial Reporting issued by the Institute of Chartered Accountants of India (ICAI). These responsibilities include the design, implementation and maintenance of adequate internal financial controls that were operating effectively for ensuring the orderly and efficient conduct of its business, including adherence to company's policies, the safeguarding of its assets, the prevention and detection of frauds and errors, the accuracy and completeness of the accounting records, and the timely preparation of reliable financial information, as required under the Companies Act, 2013.

# Auditors' Responsibility

Our responsibility is to express an opinion on the Company's internal financial controls over financial reporting based on our audit. We conducted our audit in accordance with the Guidance Note on Audit of Internal Financial Controls Over Financial Reporting (the "Guidance Note") and the Standards on Auditing, issued by ICAI and deemed to be prescribed under section 143(10) of the Companies Act, 2013, to the extent applicable to an audit of internal financial controls, both applicable to an audit of Internal Financial Controls and, both issued by the Institute of Chartered Accountants of India. Those Standards and the Guidance Note require that we comply with ethical requirements and plan and perform the audit to obtain reasonable assurance about whether adequate internal financial controls over financial controls and maintained and if such controls operated effectively in all material respects.

Our audit involves performing procedures to obtain audit evidence about the adequacy of the internal financial controls system over financial reporting and their operating effectiveness. Our audit of internal financial controls over financial reporting included obtaining an understanding of internal financial controls over financial reporting, assessing the risk that a material weakness exists, and testing and evaluating the design and operating effectiveness of internal control based on the assessed risk. The procedures selected depend on the auditor's judgment, including the assessment of the risks of material misstatement of the financial statements, whether due to fraud or error.



We believe that the audit evidence we have obtained is sufficient and appropriate to provide a basis for our audit opinion on the Company's internal financial controls system over financial reporting.

## Meaning of Internal Financial Controls Over Financial Reporting

A company's internal financial control over financial reporting is a process designed to provide reasonable assurance regarding the reliability of financial reporting and the preparation of financial statements for external purposes in accordance with generally accepted accounting principles. A company's internal financial control over financial reporting includes those policies and procedures that (1) pertain to the maintenance of records that, in reasonable detail, accurately and fairly reflect the transactions and dispositions of the assets of the company; (2) provide reasonable assurance that transactions are recorded as necessary to permit preparation of financial statements in accordance with generally accepted accounting principles, and that receipts and expenditures of the company are being made only in accordance with authorizations of management and directors of the company; and (3) provide reasonable assurance regarding prevention or timely detection of unauthorized acquisition, use, or disposition of the company's assets that could have a material effect on the financial statements.

## Inherent Limitations of Internal Financial Controls Over Financial Reporting

Because of the inherent limitations of internal financial controls over financial reporting, including the possibility of collusion or improper management override of controls, material misstatements due to error or fraud may occur and not be detected. Also, projections of any evaluation of the internal financial controls over financial reporting to future periods are subject to the risk that the internal financial control over financial reporting may become inadequate because of changes in conditions, or that the degree of compliance with the policies or procedures may deteriorate.

## Opinion

In our opinion, and to the best of our information and according to the explanations given to us, the Company has, in all material respects, an adequate internal financial controls system over financial reporting and such internal financial controls over financial reporting were operating effectively as at March 31<sup>st</sup>, 2024, based on the internal control over financial reporting criteria established by the Company considering the essential components of internal control stated in the Guidance Note on Audit of Internal Financial Controls Over Financial Reporting issued by the Institute of Chartered Accountants of India.

For **N.A. JAYARAMAN & CO.,** Chartered Accountants Firm Registration Number: 001310S

## R. PALANIAPPAN

Partner Membership Number: 205112 UDIN: 24205112BKEZKG5155

Rajapalayam 29<sup>th</sup> May 2024



# **BALANCE SHEET AS AT 31<sup>ST</sup> MARCH, 2024**

						(₹ in Lakhs)
		Note No	As at 31-03	-2024	As at 31-03-	2023
	ASSETS					
(1)	Non-Current Assets					
	Property, Plant & Equipments	6	24,622.49		27,058.15	
	Capital Work-in-progress	7	230.19		513.63	
	Investment Property	8	5.24		5.43	
	Goodwill	9	1,882.38		1,882.38	
	Intangible Assets	10	48.72		61.01	
	Financial Assets					
	Investments in Subsidiaries & Associates	11	4,671.21		4,262.32	
	Other Investments	12	578.48		8.27	
	Other Financial Assets	13	792.36		915.24	
	Deferred Tax Assets (Net)	27	1,238.98		704.58	
	Other Non-Current Assets	14	38.24		122.40	
	Sub Total ( A )			34,108.29		35,533.41
(2)	Current Assets			0 1,100120		00,000.11
()	Inventories	15	10,742.42		12,473.84	
	Financial Assets	10	10,742.42		12,470.04	
	Trade Receivables	16	5,426.66		4,592.85	
	Cash and Cash Equivalents	17	3,770.60		18.16	
	Bank Balance other than Cash and Cash Equivalents	18	4.63		6.07	
	Other Financial Assets	19	307.13		167.31	
		20	119.28		67.09	
	Current Tax Assets (Net) Other Current Assets	20 21				
		21	1,892.21	00.000.00	1,916.39	10 041 71
	Sub Total (B)			22,262.93		19,241.71
	TOTAL ASSETS (A+B)			56,371.22		54,775.12
(1)	EQUITY AND LIABILITIES Equity Equity Share Capital	22	581.51		399.79	
	Other Equity	23	8,355.05		8,671.13	
	Total Equity ( A )	20	0,000.00	8,936.56	0,071.10	9,070.92
(2)	Liabilities			0,000.00		0,070.02
	Non-Current Liabilities					
(1)	Financial Liabilities					
	Borrowings	24	21,010.55		20.112.90	
	Lease Liabilities	25	1,918.17		2,034.08	
	Provisions	25	97.94		2,034.08	
	Other Non Current Liabilities	28	72.20		15.96	
		20	12.20	22 000 06	15.90	00.051.01
/::)	Sub Total ( B ) Current Liabilities			23,098.86		22,251.91
(11)						
	Financial Liabilities	29	20 526 25		10 641 00	
	Borrowings	29 30	20,536.35 115.91		19,641.29	
	Lease Liabilities	30	115.91		103.49	
	Trade Payables					
	(i) Total Outstanding dues of micro enterprises and small	31	66.47		316.22	
	enterprises					
	<ul> <li>(ii) Total Outstanding dues of creditors other than micro enterprises and small enterprises</li> </ul>	31	1,479.30		1,285.75	
	Other Financial Liabilities	32	1,111.67		961.56	
	Other Current Liabilities	33	639.55		756.83	
	Provisions	34	386.55		387.15	
	Sub Total ( C )	<b>U</b> T		24,335.80		23,452.29
	TOTAL EQUITY AND LIABILITIES (A+B+C)			56,371.22		54,775.12
	Material Accounting Policies, Judgements and Estimates	1 - 5		00,071.22		04,110.12
	See accompanying notes to the financial statements.	6 - 55				
	oce accompanying notes to the intancial statements.	0-00				

As per our report annexed

For N.A. Jayaraman & Co Chartered Accountants

Firm Registration No. 001310S

## R. Palaniappan

Partner Membership No. 205112

Rajapalayam 29<sup>th</sup> May, 2024 On behalf of the Board of Directors

For The Ramaraju Surgical Cotton Mills Limited

Shri P.R.Venketrama Raja Chairman (DIN: 00331406)

N.Vijay Gopal Chief Financial Officer Shri N.R.K.Ramkumar Raja Managing Director (DIN: 01948373)

P.Muthukumar Company Secretary, Mem.No. FCS12904

# STATEMENT OF PROFIT AND LOSS FOR THE YEAR ENDED 31<sup>st</sup> MARCH, 2024



		Note No.	For the Year Ended 31-03-2024	(₹ In Lakhs) For the Year Ended 31-03-2023
1	INCOME Revenue from operations	35	35,283.15	41,173.86
I	Other Income	36	678.51	377.86
III	Total Income ( I+II)		35,961.66	41,551.72
IV	EXPENSES			
	Cost of Materials Consumed	37	19,514.36	24,502.71
	Purchases of Stock- in- Trade	38	1,700.77	1,111.75
	Changes in Inventories of Finished Goods and Work-in-Progress	39	116.37	150.61
	Employee Benefit Expenses	40	5,228.09	4,784.11
	Finance Cost	41	3,731.52	3,220.33
	Depreciation and Amortisation Expenses	42	3,570.67	4,355.14
	Other Expenses	43	6,459.36	7,035.26
	Total Expenses		40,321.14	45,159.91
V	Profit / (Loss) before tax (III-IV)		(4,359.48)	(3,608.19)
VI	Tax Expenses / (Savings) Excess income tax provision related to earlier years withdrawn Deferred Tax MAT Credit (taken) / withdrawn related to earlier year Total Tax Expenses / (Savings)	27	(82.50) (949.29) <u>414.89</u> (616.90)	(5.81) (1,052.12) 
VII	Profit / (Loss) for the Year (V-VI)		(3,742.58)	(3,057.76)
VIII	Other Comprehensive Income / (Loss) Item that will not be reclassified subsequently to Profit and Loss: Remeasurement (Losses) on defined benefit obligation (net) Less: Income tax Savings Add: Deferred Tax (including MAT Credit)		(26.70) (9.33) <u>9.33</u> (26.70)	(34.63) (10.08) <u>10.08</u> (34.63)
	Fair value Gain / (Loss) on Equity Instruments through OCI (Net)		(26.70) (0.26)	(34.63)
	Other Comprehensive Income / (Loss) for the year, net of tax		(26.96)	(3.83) (38.46)
IX	Total Comprehensive Income / (Loss) for the year, net of tax			(30.40)
IA	(VII+VIII)		(3,769.54)	(3,096.22)
X	Earnings per Equity Share of ₹ 10/- each (Refer Note No. 47) Material Accounting Policies, Judgements and Estimates See accompanying notes to the financial statements.	1 - 5 6 - 55	(93.82)	(77.45)

As per our report annexed

For N.A. Jayaraman & Co Chartered Accountants Firm Registration No. 001310S

**R. Palaniappan** Partner Membership No. 205112

Rajapalayam 29<sup>th</sup> May, 2024 On behalf of the Board of Directors For The Ramaraju Surgical Cotton Mills Limited

Shri P.R.Venketrama Raja Chairman (DIN: 00331406)

N.Vijay Gopal Chief Financial Officer Shri N.R.K.Ramkumar Raja Managing Director (DIN: 01948373)

P.Muthukumar Company Secretary, Mem.No. FCS12904



# STATEMENT OF CHANGES IN EQUITY FOR THE YEAR ENDED 31<sup>ST</sup> MARCH, 2024

A. Equity Share Capital	(₹ in Lakhs)
For the year ended 31-03-2024	Amount
Equity Shares of ₹ 10 each issued, subscribed and fully paid up	
Balance as at 01-04-2023	399.79
Add : Shares allotted pursuant to Rights Issue	181.72
Balance as at 31-03-2024	581.51

For the year ended 31-03-2023	Amount
Balance as at 01-04-2022	399.79
Changes in Equity Share Capital during the year 2022-23	-
Balance as at 31-03-2023	399.79

## B. Other Equity (Refer Note No. 23)

# For the year ended 31-03-2024

	Reserves and Surplus			Items of OCI			
Particulars	Capital Reserve	Securities Premium	General Reserve	Retained Earnings	FVTOCI Equity Instru- ments	Re-mea- surements of Defined Benefit Obliga- tions	Total Other Equity
Other Equity as at 01-04-2023	17.63	743.92	9,844.92	(1,934.81)	(0.53)	-	8,671.13
Financial Year 2023-24							
Add/(Less): Rights Issue Allotment during the year	-	3,525.42	-	-	-	-	3,525.42
Add/(Less): Rights Issue Expenses	-	(51.97)	-	-	-	-	(51.97)
Add/(Less): Profit for the year	-	-	-	(3,742.58)	-	-	(3,742.58)
Add/(Less): Other Comprehensive Income	-	-	-	-	(0.26)	(26.70)	(26.96)
Total Comprehensive Income	17.63	4,217.37	9,844.92	(5,677.39)	(0.79)	(26.70)	8,375.04
Add/(Less): Transfer from OCI	-	-	-	(26.70)	-	26.70	-
Add/(Less):Dividend distribution to Shareholders	-	-	-	(19.99)	-	-	(19.99)
Other Equity as at 31-03-2024	17.63	4,217.37	9,844.92	(5,724.08)	(0.79)	-	8,355.05



#### For the year ended 31-03-2023

## (₹ in Lakhs)

	Reserves and Surplus				Items of OCI		
Particulars	Capital Reserve	Securities Premium	General Reserve	Retained Earnings	FVTOCI Equity Instru- ments	Re-mea- surements of Defined Benefit Obliga- tions	Total Other Equity
Other Equity as at 01-04-2022	17.63	743.92	9,844.92	1,197.05	3.30	-	11,806.82
Financial Year 2022-23							
Add/(Less): Profit for the year	-	-	-	(3,057.76)	-	-	(3,057.76)
Add/(Less): Other Comprehensive Income	-	-	-	-	(3.83)	(34.63)	(38.46)
Total Comprehensive Income	-	-	-	(3,057.76)	(3.83)	(34.63)	(3,096.22)
Add/(Less): Transfer from OCI	-	-	-	(34.63)	-	34.63	-
Add/(Less): Dividend distribution to Shareholders	-	-	-	(39.47)	-	-	(39.47)
Other Equity as at 31-03-2023	17.63	743.92	9,844.92	(1,934.81)	(0.53)	-	8,671.13

As per our report annexed

For N.A. Jayaraman & Co Chartered Accountants Firm Registration No. 001310S

**R. Palaniappan** Partner Membership No. 205112

Rajapalayam 29<sup>th</sup> May, 2024 On behalf of the Board of Directors For The Ramaraju Surgical Cotton Mills Limited

Shri P.R.Venketrama Raja Chairman (DIN: 00331406)

N.Vijay Gopal Chief Financial Officer Shri N.R.K.Ramkumar Raja Managing Director (DIN: 01948373)

**P.Muthukumar** Company Secretary, Mem.No. FCS12904



# STATEMENT OF CASHFLOWS FOR THE YEAR ENDED 31<sup>st</sup> MARCH, 2024

				(₹ in Lakhs)
			31.03.2024	31.03.2023
A. Cash flows from Operating Activities				
Profit / (Loss) before tax			(4,359.48)	(3,608.19)
Adjustments to reconcile profit / ( loss ) cash flows	before tax to net			
Depreciation & Amortisation			3,570.67	4,355.14
Finance Costs			3,731.52	3,220.33
Interest Received			(245.88)	(233.45)
Dividend Received			(69.31)	(102.44)
(Profit) / Loss on Sale of Assets			(66.04)	(36.52)
Government Grants			(1.45)	(1.45)
Operating Profit before Working capit	al Changes		2,560.03	3,593.42
Movements in Working Capital:				
Trade Receivables			(833.81)	(784.28)
Loans and Advances			(223.31)	(33.39)
Inventories			1,731.42	(2,139.85)
Trade Payables & Current liabilities			66.46	115.59
Cash generated from Operations			3,300.79	751.49
Income tax Paid (Net)			82.56	(67.09)
Net Cash Flows from / (used in) Operation	ating Activities	Α	3,383.35	684.40
B. Cash Flows from Investing Activities	:			
Purchase of Property, Plant and Equipm Asset and Investment Property Net of Ca (Including Capital work-in-progress and and payable for capital goods)	apital Subsidies		(1,475.97)	(5,806.55)
Investment in Shares			(830.79)	(1,584.23)
Proceeds from Sale of Property, Plant &	Equipments		766.34	194.05
Interest Received			245.88	36.20
Dividend Received			69.31	102.44
Net Cash Flows from / (used in) Invest	sting Activities	В	(1,225.23)	(7,058.09)

# STATEMENT OF CASHFLOWS FOR THE YEAR ENDED 31<sup>st</sup> MARCH, 2024



				(₹ in Lakhs)
			31.03.2024	31.03.2023
C.	Cash Flows from Financing Activities :			
	Long Term Borrowings			
	Proceeds from Long Term Borrowings		5,890.68	12,115.05
	Repayment of Long Term Loan		(4,993.03)	(4,342.88)
	Short Term Borrowings			
	Proceeds from / (Repayment) of Deposits - Related F	Parties	56.54	565.00
	Availment / (Repayment) of Short Term Borrowings (I	Net)	838.52	575.80
	Proceeds from right issue, Net of issue expenses		3,655.17	-
	Payment of Dividend		(19.99)	(39.47)
	Finance Cost		(3,731.52)	(3,220.33)
	Payment of Prinicipal portion of lease Liabilities		(103.49)	(92.40)
	Net Cash Generated from Financing Activities	С	1,592.88	5,560.77
	Net Increase in Cash and Cash Equivalent	D = (A + B + C)	3,751.00	(812.92)
	Opening balance of Cash and Cash Equivalents	E	24.23	837.15
	Closing balance of Cash and Cash Equivalents	D + E	3,775.23	24.23

Notes:

(i) The above Statement of Cash Flow has been prepared under 'Indirect Method' as set out in the Ind AS 7 on Statement of Cash Flow.

(ii) Bank Borrowings including Cash Credits are considered as Financing Activities

(iii) For the purpose of Statement of Cash Flow, Cash and Cash Equivalents comprise the following:

		-
PARTICULARS	31.03.2024	31.03.2023
Cash and Cash Equivalents [Refer to Note No. 17]	3,770.60	18.16
Bank Balance other than Cash and Cash Equivalents [Refer to Note No. 18]	4.63	6.07
	3,775.23	24.23



## STATEMENT OF CASHFLOWS FOR THE YEAR ENDED 31<sup>st</sup> MARCH, 2024

		(₹ in Lakhs)
PARTICULARS	31-03-2024	31-03-2023
Standalone Cash flow from Financing Activities		
Balance at the beginning of the year		
Long Term Borrowings	20,112.90	16,940.36
Short Term Borrowings	19,641.29	13,900.86
Long Term lease Liabilities	2,034.08	-
Short Term lease Liabilities	103.49	-
Sub-total Balance at the beginning of the year	41,891.76	30,841.22
Cash flows during the year		
Proceeds from Long Term Borrowings	5,890.68	7,515.42
Repayment of Long Term Borrowings	(4,993.03)	(4,342.88)
Proceeds from / ( Repayment ) of Short Term Borrowings , net	895.06	5,740.43
Payment of principal portion of lease liabilities	(103.49)	(92.40)
Interest paid including interest on lease liabilities	(3,766.51)	(3,070.34)
Sub-total Cash flows during the year	(2,077.29)	5,750.23
Non-cash changes		
Interest accrual for the year	3,766.51	3,070.34
Initial recognition of lease liability for Right-of-use asset	115.91	2,229.97
Sub-total Non-cash changes during the year	3,882.42	5,300.31
Balance at the end of the year		
Long Term Borrowings	21,010.55	20,112.90
Short Term Borrowings	20,536.35	19,641.29
Long Term Lease Liabilities	1,918.17	2,034.08
Short Term Lease Liabilities	115.91	103.49
Balance at the end of the year	43,580.98	41,891.76

See accompanying notes to the financial statements (Refer to Note No.6 to 55)

As per our report annexed

For N.A. Jayaraman & Co Chartered Accountants Firm Registration No. 001310S

**R. Palaniappan** Partner Membership No. 205112

Rajapalayam 29<sup>th</sup> May, 2024 On behalf of the Board of Directors For The Ramaraju Surgical Cotton Mills Limited

Shri P.R.Venketrama Raja Chairman (DIN: 00331406)

N.Vijay Gopal Chief Financial Officer Shri N.R.K.Ramkumar Raja Managing Director (DIN: 01948373)

P.Muthukumar Company Secretary, Mem.No. FCS12904

## 1. Corporate Information

The Ramaraju Surgical Cotton Mills Limited ("the Company", "RSCM") is a Public Limited company domiciled and headquartered in India and incorporated under the provisions of the Companies Act 1913. The Registered office of the Company is located at The Ramaraju Surgical Cotton Mills Premises, P.A.C. Ramasamy Raja Salai, Rajapalayam - 626 117, Tamil Nadu, India. The Company's shares are listed in Metropolitan Stock Exchange of India (MSEI).

The Company is engaged in manufacture of Cotton Yarn, Fabrics, Made-ups and Surgical Dressing. The company is also engaged in generation of electricity from its windmills for its captive requirements.

## 2. Presentation & rounding norms

The financial statements of the Company for the year were approved and adopted by Board of Directors of the Company in their meeting dated 29-05-2024.

The financial statements are presented in Indian Rupees, which is the company's functional currency, rounded to the nearest Lakhs with two decimals. The amount below the round off norm adopted by the company is denoted as Rs. 0.00 Lakhs. Previous year figures have been re-grouped / restated wherever it may be appropriate.

## 3. Statement of Compliance

The financial statements are prepared in accordance with Indian Accounting Standards (Ind AS) notified under section 133 of the Companies Act, 2013 read with Companies (Indian Accounting Standards) Rules 2015, as amended from time to time, presentation requirements of Division II of Ind AS compliant Schedule III to the Companies Act, 2013 and guidelines issued by the Securities and Exchange Board of India, wherever applicable.

#### 4. Amendments to the existing accounting standards issued and effective from 01-04-2023 onwards

The details of amendment to the existing standards that are relevant to the Company with effect from 01-04-2023 are given below:

The amendment to Ind AS 1 on 'Presentation of financial statements' stipulates that the entity shall disclose material accounting policy information rather than significant accounting policies. Accounting policy information is considered material when accounting policy is related to a material transaction, event, or condition and involves either a change in accounting policy or one or more permissible accounting policy choices or accounting policy development in the absence of specific standard, or significant judgment or assumptions involved in applying such policy, or complexity of accounting requiring one or more application of Ind AS.

Accordingly, the company has revised its accounting policy disclosures (Refer Note No.5) by specifically providing only material accounting policies ensuring no obscuring information. The above amendment has no financial effect on company.

## 5. Material Accounting Policies

#### A. Inventories

(I) Raw-materials, Stores & Spares, Fuel, Packing materials etc., are valued at cost, determined on a weighted average basis, or net realisable value whichever is lower. However, these items are considered to be realisable at cost, if the finished products, in which they will be used, are expected to be sold at or above cost.



- (II) Process stock is valued at weighted average cost including the cost of conversion With systematic allocation of production overheads based on normal capacity of Production facilities but excluding borrowing cost, or net realisable value whichever is lower.
- (III) Finished goods are valued at weighted average cost or net realisable value whichever is lower.

## B. Statement of Cash Flows

- (I) Cash flows from operating activities is presented using Indirect Method.
- (II) Cash and cash equivalents for the purpose of Statement of Cash Flows comprise cash and cheques in hand, bank balances, demand deposits with banks where the original maturity is three months or less and other short-term highly liquid investments, which are subject to insignificant risk of changes in value.
- (III) Bank Borrowings including Bank overdrafts / Cash Credit, which are repayable on demand, form an Integral part of the Company's cash management.

#### C. Income Taxes

- (I) Current tax is the amount of tax payable on the taxable income for the year as determined in accordance with the tax rates (and tax laws) that have been enacted at the reporting date.
- (II) Current tax assets and liabilities are offset, when the Company has legally enforceable right to set off the recognised amounts and intends to settle the asset and the liability on a net basis.
- (III) Deferred tax is recognised using the balance sheet approach on temporary differences between the tax bases of assets and liabilities and their carrying amounts for financial reporting at the reporting date.
- (IV) Deferred tax assets and liabilities are measured at the tax rates that are expected to apply in the year where the asset is realised or the liability is settled, based on tax rates (and tax laws) that have been enacted or substantively enacted at the reporting date.
- (V) Deferred tax assets and liabilities are offset if such items relate to taxes on income levied by same governing tax laws and the Company has legally enforceable right to set off current tax assets against current tax liabilities.
- (VI) Both current tax and deferred tax relating to items recognised outside the Profit or Loss is recognised in Other Comprehensive Income.

## D. Property, Plant and Equipments (PPE)

- (I) PPEs are stated at cost of acquisition or construction less accumulated depreciation and impairment losses if any, except freehold land, which is carried at cost. The cost include directly attributable cost of bringing the asset to its working condition for the intended use and borrowing cost if capitalisation criteria are met.
- (II) Spares, which meet the definition of PPE, are capitalised from the date when it is available for use. The company identifies the significant parts of plant and equipment separately, which are required to be replaced at intervals. Such parts are depreciated separately based on their specific useful lives.
- (III) The present value of the expected cost for the decommissioning of PPE after its use, if materially significant, is included in the cost of the respective asset when the recognition criteria are met.



- (IV) Capital Expenditure on tangible assets for research and development is classified as PPE and is depreciated based on the estimated useful life. Other expenditure incurred for research and development are expensed under the respective heads of accounts in the year in which it is incurred.
- (V) The Company follows the useful lives of the significant parts of certain class of PPE on best estimate basis upon technical advice, as detailed below, that are different from the useful lives indicated under Part C of Schedule II of the Companies Act, 2013

Asset Type	Useful Life Ranging from
Building	3-60 Years
Textile Machines / Equipment	7-25 Years
Wind Mills	5-30 Years
HFO / DG Set	7-15 Years
Solar Panel	25 Years
Furniture and Fixtures	3-10 Years
Electrical Machineries	3-15 Years
Motor cars given to employees as per company's scheme	1-8 Years

- (VI) PPE acquired in full or part exchange for another asset are recorded at the fair market value or the net book value of the asset given up, adjusted for any balance transaction amount. Fair market value is determined either for the assets acquired or for asset given up, whichever is more clearly evident.
- (VII) Depreciation is the systematic allocation of the depreciable amount of an asset over its useful life on a straight-line method. The depreciable amount for assets is the cost of an asset, or other amount substituted for cost, less 5% being its residual value, except for process control systems whose residual value is considered as Nil.
- (VIII) Depreciation for PPE on additions is calculated on pro-rata basis from the date of such additions. For deletion/disposals, the depreciation is calculated on pro-rata basis up to the date on which such assets have been discarded / sold.
- (IX) The residual values, useful lives and methods of depreciation of property, plant and equipment are reviewed at each reporting date and adjusted prospectively, if appropriate.

## E. Capital Work in progress / Capital Advances

- (I) Capital work in progress includes cost of property, plant and equipment under Installation, under development including related expenses and attributable interest as at the reporting date.
- (II) Advances given towards acquisition / construction of PPE outstanding at the reporting date are disclosed as 'Capital Advances' under 'Other Non-Current Assets'.

## F. Leases

## Company as a Lessee

(I) The company recognises a right-of-use asset (RoU) and a lease liability at the lease commencement date for all leases whose non-cancellable leases is more than 12 months.



(II) The RoU is subsequently depreciated using the straight-line method from the commencement date to the earlier of the end of the useful life of the right-of-use asset or the end of the lease term, as follows:

Asset Type	Useful Life		
Land	99 Years		
Building	12 Years		

- (III) The estimated useful lives of right-of-use assets are determined on the same basis as those of property, plant and equipment. In addition, the right-of-use asset is periodically reduced by impairment losses, if any, and adjusted for certain remeasurements of the lease liability.
- (IV) The lease liability is measured at amortised cost using the effective interest method. It is remeasured when there is a change in future lease payments arising from a change in an index or rate, if there is a change in the company's estimate of the amount expected to be payable under a residual value guarantee, or if company changes its assessment of whether it will exercise a purchase, extension or termination option.
- (V) When the lease liability is remeasured in this way, a corresponding adjustment is made to the carrying amount of the right-of-use asset, or is recorded in the Statement of Profit or Loss if the carrying amount of the right-of-use asset has been reduced to zero.
- (VI) The Company presents right-of-use assets that do not meet the definition of investment property in 'Property, Plant and Equipment' and Lease liabilities as a separate line item on face of the Balance sheet.
- (VII) The Company has opted not to recognise right-of-use assets and lease liabilities for shortterm leases that have a lease term of 12 months or less. The company recognises the lease payments associated with these leases as an expense on a straight-line basis over the lease term.

## Lease Improvements

- (VIII) Lease improvements on a right-of-use asset (RoU) made by the Company, which enhance the value, functionality, or extend the useful life of the leased asset, shall be recognized as assets and capitalized in the same category of RoU asset under 'Property, Plant and Equipment', if capitalization criteria are met.
- (IX) Lease improvements recognized as assets shall be initially measured at cost, which includes all directly attributable costs incurred to bring the improvements to their present condition and location.
- (X) The lease improvements on RoU assets are depreciated using the straight line method from the commencement date to the earlier of the end of the useful life of lease improvement or the end of the lease term.

## Company as a Lessor

(XI) Operating lease receipts are recognised in the Statement of Profit and Loss on straight-line basis over the lease terms except where the payments are structured to increase in line with the general inflation to compensate for the expected inflationary cost increases.

#### G. Revenue from Operations

#### (I) Sale of Products including Scrap Sales

Revenue from product sales including scrap sales is recognized at the point in time when the obligation of delivery of goods is fulfilled in accordance with the agreed delivery terms while control of such goods is transferred to customers. The transaction price is the amount of consideration to which the company expects to be entitled in exchange for transferring goods to the customer. The Company provides discounts to customers on the achievement of the performance criteria based on agreed terms and conditions. There is no significant financing component with regard to sale of products for the company as per Ind AS 115.

#### (II) Power Generated from Windmills

Power generated from windmills that are covered under wheeling & banking arrangement with TANGEDCO are consumed at Mills. The monetary values of such power generated that are captively consumed are not recognized as revenue but have been set off against the cost of Power & Fuel.

The Value of unadjusted units available if any, at the end of financial year and sold to the Electricity Board at an agreed rate / tariff rate are recognized and shown as income from Wind Mills.

## (III) Other Income

Interest income is recognised using the Effective Interest Rate (EIR) method. EIR is the rate that exactly discounts the estimated future cash payments or receipts over the expected life of the financial instrument or a shorter period where appropriate, the gross carrying amount of the financial asset or to the amortised cost of a financial liability.

Dividend income is recognised when the Company's right to receive dividend is established.

Rental income from operating lease on investment properties is recognised on a straight-line basis over the term of the relevant lease.

#### H. Employee Benefits

#### Short term employee benefits

(I) Short-term employee benefits viz., Salaries and Wages are recognized as an expense at the undiscounted amount in the Statement of Profit and Loss for the year in which the related service is rendered.

#### Post-employment benefits

## **Defined Contribution Plan**

- (II) The Company contributes monthly to Employees' Provident Fund & Employees' Pension Fund administered by the Employees' Provident Fund Organisation, Government of India, at 12% of employee's basic salary.
- (III) The Company contributes to Superannuation Fund at a sum equivalent to 15% of the officer's eligible basic salary as the case may be, based on the option exercised by such officers.
- (IV) Contributions to Provident Fund and Superannuation Fund are recognized as an expense in the Statement of Profit and Loss for the year in which the employees have rendered services. There are no further obligations except for the above said contributions.



## **Defined Benefit Plan**

- (V) The Company contributes to Defined Benefit Plan viz., an approved Gratuity Fund, for its employees including employees in subsidiary company. It is in the form of lump sum payments to vested employees on resignation, retirement, death while in employment or on termination of employment, for an amount equivalent to 15 days' basic salary for each completed year of service. Vesting occurs upon completion of five years of continuous service. Based on the valuation by an independent external actuary, the Company makes annual contributions to "The Ramaraju Surgical Cotton Mills Limited Employees Gratuity Fund" administered by the trustees and managed by LIC of India, as at the reporting date using Projected Unit Credit method.
- (VI) Remeasurement of net defined benefit asset / liability comprising of actuarial gains or losses arising from experience adjustments and changes in actuarial assumptions are charged / credited to other comprehensive income in the period in which they arise and immediately transferred to retained earnings. Other costs are accounted in the Statement of Profit and Loss.

## Other long term employee benefits

(VII) The Company provides for expenses towards compensated absences provided to its employees. The expense is recognized at the present value of the amount payable determined based on an independent external actuarial valuation as at the Balance Sheet date, using Projected Unit Credit method. The Company presents the entire compensated absences as 'Short-term provisions' since employee has an unconditional right to avail the leave at any time during the year.

#### I. Government Grants

- (I) Government grants are recognised at fair value where there is a reasonable assurance that the grant will be received and all the attached conditions are complied with.
- (II) In case of revenue related grant, the income is recognised on a systematic basis over the period for which it is intended to compensate an expense and is disclosed under "Other operating revenue" or netted off against corresponding expenses wherever appropriate. Receivables of such grants are shown under "Other Financial Assets".
- (III) Government Grants related to assets have been deducted in arriving all the carrying amount of the respective assets
- (IV Export benefits are accounted for in the year of exports based on eligibility and when there is no uncertainty in receiving the same. Receivables of such benefits are shown under "Other Financial Assets".

#### J. Impairment of Non- Financial Assets

- (I) The carrying amount of assets i.e property, plant and equipment including right-of-use asset, investment properties, cash generating units and intangible assets other than inventories & deferred tax assets, are reviewed for impairment at each reporting date, if there is any indication of impairment based on internal and external factors.
- (II) Non-financial assets are treated as impaired when the carrying amount of such asset exceeds its recoverable value. After recognition of impairment loss, the depreciation for the said assets is provided for remaining useful life based on the revised carrying amount, less its residual value if any, on straight-line basis.



### K. Provisions, Contingent Liabilities and Contingent Assets

- (I) Provisions involving substantial degree of estimation in measurement are recognised when there is a present obligation as a result of past events and it is probable that there will be an outflow of resources embodying economic benefits in respect of which a reliable estimate can be made.
- (II) Provisions are discounted if the effect of the time value of money is material, using pre-tax rates that reflects the risks specific to the liability. When discounting is used, an increase in the provisions due to the passage of time is recognised as finance cost. These provisions are reviewed at each Balance Sheet date and adjusted to reflect the current best estimates.
- (III) Insurance claims are accounted on the basis of claims admitted or expected to be admitted and to the extent that the amount recoverable can be measured reliably and it is reasonable to expect ultimate collection. Any subsequent change in the recoverability is provided for. Contingent Assets are not recognised.
- (IV) Contingent liability is a possible obligation that may arise from past events and its existence will be confirmed only by occurrence or non-occurrence of one or more uncertain future events not wholly within the control of the Company or it is not probable that an outflow of resources embodying economic benefits will be required to settle the obligation and the same are not recognised but disclosed in the financial statements.

### L. Intangible Asset

- (I) The costs of computer software acquired and its subsequent improvements are capitalised. Internally generated software is not capitalized and the expenditure is recognized in the Statement of Profit and Loss in the year in which the expenditure is incurred.
- (II) The useful lives of intangible assets are assessed as either finite or indefinite. Intangible Assets with finite lives are carried at cost less accumulated amortisation and impairment losses if any and are amortised over their estimated useful life based on straight-line method. The Company do not have any intangible assets with indefinite lives. The estimated useful lives of intangible assets with finite lives are assessed by the internal technical team as detailed below:

Nature of Intangible Assets	Useful Life Ranging from
Intangible Assets	6 – 10 Years

- (III) The intangible assets that are under development phase are carried at cost including related expenses and attributable interest, and are recognised as Intangible assets under development.
- (IV) The useful lives and methods of amortisation of intangible asset are reviewed at each reporting date and adjusted prospectively, if appropriate.

### M. Investment Properties

- (I) An investment in land or buildings both furnished and unfurnished, which are held for earning rentals or capital appreciation or both rather than for use in the production or supply of goods or services or for administrative purposes or sale in the ordinary course of business, are classified as investment properties.
- (II) Investment properties are stated at cost, net of accumulated depreciation and impairment loss, if any except freehold land, which is carried at cost.



- (III) The company identifies the significant parts of investment properties separately, which are required to be replaced at intervals. Such parts are depreciated separately based on their specific useful lives determined on best estimate basis upon technical advice.
- (IV) Depreciation on investment properties are calculated on straight-line method based on useful life of the significant parts as detailed below, that are different from the useful lives as indicated under Part C of Schedule II of the Companies Act, 2013:

Asset Type	Useful Life
Building Under Investment Properties	60 Years

(V) The residual values, useful lives and methods of depreciation of investment properties are reviewed at each reporting date and adjusted prospectively, if appropriate.

### N. Operating Segments

- (I) Operating segments are identified on the basis of nature and usage of products and reported in a manner consistent with the internal reporting provided to chief operating decision maker.
- (II) The company's business operation comprises of three operating segments viz., Surgical, Textile and Windmills

### O. Financial Instruments

(I) The Company initially determines the classification of financial assets and liabilities. After initial recognition, no re-classification is made for financial assets, which are categorised as equity instruments at FVTOCI, and financial assets / liabilities that are specifically designated as FVTPL. However, other financial assets are re-classifiable when there is a change in the business model of the Company.

### Fair Value Hedge

(II) Changes in the fair value of forwards contracts that are designated and qualify as fair value hedges are recognized in the income statement, together with the changes in the fair value of the hedged item that are attributable to the hedged risk. If the hedge no longer meets the criteria for hedge accounting, changes in the fair value of the hedged item attributable to the hedged risk are no longer recognized in the income statement.

When a hedged item in a fair value hedge is a firm commitment (or a component thereof) to acquire an asset or assume a liability, the initial carrying amount of the asset or the liability that results from the entity meeting the firm commitment is adjusted to include the cumulative change in the fair value of the hedged item that was recognised in the balance sheet, with a corresponding gain or loss recognized in Profit or Loss.

### P. Financial Assets

(I) Financial assets comprise of investments in equity, loans, trade receivables, cash and cash equivalents and other financial assets.

### Initial recognition and measurement

(II) All financial assets are recognised initially at fair value plus, in the case of financial assets not recorded at fair value through profit or loss (FVTPL), transaction costs that are attributable to the acquisition of the financial asset. However, Trade receivables that do not contain a significant financing component are measured at transaction price.



- (III) Where the fair value of a financial asset at initial recognition is different from its transaction price, the difference between the fair value and the transaction price is recognised as a gain or loss in the Statement of Profit and Loss at initial recognition if the fair value is determined through a quoted market price in an active market for an identical asset (i.e. level 1 input) or through a valuation technique that uses data from observable markets (i.e. level 2 input).
- (IV) In case the fair value is not determined using a level 1 or level 2 input as mentioned above, the difference between the fair value and transaction price is deferred appropriately and recognised as a gain or loss in the Statement of Profit and Loss only to the extent that such gain or loss arises due to a change in factor that market participants take into account when pricing the financial asset

### Subsequent measurement

- (V) For subsequent measurement, the Company classifies a financial asset in accordance with the below criteria:
  - (a) The Company's business model for managing the financial asset and,
  - (b) The contractual cash flow characteristics of the financial asset.

Based on the above criteria, the Company classifies its financial assets into the following categories:

Classification	Name of Financial Asset
Amortised cost	Trade receivables, Loans to subsidiaries, associates, employees and related parties, deposits, IPA receivable, interest receivable, unbilled revenue and other advances recoverable in cash
FVTOCI	Equity investments in companies (including compound financial instrument, which qualify as equity under Ind AS 32) other than Subsidiaries & Associates as an irrevocable option exercised at the time of initial recognition.
FVTPL	Forward exchange contracts.

(VI) Financial assets are measured at FVTPL except for those financial assets whose contractual terms give rise to cash flows on specified dates that represents solely payments of principal and interest thereon, are measured as detailed below depending on the business model:

Classification	Business Model
Amortised cost	The objective of the Company is to hold and collect the contractual cash flows till maturity. In other words, the Company do not intend to sell the instrument before its contractual maturity to realise its fair value changes
FVTOCI	The objective of the Company is to collect its contractual cash flows and selling financial assets

- (VII) The Company has accounted for its investments in subsidiaries and associates at cost.
- (VIII) For impairment purposes, significant financial assets are tested on individual basis at each reporting date. Other financial assets are assessed collectively in groups that share similar credit risk characteristics. Accordingly, the impairment testing is done on the following basis



Name of Financial Asset	Impairment testing methodology
Trade receivables	The Company uses simplified approach wherein Expected Credit Loss model (ECL) is applied. The ECL over lifetime of the assets are estimated by using a provision matrix which is based on historical loss rates reflecting current conditions and forecasts of future economic conditions which are grouped on the basis of similar credit characteristics such as nature of industry, customer segment, past due status and other factors that are relevant to estimate the expected cash loss from these assets
Other Financial assets	When the credit risk has not increased significantly, 12 month ECL is used to provide for impairment loss. When there is significant change in credit risk since initial recognition, the impairment is measured based on probability of default over the lifetime. If, in a subsequent period, credit quality of the instrument improves such that there is no longer a significant increase in credit risk since initial recognition, the entity reverts to recognising impairment loss allowance based on 12 month ECL.

### Q. Financial Liabilities

(I) Financial liabilities comprise of Borrowings, Trade payables, Lease Liabilities and other financial liabilities.

### Initial recognition and measurement

- (II) All financial liabilities are recognised initially at fair value minus, in the case of financial liabilities not recorded at fair value through profit or loss (FVTPL), transaction costs that are attributable to the acquisition of the financial liability.
- (III) Where the fair value of a financial liability at initial recognition is different from its transaction price, the difference between the fair value and the transaction price is recognised as a gain or loss in the Statement of Profit and Loss at initial recognition if the fair value is determined through a quoted market price in an active market for an identical asset (i.e. level 1 input) or through a valuation technique that uses data from observable markets (i.e. level 2 input).
- (IV) In case the fair value is not determined using a level 1 or level 2 input as mentioned above, the difference between the fair value and transaction price is deferred appropriately and recognised as a gain or loss in the Statement of Profit and Loss only to the extent that such gain or loss arises due to a change in factor that market participants take into account when pricing the financial liability.

### Subsequent measurement

- (V) All financial liabilities of the Company are subsequently measured at amortised cost using the effective interest method except for certain items like foreign exchange forward contracts that do not qualify for hedge accounting are measured at fair through profit or loss (FVTPL).
- (VI) Transaction cost of financial guarantee contracts that are directly attributable to the issuance of the guarantee are recognised initially as a liability at fair value. Subsequently, the liability is measured at the higher of the amount of loss allowance determined as per impairment requirements of Ind AS 109 and the amount recognised less cumulative amortization.

### R. Fair Value measurement

- (I) The fair value of an asset or a liability is measured using the assumptions that the market participants would use when pricing the asset or liability, assuming that the market participants act in the economic best interest.
- (II) All assets and liabilities for which fair value is measured and disclosed in the financial statements are categorised within fair value hierarchy based on the lowest level input that is significant to the fair value measurement as a whole. The fair value hierarchy is described as below:

Level 1: Unadjusted quoted prices in active markets for identical assets or liabilities

Level 2: Valuation techniques for which the lowest level inputs that are significant to the fair value measurement is directly or indirectly observable.

Level 3: Valuation techniques for which the lowest level inputs that are significant to the fair value measurement is unobservable.

- (III) For assets and liabilities that are recognised in the Balance sheet on a recurring basis, the company determines whether transfers have occurred between levels in the hierarchy by reassessing categorisation at the end of each reporting period (i.e) based on the lowest level input that is significant to the fair value measurement as a whole.
- (IV) For the purpose of fair value disclosures, the company has determined the classes of assets and liabilities based on the nature, characteristics and risks of the assets or liabilities and the level of the fair value hierarchy as explained above.

### S. Significant Estimates and Judgements

The preparation of the financial statements requires management to make judgements, estimates and assumptions that affect the reported amounts of revenues, expenses, assets and liabilities and the accompanying disclosures, and the disclosure of contingent liabilities. Actual results could vary from these estimates. The estimates and underlying assumptions are reviewed on an on-going basis. Revisions to accounting estimates are recognised in the period in which the estimate is revised if the revision effects only that period or in the period of the revision or future periods, if the revision affects both current and future years. Accordingly, the management has applied the following estimates / assumptions / judgements in preparation and presentation of financial statements:

### (I) Revenue Recognition

Significant management judgement is exercised in determining the transaction price and discounts to customer, which is based on market factors namely demand and supply. The Company offers credit period to customers for which there is no financing component.

### (II) Property, Plant and Equipment, Intangible Assets and Investment Properties

The residual values and estimated useful life of PPEs, Intangible Assets and Investment Properties are assessed by the technical team at each reporting date by taking into account the nature of asset, the estimated usage of the asset, the operating condition of the asset, past history of replacement and maintenance support. Upon review, the management accepts the assigned useful life and residual value for computation of depreciation/ amortisation. Also, management judgement is exercised for classifying the asset as investment properties or vice versa.



### (III) Current Taxes

Calculations of income taxes for the current period are done based on applicable tax laws under old tax regime and management's judgement by evaluating positions taken in tax returns and interpretations of relevant provisions of law and applicable judicial precedents.

The Company has not opted for new tax regime in view of the benefits available under existing tax regime.

### (IV) Deferred Tax Asset

Significant management judgement is exercised by reviewing the deferred tax assets at each reporting date to determine the amount of deferred tax assets that can be retained / recognised, based upon the likely timing and the level of future taxable profits together with future tax planning strategies.

### (V) Provisions

The timing of recognition requires application of judgement to existing facts and circumstances that may be subject to change. The litigations and claims to which the company is exposed are assessed by the management and in certain cases with the support of external experts. The amounts are determined by discounting the expected future cash flows at a pre-tax rate that reflects the current market assessments of the time value of money and the risks specific to the liability.

### (VI) Segment Reporting

Management judgement is exercised to aggregate two or more business segments as single operating segment, based on economic characteristics, products, production process and types of customer, which are similar in nature.

### (VII) Contingent Liabilities

Management judgement is exercised for estimating the possible outflow of resources, if any, in respect of contingencies / claims / litigations against the Company as it is not possible to predict the outcome of pending matters with accuracy.

### (VIII) Classification of Investment

Management judgement is exercised in determining the following criteria while making classification of investments:

- the intention of the Company to sell the investment immediately;
- the sale is highly probable;
- it is unlikely that significant change to the sale plan will be made and;
- that plan will not be withdrawn.

Based on this judgement, the investments are classified as "Investment held for sale", if all the above criteria are met and continue to classify the investment as "Non-current investment", if the above criteria are not met.

### (IX) Impairment of Trade receivables

The impairment for trade receivables are done based on assumptions about risk of default and expected loss rates. The assumptions, selection of inputs for calculation of impairment are based on management judgement considering the past history, market conditions and forward looking estimates at the end of each reporting date.

### (X) Impairment of Non-financial assets (PPE/Intangible Assets/Investment Properties)

The impairment of non-financial assets is determined based on estimation of recoverable amount of such assets. The assumptions used in computing the recoverable amount are based on management judgement considering the timing of future cash flows, discount rates and the risks specific to the asset.

### (XI) Impairment of Investments in Subsidiaries / Associates

Significant management judgement is exercised in determining whether the investment in subsidiaries / associates are impaired or not is on the basis of its nature of long term strategic investments and business projections.

### (XII) Defined Benefit Plans and Other long term benefits

The cost of the defined benefit plan and other long-term benefits, and the present value of such obligation are determined by the independent actuarial valuer. An actuarial valuation involves making various assumptions that may differ from actual developments in future. Management believes that the assumptions used by the actuary in determination of the discount rate, future salary increases, mortality rates and attrition rates are reasonable. Due to the complexities involved in the valuation and its long-term nature, this obligation is highly sensitive to changes in these assumptions. All assumptions are reviewed at each reporting date.

### (XIII) Determination of lease term of contracts as non-cancellable term

Significant management judgement is exercised in determining the lease term as noncancellable term of the lease, together with any periods covered by an option to extend the lease if it is reasonably certain to be exercised, or any periods covered by an option to terminate the lease, if it is reasonably certain not to be exercised, by considering all relevant factors that create an economic incentive for it to exercise either the renewal or termination.

### (XIV) Fair value measurement of financial instruments

When the fair values of financial assets and financial liabilities could not be measured based on quoted prices in active markets, management uses valuation techniques including the Discounted Cash Flow (DCF) model, to determine its fair value The inputs to these models are taken from observable markets where possible, but where this is not feasible, a degree of judgement is exercised in establishing fair values. Judgements include considerations of inputs such as liquidity risk, credit risk and volatility.

### (XV) Interests in other entities

Significant management judgement is exercised in determining the interests in other entities. The management believes that wherever there is a significant influence over certain companies belonging to its group, such companies are treated as Associate companies even though it holds less than 20% of the voting rights.

SURGICAL COTTON MILLS LIMITED

# NOTES TO SEPARATE FINANCIAL STATEMENTS

## Property, Plant & Equipment Note No. 6

(₹ in Lakhs)

			Gros	Gross Block			Depreciation	iation		Net Block	lock
		Ac of		Doduction	10 of	A = =+	For the	Deduc-	10 of	A = = +	A 0 04
Particulars	Year	beginning	inning Additions	/ Adjust-	the end	beginning	year (Refer to	tions/	the end	the end	beginning
		of the Year		ments	of the Year of the Year	of the Year	Note No. 42)	Adjust- ments	of the Year	of the Year of the Year of the Year	of the Year
Land - Free hold	2023-24	1,046.55	•	1.77	1,044.78	•	•	•	•	1,044.78	1,046.55
	2022-23	1,046.55			1,046.55	•	•		•	1,046.55	1,046.55
Land - Right of Use Assets	2023-24	372.93	60.95	•	433.88	7.54	3.98	•	11.52	422.36	365.39
	2022-23	372.93		•	372.93	3.77	3.77		7.54	365.39	369.16
Buildings	2023-24	6,619.18	262.88	•	6,882.06	2,145.04	232.68	•	2,377.72	4,504.34	4,474.14
	2022-23	6,475.84	143.34	•	6,619.18	1,929.32	215.72	•	2,145.04	4,474.14	4,546.52
Buildings- Right of Use Assets	2023-24	2,657.20	106.67	199.26	2,564.61	208.96	191.47	•	400.43	2,164.18	2,448.24
	2022-23	•	2,657.20	•	2,657.20	•	208.96	•	208.96	2,448.24	I
Plant and Machinery	2023-24	38,129.62	1,070.30	1,131.14	38,068.78	21,131.63	2,799.01	632.36	23,298.28	14,770.50	16,997.99
	2022-23	32,854.18	5,708.82	433.38	38,129.62	17,752.94	3,656.27	277.58	21,131.63	16,997.99	15,101.24
Electrical Machinery	2023-24	3,394.79	150.08	3.17	3,541.70	2,168.58	202.34	2.68	2,368.24	1,173.46	1,226.21
	2022-23	2,736.07	661.26	2.54	3,394.79	1,995.34	175.64	2.40	2,168.58	1,226.21	740.73
Furniture & Office Equipments	2023-24	647.55	116.38	•	763.93	322.24	93.27	-	415.51	348.42	325.31
	2022-23	381.79	266.05	0.29	647.55	263.11	59.31	0.18	322.24	325.31	118.68
Vehicles	2023-24	336.32	55.57	I	391.89	162.00	35.44	•	197.44	194.45	174.32
	2022-23	331.18	26.25	21.11	336.32	150.69	30.88	19.57	162.00	174.32	180.49
Total	2023-24	53,204.14	1,822.83	1,335.34	53,691.63	26,145.99	3,558.19	635.04	29,069.14	24,622.49	27,058.15
	2022-23	44,198.54	9,462.92	457.32	53,204.14	22,095.17	4,350.55	299.73	26,145.99	27,058.15	22,103.37
Other Disclosures.											

Other Disclosures: (a) Borrowings cost have been capitalised in Property, Plant and Equipment for current year - ₹ NIL (PY: ₹ 114.03 Lakhs/-).

All the expenses incurred upto commencement of commercial production pertaining to the Madeups project ("Taram") amounting to Nil (PY: ₹259.11) has been capitalized under Property, Plant and Equipment. All the Fixed Assets has been pledged as security for borrowings. The company has received a sum of ₹ 369.43 Lakhs<sup>-</sup> (PY: ₹ NIL) as capital subsidy. The subsidy has been directly credited against the carrying value of the respective plant and machinery.

All the title deeds of immovable properties are held in the name of the Company. The Company has not revalued its Property, Plant and Equipment since the Company has adopted cost model as its accounting policy to an entire class of Property, Plant and Equipment in accordance with Ind AS 16.

		(₹ in Lakhs)
Particulars	As at 31-03-2024	As at 31-03-2023
Note No. 7 Capital Work in Progress		
As at the beginning of the year	513.63	1,295.99
Add / (Less) : Additions during the year	1,539.39	8,744.14
Add / (Less) : Capitalized during the year	(1,822.83)	(9,526.50)
As at the end of the year	230.19	513.63

Additional Disclosures:

i) CWIP Ageing Schedule

Particulars	A	Mount in CWIF	P for a period of	
	<1 year	1-3 years	>3 years	Total
As at 31-03-2024	230.19	-	-	230.19
As at 31-03-2023	513.63	-	-	513.63

### Note No. 8

### Investment Property

Particulars	As at 31	-03-2024	As at 31	-03-2023
Building				
As at the Beginning of the Year	8.72		8.72	
Addition / Sale				
As at the end of the Year		8.72		8.72
Accumulated depreciation as at the beginning of the year	3.29		3.10	
Depreciation for the year	0.19		0.19	
Less : Accumulated depreciation as at the end of the year		3.48		3.2
Net Block		5.24		5.43
Total Investment Property		5.24		5.43
r Value of Investment Property	I	118.32		118

Additional Disclosures:

- i) The company owns a flat in Krishna Towers, Adyar, Chennai. The property is used by the company and not let-out. Apart from payment of property taxes, water tax and depreciation, the company has not incurred any additional expenditure towards maintenance of the flat.
- ii) The Company measured its Investment Properties at Cost in accordance with Ind AS 40.
- iii) The fair valuation of these investment property are determined by an internal technical team, who are specialists in valuing these types of investment properties by using the technic of quoted prices for similar assets in active markets or recent price of similar properties in less active markets and adjusted to reflect those differences. Since the valuation is done by internal technical team as at 31-03-2024 the fair value of investment property as disclosed above is not based on valuation by a register valuer as defined under rule 2 of Companies (Registered Valuers and Valuation) Rules, 2017.
- iv) The Company has no restrictions on the disposal of its investment properties and no contractual obligations to purchase, construct or develop investment properties or for repairs, maintenance and enhancements.



		(₹ in Lakhs)
Particulars	31-03-2024	31-03-2023
Note No. 9		
Goodwill		
Goodwill recognised pursuant to the scheme of amalgamation of Sri Harini Textiles Limted	1,882.38	1,882.38
Total	1,882.38	1,882.38

### Note No. 10

### Intangible Assets

			Gross I	Block			Depre	eciation		Net E	Block
Particulars	Year	As at beginning of the Year	Additions	Deduction / Adjust- ments	As at the end of the Year	As at beginning of the Year	For the year (Refer to Note No. 42)	Deduction / Adjust- ments	As at the end of the Year	As at the end of the Year	As at beginning of the Year
Intangible	2023-24	91.03	-	-	91.03	30.02	12.29	-	42.31	48.72	61.01
Assets	2022-23	27.45	63.58	-	91.03	25.62	4.40	-	30.02	61.01	1.83

Other Disclosures:

(a) Deductions / Adjustments represent intangible assets de-recognized from the financial statements since no future economic benefit is expected.



### Note No. 11

Investment in Associates					(₹ in Lakhs)
Name of the Company	Face Value ₹ per share	As at 31-03-2024 No. of Shares	As at 31-03-2023 No. of Shares	Amount	Amount
Quoted Investment - Fully paid up Equity Shares					
Associates					
The Ramco Cements Limited	1	33,13,175	33,13,175	18.16	18.16
Ramco Industries Limited	1	1,35,880	1,35,880	0.53	0.53
Rajapalayam Mills Limited	10	1,68,999	1,68,999	205.29	205.29
Ramco Systems Limited	10	12,739	12,739	12.15	12.15
Total Quoted Investments (A)				236.13	236.13
Unquoted Investment - Fully paid up Equity Shares					
Subsidiaries					
Madras Chipboard Limited	100	18,143	18,143	1,752.43	1,752.43
Taram Textiles LLC	USD 1000	1,407	1,291	1,780.96	1,372.07
Associates					
Sri Vishnu Shankar Mill Limited	10	11,200	11,200	1.68	1.68
Shri Harini Media limited	1	60,00,500	60,00,500	60.01	60.01
Total Unquoted Investments (B)				3,595.08	3,186.19
Investment in Preference Shares, Non Trade - Unquoted					
Shri Harini Media Limited- 9% Redeemable Preference shares	1	8,40,00,000	8,40,00,000	840.00	840.00
Total Investment in Preference Shares, Non Trade- Unquoted (C)				840.00	840.00
Aggregate Value of Total Investment (A+B+C)				4,671.21	4,262.32
Aggregate Value of:					
Quoted Investments - Cost (A)				236.13	236.13
Market Value				28,702.03	26,175.70
Unquoted Investments - Cost (B+C)				4,435.08	4,026.19
Total Quoted & Unquoted investments (A+B+	-C)			4,671.21	4,262.32

(₹ in Lakhs)



Additional Disclosures:

- 1) The Company has accounted for Investment in Subsidiary and Associates at cost. Refer to Note No. 48 for information on the Company's percentage of shareholding in the above associates.
- 2) The carrying amount of Investment in Subsidiary and Associates is tested for impairment in accordance with Ind AS 36. These investments are strategic and long term in nature. Hence considering the long term prospects, no impairment is considered necessary as at the reporting date.
- 3) During the year, the Company has made addition to its strategic investments of ₹ 408.89 lakh (116 units with face value of USD 1,000 per unit) (PY ₹ 1,372.07 Lakh (1,291 Unit with face value of USD 1,000 per units) in its wholly owned foreign subsidiary M/s. Taram Textiles, LLC.
- 4) On 1<sup>st</sup> February 2021, Shri Harini Media Limited on behalf of its Board have requested for term extension for another 10 Years of 8,40,00,000 9% Cumulative redeemable preference shares of ₹ 1/- each which was due for redemption on 29<sup>th</sup> of March 2024. The Board of Directors of The Ramaraju Surgical Cotton Mills Ltd have approved for amending the redemption period term of the preference shares by another 10 Years ie. redeemable on or before 29<sup>th</sup> March 2034.

### Note No. 12

### **Financial Assets**

### Other Investment (Designated At FVTOCI)

other investment (Designated Att V1001)					
Name of the Company	Face Value ₹ per share	As at 31-03-2024 No. of Shares	As at 31-03-2023 No. of Shares	As at 31-03-2024 Amount	As at 31-03-2023 Amount
Other Non-Current Investments, Non-Trade - Unquoted					
Ramco Industrial and Technology Services Limited	10	26,350	26,350	1.84	2.11
Ramco Windfarms Limited	1	6,16,000	6,16,000	6.16	6.16
Clean Max OPUS Private Limited	10	6,039	-	274.38	-
Green Infra Clean Wind generation Limited	10	29,61,000	-	296.10	-
Total Investments				578.48	8.27
Total Cost				578.48	8.27

Note:

During the year, the Company has made addition to its strategic investments of ₹ 570.48 lakh (29,67,039 units with face value of ₹ 10/- each ). A sum of ₹ 148.05 Lakhs has been paid towards subscription of 14,80,500 Equity shares of ₹10/- each of M/s. Green Infra Clean Wind Generation Limited and a sum of ₹ 274.38 Lakhs has been paid towards subscription of 6,039 Equity shares of ₹ 10/- each of M/s. Clean Max OPUS Private Limited.

### Other Financial Assets (Non Current)

As at 31-03-2024	
nsidered Good	isidered Good
th Electricity Board / Others 792.36	h Electricity Board / Others <b>792.36</b> 767.19
or securities subscription	r securities subscription 148.05
792.36	792.36 915.24
792.36	792.36



		(₹ in Lakhs)
Particulars	As at 31-03-2024	As at 31-03-2023
Note No. 14		
Other Non Current - Assets		
Unsecured and Considered Good		
Capital Advance	38.24	122.40
Total	38.24	122.40
Note No. 15		
Inventories (Valued at lower of cost or net realisable value)		
Raw Materials	6,478.59	8,135.84
Work-in-Progress	1,292.83	1,092.72
Finished goods	2,584.76	2,901.24
Stores and Spares	386.24	344.04
Total	10,742.42	12,473.84

Additional Disclosures:

i) The total carrying amount of inventories as at reporting date has been pledged as security for Borrowings.

(ii) The mode of valuation of inventories has been stated in the Note No. 5A.

(iii) Raw materials stock value is after making provision for mark to market on Cotton stock of ₹ 6.80 Lakhs as at 31-03-2024 (PY : Nil).

### Note No. 16

### **Trade Receivables**

Unsecured and Considered Good	5,426.66	4,592.85
Total	5,426.66	4,592.85

Additional Disclosures:

a) Trade receivables are non-interest bearing.

- b) Trade receivables are neither due from directors or other officers of the Company either severally or jointly with any other person, nor any trade or other receivables are due from firms or private companies respectively in which any director is a partner, a director or a member.
- c) The total carrying amount of trade receivables has been pledged as security for borrowings.
- d) Refer Note No.51 for information about risk profile of Trade Receivables.
- e) Additional regulatory information as required under Companies Act, 2013 / Indian Accounting Standards.



### Trade Receivables Ageing Schedule as at 31.03.2024

(₹ in Lakhs)

	Outstanding for the following periods from the due date of payment as at 31-03-2024						ate of
Particulars	Not Due	Less than 6 months	6 months to 1 year	1 - 2 years	2 - 3 years	> 3 years	Total
(i) Undisputed Trade receivables - considered good	5020.75	337.35	6.47	62.09	-	-	5,426.66
<ul> <li>(ii) Undisputed Trade Receivables – which have significant increase in credit risk</li> </ul>	-	-	-	-	-	-	-
(iii) Undisputed Trade Receivables – credit impaired	-	-	-	-	-	-	-
(iv) Disputed Trade Receivables – considered good	-	-	-	-	-	-	-
<ul> <li>(v) Disputed Trade Receivables – which have significant increase in credit risk</li> </ul>	-	-	-	-	-	-	-
(vi) Disputed Trade Receivables – credit impaired	-	-	-	-	-	-	-
Total	5020.75	337.35	6.47	62.09	-	-	5,426.66

### Trade Receivables Ageing Schedule as at 31.03.2023

	Outstanding for the following periods from the due date of payment as at 31-03-2023						ate of
Particulars	Not Due	Less than 6 months	6 months to 1 year	1 - 2 years	2 - 3 years	> 3 years	Total
(i) Undisputed Trade receivables - considered good	107.51	3582.61	23.72	879.01	-	-	4,592.85
<ul> <li>(ii) Undisputed Trade Receivables – which have significant increase in credit risk</li> </ul>	-	-	-	-	-	-	-
(iii) Undisputed Trade Receivables - credit impaired	-	-	-	-	-	-	-
(iv) Disputed Trade Receivables – considered good	-	-	-	-	-	-	-
<ul> <li>(v) Disputed Trade Receivables – which have significant increase in credit risk</li> </ul>	-	-	-	-	-	-	-
(vi) Disputed Trade Receivables - credit impaired	-	-	-	-	-	-	-
Total	107.51	3582.61	23.72	879.01	-	-	4,592.85

Particulars	As at 31-03-2024	As at 31-03-2023
Note No. 17		
Cash and Cash Equivalents		
Cash on hand	2.13	2.40
Balance with bank- In Current Account	3,747.17	13.24
In Deposit Account for Margin Money	21.30	2.52
Total	3,770.60	18.16

Additional Disclosures:

a) The above balance with bank - In Current Account ₹ 3747.17 Lakhs include proceeds received through rights issue of ₹ 3707.14 in Lakhs.



		(₹ in Lakhs)
Particulars	As at 31-03-2024	As at 31-03-2023
Note No. 18		
Bank Balance Other than Cash And Cash Equivalents		
Earmarked balances with Banks for Unclaimed Dividend	4.63	6.07
Total	4.63	6.07
Note No. 19		
Other Financial Assets (Current)		
Government Grants Receivable	39.28	39.28
Export Incentives Receivable	256.17	116.35
Security Deposit	11.68	11.68
Total	307.13	167.31
Note No. 20		
Current Tax Assets (Net)		
Current Tax Assets (Net)	119.28	67.09
Note No. 21		
Other Current Assets		
Unsecured, Considered Good		
Advance to Suppliers / Others	573.11	192.55
Tax Credit and Refund due	513.52	974.07
Accrued Income	409.00	372.75
Prepaid Expenses	352.78	309.35
Other Current Assets	43.80	67.67
Total	1,892.21	1,916.39



		(₹ in Lakhs)
Particulars	As at 31-03-2024	As at 31-03-2023
Note No. 22		
Equity Share Capital		
Authorised		
1,00,00,000 Equity Shares of ₹ 10/- each (PY: 1,00,00,000 Equity Shares of ₹ 10/- each)	1,000.00	1,000.00
Issued, Subscribed and fully paid-up		
58,15,127 Equity Shares of ₹ 10/- each (PY: 39,97,900 Equity Shares of ₹ 10/- each)	581.51	399.79

### a. Reconciliation of the number of shares outstanding

THE RAMARAJU

SURGICAL COTTON

Particulars	As at 31	As at 31.03.2024		As at 31.03.2023		
Fanculars	No. of Shares Amount		No. of Shares	Amount		
Number of shares at the beginning	39,97,900	399.79	39,97,900	399.79		
Add: Shares allotted pursuant to Rights issue	18,17,227	181.72	-	-		
Number of Shares at the end	58,15,127	581.51	39,97,900	399.79		

### b. Term / Rights / Restrictions attached to Equity Shares

The company has one class of equity shares having a face value of ₹ 10/- each. Each Shareholder is eligible for one vote per share held. The company declares and pays dividend in Indian Rupees. In the event of liquidation of the company, the equity shareholders will be entitled to receive remaining assets of the company, after distribution of all preferential amounts. The distribution will be in proportion to the number of equity shares held by the shareholders.

### c. List of Shareholders holding more than 5 percent in the Company

	As at 31	As at 31.03.2024		As at 31.03.2023		
Particulars	No. of Shares	% of holding	No. of Shares	% of holding		
Smt. Nalina Ramalakshmi	27,48,961	47.27	15,50,796	38.79		
Shri. N.R.K. Ramkumar Raja & Shri. N.R.K. Ramkumar Raja HUF	3,76,944	6.48	2,26,060	5.65		



### d. Shareholders holding of Promoters as at 31.03.2024

S. No.	Name of the Promoters	No. of Shares	% of total shares	% Change during the year
1.	Smt. Nalina Ramalakshmi	27,48,961	47.27%	8.48%
2.	Shri. N.R.K. Ram Kumar Raja & S hri. N.R.K. Ram Kumar Raja HUF	3,76,944	6.48%	0.83%
3.	Smt Saradha Deepa	13,869	0.24%	-
4.	Smt. R. Sudarsanam	14,702	0.25%	-
5.	Shri. P.R.Venketrama Raja	8,843	0.15%	-
6.	M/s Rajapalayam Mills Limited	5,818	0.10%	-
7.	Smt. B.Srisandhya Raju	4,945	0.09%	-
8.	M/s Sri Vishnu Shankar Mill Limited	3,200	0.06%	-
9.	Smt. P.V. Nirmala	581	0.01%	-
	Total	31,77,863	54.65%	9.31%

### Shareholders holding of Promoters as at 31-03-2023

S. No.	Name of the Promoters	No. of Shares	% of total shares	% Change during the year
1.	Smt. Nalina Ramalakshmi	15,50,796	38.79%	-
2.	Shri. N.R.K. Ram Kumar Raja & Shri. N.R.K. Ram Kumar Raja HUF	2,26,060	5.65%	-
3.	Smt Saradha Deepa	9,536	0.24%	-
4.	Smt. R. Sudarsanam	10,108	0.25%	-
5.	Shri. P.R.Venketrama Raja	6,080	0.15%	-
6.	M/s Rajapalayam Mills Limited	4,000	0.10%	-
7.	Smt. B.Srisandhya Raju	3,400	0.09%	-
8.	M/s Sri Vishnu Shankar Mill Limited	2,200	0.06%	-
9.	Smt. P.V. Nirmala	400	0.01%	-
	Total	18,12,580	45.34%	

SP	THE RAMARAJU
7200	THE RAMARAJU SURGICAL COTTON MILLS LIMITED

		(₹ in Lakhs)
Particulars	As at 31-03-2024	As at 31-03-2023
Note No. 23		
Other Equity		
Capital Reserve		
Balance as per last financial statement	17.63	17.63
Securities Premium		
Balance as per last financial statement	743.92	743.92
Add : Security Premium on Rights issue	3,525.42	-
Less : Right issue Expenses	(51.97)	-
Total	4,217.37	743.92

Additional Disclosures:

Securities Premium was credited when shares are issued at a Premium. The Company can use this reserve to issue bonus shares, to provide for preliminary expenses, the commission paid or discount allowed and expenses related to any issue of shares of the Company.

### **General Reserve**

Balance as per last financial statement	9,844.92	9,844.92
Total	9,844.92	9,844.92

Additional Disclosures:

The general reserve is used from time to time to transfer profits from retained profits. There is no policy of regular transfer.

### **Retained Earnings**

Balance as Per Last Financial Statement	(1,934.81)	1,197.05
Add/(Less): Profit for the year	(3,742.58)	(3,057.76)
Add/(Less):Transfer from FVTOCI Reserve	-	-
Add/(Less):Transfer from OCI	(26.70)	(34.63)
Sub-Total	(5,704.09)	(1,895.34)
Balances Available for Appropriations		
Add/(Less): Appropriations	-	-
Add/(Less): Dividend distribution to Shareholders	(19.99)	(39.47)
Total	(5,724.08)	(1,934.81)

Additional Disclosures:

Represents that portion of the net income of the Company that has been retained by the Company.

Note: The Board of Directors have not recommended any Dividend for the year 2023-24 (PY: 0.50/- per share).

		(₹ in Lakhs)
Particulars	As at 31-03-2024	As at 31-03-2023
FVTOCI Reserve		
Balance as per last financial statement	(0.53)	3.30
Add/(Less): Profit for the year	-	-
Add: Other Comprehensive Income for the year	(0.26)	(3.83)
Less: Transfer to Retained Earnings	-	-
Total	(0.79)	0.53
Additional Disclosures:	<u>_</u>	

Fair Value through Other Comprehensive Income Reserve represents the balance in equity for items to be accounted in Other Comprehensive Income (OCI). The Company has opted to recognise the changes in the fair value of certain investments in equity instruments and remeasurement of defined benefit obligations in OCI. The Company transfers amounts from this reserve to Retained Earnings in case of actuarial loss / gain and in case of fair value recognised.

Total Other Equity	8,355.05	8,671.13
Note No. 24		
Borrowings (Non Current)		
Secured		
Term Loan from Banks	3,247.10	5,326.61
Working Capital Term Loan from Banks	15,429.34	11,185.30
Unsecured		
Working Capital Term Loan from Banks	1,384.11	2,650.99
Loans and Advances from Related Parties	950.00	950.00
Total	21,010.55	20,112.90

Additional Disclosures

a) Term Loans from Banks - Secured

Existing Term Loan from Indian Bank - 1 are secured by pari-passu 1st charge on the entire fixed assets and pari-passu second charge on current assets of the Company carry interest rate linked to MCLR which stood at 9.05% p.a as at the reporting date. Term Loans from Indian Bank – 2 and ICICI Bank are secured by pari-passu 1st charge on moveable fixed assets and pari-passu second charge on current assets of the Company carry interest rate linked to MCLR which stood at 8.85% and 9.60% p.a respectively as at the reporting date.

b) Working Capital Term Loans from Banks - Secured

Existing Working Capital Term Loans from

- i) Canara Bank is secured by pari-passu 1st charge on Current assets of the Company
- ii) ECLGS from RBL Bank is secured by pari-passu second charge on moveable fixed assets and current assets of the Company.
- iii) Loans from IDBI Bank and Karur Vysya Bank are secured by pari-passu 1st charge on moveable fixed assets and pari-passu second charge on current assets of the Company carry interest rate linked to MCLR which stood at 8.65% p.a, 9.25% p.a, 9.10% p.a and 8.75% p.a respectively as at the reporting date.



(₹	in	Lakhs)
----	----	--------

		(
Particulars	As at	As at
	31-03-2024	31-03-2023

Additional Working Capital Term Loans in FY 2023-24 from Karur Vysya Bank is secured by pledge of Equity Shares of Ms. Ramco Cements Limited held as investments by the Company to the extent coverage of 1.0X i.e. ₹ 35 Crore and Loan from Indian Bank is secured by pari-passu 1st charge on moveable fixed assets and pari-passu second charge on current assets of the Company carry interest rate linked to MCLR which stood at 9.00% p.a and 9.15% p.a respectively as at the reporting date.

c) Unsecured Working Capital Term Loan

Unsecured Working Capital Term Loan under Emergency Credit Line Guarantee (ECLGS) from Federal Bank is availed as unsecured and covered under 100% Government Guarantee carry interest rate linked to Repo Rate which stood at 8.90% p.a as at the reporting date.

d) Unsecured Working Capital Term Loan of ₹ 950.00 Lakhs from related parties I.e. Rajapalayam Mills Ltd carry interest at 9.25% p.a as at the reporting date.

The Company has used the borrowings from banks and financial institutions for the specific purpose for which it was taken as at the reporting date.

Registration, Modification and Satisfaction of charges relating to the year under review had been filed with ROC within the time prescribed time or within the extended time requiring the payment of additional fees.

- e) Refer Note No.51 for information about risk profile of borrowings under Financial Risk Management.
- f) The interest rates are reset on overnight / monthly / yearly basis. The term loans are repayable in equal monthly / quarterly / half yearly instalments at various dates and the year wise repayment is as follows:

Repayment Due		
2024-25	-	5,981.86
2025-26	5,808.67	4,801.06
2026-27	5,502.56	5,536.49
2027-28	4,650.64	3,468.94
2028-29	2,305.44	324.55
2029-30	1,394.44	-
2030-31	1,348.80	-
Total	21,010.55	20,112.90

### Note No. 25

Lease Liabilities (Non-Curre
------------------------------

Lease Liability (Refer Note No.52)	1,918.17	2,034.08
Total	1,918.17	2,034.08



		(₹ in Lakhs)
Particulars	As at 31-03-2024	As at 31-03-2023
Note No. 26		
Provisions (Non Current)		
Provision for Employee benefits	97.94	88.97
Total	97.94	88.97

### Note No. 27

### Deferred Tax Assets (Net)

Particulars	As on 01-04-2023	Credit Utilized/ Reversed	Recognition in P&L Account	As on 31-03-2024
Tax Impact on difference book base and tax base of assets	2,811.95	-	319.03	3,130.98
Tax Impact on Leases	(81.98)	-	(34.21)	(116.19)
Tax effect on unabsorbed depreciation and business losses under income tax Act, 1961	(1,172.10)	-	(1,266.56)	(2,438.66)
Tax Effect on Provision for Bonus and Leave encashment	(89.90)	-	(18.09)	(107.99)
Unused tax credits (i.e.) MAT Credit Entitlement	(2,155.73)	414.89	-	(1,740.84)
Others	(16.82)	-	50.54	33.72
Total	(704.58)	414.89	(949.29)	(1,238.98)

Particulars	As on 01-04-2022	Credit Utilized/ Reversed	Recognition in P&L Account	As on 31-03-2023
Tax Impact on difference book base and tax base of assets	2,998.03	-	(186.08)	2,811.95
Tax Impact on Leases	-	-	(81.98)	(81.98)
Tax effect on unabsorbed depreciation and business losses under Income Tax Act, 1961	(379.22)	-	(792.88)	(1,172.10)
Tax Effect on Provision for Bonus and Leave encashment	(105.37)	-	15.47	(89.90)
Unused tax credits (i.e.) MAT Credit Entitlement	(2,663.23)	507.50		(2,155.73)
Others	(10.17)		(6.65)	(16.82)
Total	(159.96)	507.50	(1,052.12)	(704.58)



		(₹ in Lakhs)
Particulars	As at 31-03-2024	As at 31-03-2023
Reconciliation of Deferred tax Assets (Net)		
Balance at the beginning of the year	(704.58)	(159.96)
Deferred Tax Expenses during the year recognised in the statement of profit and loss	(949.29)	(1,052.12)
MAT Credit withdrawn / (recognised) in Profit and Loss	414.89	507.50
Balance at the end of the year	(1,238.98)	(704.58)
Components of Tax Expenses		
(i) Profit and Loss Section		
Current Tax		
Current Income Tax Charge	-	-
Current Tax adjustments of earlier years	(82.50)	(5.81)
Deferred Tax		
Relating to the temporary differences	(949.29)	(1,052.12)
MAT Credit recognition	414.89	507.50
Deferred Tax adjustments of earlier years	-	-
(ii) Other Comprehensive Income Section		
Charged in Other Comprehensive Income	-	-
(iii) Total Tax Expenses recognised in Statement of Profit and Loss (i) + (ii)	(616.90)	(550.43)
Reconciliation of the Income tax provision to the amount computed by applying the statutory Income tax rate to the Income before taxes is summarised below:		
Accounting Profit before tax (including OCI)	(4,386.44)	(3,646.65)
Corporate Tax Rate%	34.94 %	29.12 %
Computed Tax Expense	Nil	Nil
Increase/(Reduction) in taxes on account of :		
Tax adjustments of earlier years	(82.50)	(5.81)
Non-deductible expenses	-	-
Change in Tax rate		
Income exempt / eligible for deduction under chapter VI-A	-	-
MAT Credit Recognition / Utilization	-	-
Additional allowances / deductions for tax purposes	-	-
Tax Expenses related to Capital Gains		
(A)	(82.50)	(5.81)



		(₹ in Lakhs)
Particulars	As at 31-03-2024	As at 31-03-2023
Income Tax under MAT		
Accounting Profit before tax (including OCI)	(4,386.44)	(3,646.65)
Corporate Tax Rate %	17.47 %	17.47 %
Computed Tax Expense	Nil	Nil
Increase/(Reduction) in taxes on account of :		
Tax adjustments of earlier years	-	-
Non-deductible expenses	-	-
Income exempt / eligible for deduction under chapter VI-A	-	-
Additional allowances / deductions for tax purposes	-	-
(B)	-	
Tax Expenses recognised in the Statement of Profit and Loss Higher of A & B Above		

Additional Disclosures:

i) A new Section 115BAA in the Income Tax Act, 1961, vide the Taxation Laws (Amendment) Ordinance 2019, is introduced providing domestic companies a non-reversible option to pay corporate tax at reduced rates effective 01-04-2019 subject to certain conditions. Since new tax regime are not beneficial in view of various deductions, exemptions and MAT Credit Entitlement available under existing tax regime, the Company has not adopted new tax rates for the year and continue to adopt tax rates under existing tax regime. Accordingly, the Company has recognised deferred tax at the existing rates.

### Note No. 28

Other Non Current Liabilities		
Deferred Government Grants	14.51	15.96
Deferred Lease Income	57.69	-
Total	72.20	15.96

Additional Disclosures:

(i) Industrial Promotion Assistance (IPA) provided by Department of Industries, Government of Andhra Pradesh towards creation of infrastructure facilities is recognised as 'Grant Income' over the useful life of the underlying PPE.

A.	THE RAMARAJU SURGICAL COTTON MILLS LIMITED
1000	MILLS LIMITED

		(₹ in Lakhs)
Particulars	As at 31-03-2024	As at 31-03-2023
Note No. 29		
Current Borrowings		
Secured		
Loan from Banks	12,627.93	11,906.66
Current Maturities of Long Term Borrowings	4,378.98	3,340.25
	17,006.91	15,246.91
Unsecured		
Loan / Repayable on Demand from Banks	1,503.02	2,485.67
Current Maturities of Long Term Borrowings	1,320.55	1,259.38
Loans and Advances from Related Parties [Refer to Note No. 48(b)(i)]	705.87	649.33
	3,529.44	4,394.38
Total	20,536.35	19,641.29

Additional Disclosures:

- a) Short term Borrowings from banks (other than Current maturities of Long term Borrowings & Unsecured Loan from Banks) are secured by way of pari passu first charge on the current assets of the Company and second charge on the fixed and moveable assets of the Company.
- b) Loan from Banks carry interest rate for cash credit from 8.95% to 9.50% p.a. Short term borrowings from 6.25% to 8.25% p.a.
- c) The quarterly returns or statements filed by the Company with the banks or financial institutions are in agreement with the books of accounts.
- d) The Company has used the borrowings from banks and financial institutions for the specific purpose for which it was taken as at the reporting date.
- e) Refer Note No.51 for information about risk profile of borrowings under Financial Risk Management.

### Note No. 30

### Lease Liabilities (Current)

Lease Liability (Refer Note No.52)	115.91	103.49
Total	115.91	103.49



		(₹ in Lakhs)
Particulars	As at 31-03-2024	As at 31-03-2023
Note No. 31		
Trade Payables		
(i) Total outstanding dues of micro enterprises and small enterprises	66.47	316.22
(ii) Total outstanding dues of creditors other than micro enterprises and small enterprises	1,479.30	1,285.75
Total	1,545.77	1,601.97
Additional Disclosures:		

Additional Disclosures:

a) Disclosures as required under Micro, Small and Medium Enterprises Development Act, 2006

Disclosures as required under Micro, Small and Medium Enterprises Development Act, 2006 The categorization of supplier as MSME registered under The Micro, Small and Medium Enterprises Development Act, 2006, has been determined based on the information available with the company as at the reporting date. The disclosures as per the requirement of the Act are furnished as below:

<ul> <li>a. (i) The principal amount remaining unpaid to any supplier at the end of the financial year included in Trade payables</li> </ul>	66.47	316.22
(ii) The interest due on the above	-	-
<ul> <li>b. The amount of interest paid by the buyer in terms of section 16 of the Act</li> </ul>	-	-
<ul> <li>c. The amount of the payment made to the supplier beyond the appointed day during the financial year</li> </ul>	-	-
<ul> <li>d. The amount of interest accrued and remaining unpaid at the end of financial year</li> </ul>	-	-
<ul> <li>The amount of interest due and payable for the period of delay in making payment but without adding the interest specified under this Act</li> </ul>	-	-

### b) Trade Payables Ageing Schedule as at 31.03.2024

Particulars		Outst	-		g periods fro at 31-03-2024	m the due da 4	ate of
		Not Due	< 1 Year	1 - 2 years	2 - 3 years	> 3 years	Total
(i)	MSME	66.47	-	-	-	-	66.47
(ii)	Others	1,164.04	297.55	13.44	0.15	4.12	1,479.30
(iii)	Disputed dues - MSME	-	-	-	-	-	-
(iv)	Disputed dues - Others	-	-	-	-	-	-
(v)	Unbilled dues	-	-	-	-	-	-
Tot	1,230.51 297.55 13.44 0.15 4.12 1,54				1,545.77		



### b) Trade Payables Ageing Schedule as at 31.03.2023

(₹ in Lakhs)

	Particulars	Outstanding for the following periods from the due date of payment as at 31-03-2023						
		Not Due	< 1 Year	1 - 2 years	2 - 3 years	> 3 years	Total	
(i)	MSME	316.22	-	-	-	-	316.22	
(ii)	Others	945.73	333.33	1.15	1.33	4.21	1,285.75	
(iii)	Disputed dues - MSME	-	-	-	-	-	-	
(iv)	Disputed dues - Others	-	-	-	-	-	-	
(v)	Unbilled dues	-	-	-	-	-	-	
Tot	al	1,261.95	333.33	1.15	1.33	4.21	1,601.97	

c) Refer to Note No 51 information about risk profile of Trade payables under Financial Risk Management and Ageing schedule.

Particulars	As at	As at 31-03-2023	
	31-03-2024		
Note No. 32			
Other Financial Liabilities			
Unclaimed Dividends	4.63	6.07	
Ramaraju Memorial Fund	462.63	462.62	
Liabilities for Other Finance	155.38	114.19	
Statutory Liabilities Payable	342.83	325.00	
Advance / Trade deposit received from Customer	146.20	53.68	
Total	1,111.67	961.56	

Additional Disclosures:

a) Unclaimed Dividends represent amount not due for transfer to IEPF.

Note No. 33		
Other Current Liabilities		
Other Current Payables	639.55	756.83
Total	639.55	756.83
Note No. 34		
Provisions (Current)		
Provision for Employee Benefits	386.55	387.15
Total	386.55	387.15
Additional Disalagurage		

Additional Disclosures:

a) The Company provides for expenses towards compensated absences provided to its employees. The expense is recognized at the present value of the amount payable determined based on an independent external actuarial valuation as at the Balance Sheet date, using Projected Unit Credit method.



				(₹ in Lakhs)
		For the		For the
Particulars		year ended 31-03-2024		year ended 31-03-2023
Note No. 35				
Revenue From Operations				
Sale of Products				
Textiles	28,741.84		34,584.21	
Surgical Dressings	5,617.21		5,517.78	
Waste Sales	429.52		752.56	
		34,788.57		40,854.55
Other operating Revenues				
Export Incentive	358.70		204.50	
Job Work Charges Received	135.88	494.58	114.81	319.31
Total		35,283.15		41,173.86
Additional Disclosures:				
a) The Company's Revenue from sale of proc	ducts is recognise	d upon transfer	of control of suc	ch products to
the customer at a point in time.	-			
b) Disaggregation of Income				
Gross Revenue		37,811.99		43,454.56
Add / (Less) : Discounts		(294.38)		(326.92)
Add / (Less) : GST		(2,234.46)		(1,953.78)
Net Revenue		35,283.15		41,173.86
Note No. 36				
Other Income				
Interest Receipt				
Rent Receipts		245.88		233.45
Exchange Gain on Foreign Currency		245.88 0.70		233.45 0.12
Transactions (Net)				
Transactions (Net) Dividend Income		0.70		
		0.70 234.24		0.12
Dividend Income		0.70 234.24 69.31		0.12 - 102.44
Dividend Income Government Grants Profit on Sale of Property , Plant and		0.70 234.24 69.31 1.45		0.12 - 102.44 1.45



Particulars         year ended 31-03-2024         year ended 31-03-2024           Note No. 37					(₹ in Lakhs)
31-03-2024         31-03-2024           Note No. 37         Cost of Materials Consumed           Cost of Materials Consumed         19,514.36         24,502.7           Total         19,514.36         24,502.7           Note No. 38         24,502.7         24,502.7           Note No. 38         19,514.36         24,502.7           Purchase of Stock-in-Trade         1,700.77         1,111.7           Note No. 38         1,700.77         1,111.7           Note No. 39         1,700.77         1,111.7           Note No. 39         Changes in Inventories of Finished Goods and Work-In-Progress         90pening stock           Finished Goods         2,901.24         2,576.15           Process Stock         1,092.72         1,568.42           Closing Stock         1,092.72         3,993.96           Finished Goods         2,584.76         2,901.24           Process Stock         1,292.83         3,877.59         1,092.72         3,993.96					For the
Note No. 37         Cost of Materials Consumed         19,514.36         24,502.7           Cost of Materials Consumed         19,514.36         24,502.7           Total         19,514.36         24,502.7           Note No. 38         24,502.7         24,502.7           Purchase of Stock-in-Trade         1,700.77         1,111.74           Purchase of Stock-in-Trade         1,700.77         1,111.74           Note No. 39         1,700.77         1,111.74           Note No. 39         Changes in Inventories of Finished Goods and Work-In-Progress         2,576.15           Opening stock         1,092.72         1,568.42           Finished Goods         2,5901.24         2,576.15           Process Stock         1,092.72         1,568.42           Process Stock         1,292.83         3,877.59         1,092.72         3,993.96	Particulars				year ended
Cost of Materials Consumed         19,514.36         24,502.7           Cost of Materials Consumed         19,514.36         24,502.7           Total         19,514.36         24,502.7           Note No. 38         Purchase of Stock-in-Trade         24,502.7           Purchase of Stock-in-Trade         1,700.77         1,111.74           Purchase of Stock-in-Trade         1,700.77         1,111.74           Note No. 39         1,700.77         1,111.74           Note No. 39         Changes in Inventories of Finished Goods and Work-In-Progress         2,901.24           Opening stock         1,092.72         1,568.42           Finished Goods         2,901.24         2,576.15           Process Stock         1,092.72         3,993.96           Closing Stock         2,901.24         2,901.24           Finished Goods         2,584.76         2,901.24           Process Stock         1,292.83         3,877.59         1,092.72         3,993.96			31-03-2024		31-03-2023
Cost of Materials Consumed       19,514.36       24,502.7         Total       19,514.36       24,502.7         Note No. 38       24,502.7         Purchase of Stock-in-Trade       1,700.77       1,111.74         Purchase of Stock-in-Trade       1,700.77       1,111.74         Total       1,700.77       1,111.74         Note No. 39       1,700.77       1,111.74         Note No. 39       2,576.15       1,011.74         Changes in Inventories of Finished Goods and Work-In-Progress       2,576.15       1,568.42         Opening stock       1,092.72       1,568.42       4,144.57         Closing Stock       1,092.72       3,993.96       4,144.57         Finished Goods       2,584.76       2,901.24       2,901.24         Process Stock       1,292.83       3,877.59       1,092.72       3,993.96	Note No. 37				
Total       19,514.36       24,502.7         Note No. 38       Purchase of Stock-in-Trade       7         Purchase of Stock-in-Trade       1,700.77       1,111.73         Total       1,700.77       1,111.73         Note No. 39       1,700.77       1,111.73         Changes in Inventories of Finished Goods and Work-In-Progress       2,901.24       2,576.15         Process Stock       1,092.72       1,568.42         Closing Stock       3,993.96       4,144.57         Finished Goods       2,584.76       2,901.24         Process Stock       1,292.83       3,877.59       1,092.72       3,993.96	Cost of Materials Consumed				
Note No. 38         Image: Mark State St	Cost of Materials Consumed		19,514.36		24,502.71
Purchase of Stock-in-Trade         1,700.77         1,111.74           Purchase of Stock-in-Trade         1,700.77         1,111.74           Total         1,700.77         1,111.74           Note No. 39         1,700.77         1,111.74           Changes in Inventories of Finished Goods and Work-In-Progress         0         1           Opening stock         2,901.24         2,576.15           Process Stock         1,092.72         1,568.42           Glosing Stock         3,993.96         4,144.57           Finished Goods         2,584.76         2,901.24           Process Stock         1,292.83         3,877.59         1,092.72         3,993.96	Total		19,514.36		24,502.71
Purchase of Stock-in-Trade         1,700.77         1,111.74           Purchase of Stock-in-Trade         1,700.77         1,111.74           Total         1,700.77         1,111.74           Note No. 39         1,700.77         1,111.74           Changes in Inventories of Finished Goods and Work-In-Progress         0         1           Opening stock         2,901.24         2,576.15           Process Stock         1,092.72         1,568.42           Glosing Stock         3,993.96         4,144.57           Finished Goods         2,584.76         2,901.24           Process Stock         1,292.83         3,877.59         1,092.72         3,993.96					
Purchase of Stock-in-Trade       1,700.77       1,111.74         Total       1,700.77       1,111.74         Note No. 39       1,111.74       1,111.74         Changes in Inventories of Finished Goods and Work-In-Progress       2,901.24       2,576.15         Opening stock       1,092.72       1,568.42         Finished Goods       2,584.76       2,901.24         Process Stock       1,292.83       3,877.59         Process Stock       1,292.83       3,877.59	Note No. 38				
Total       1,700.77       1,111.74         Note No. 39       Changes in Inventories of Finished Goods and Work-In-Progress       9         Opening stock       2,901.24       2,576.15         Finished Goods       2,901.24       2,576.15         Process Stock       1,092.72       1,568.42         Glosing Stock       3,993.96       4,144.57         Finished Goods       2,584.76       2,901.24         Process Stock       1,292.83       3,877.59       1,092.72       3,993.94	Purchase of Stock-in-Trade				
Note No. 39         Changes in Inventories of Finished Goods and Work-In-Progress         2,901.24         2,576.15           Opening stock         1,092.72         1,568.42         4,144.57           Finished Goods         2,584.76         2,901.24         2,576.15           Closing Stock         1,092.72         1,568.42         4,144.57           Finished Goods         2,584.76         2,901.24         4,144.57           Process Stock         1,292.83         3,877.59         1,092.72         3,993.96	Purchase of Stock-in-Trade		1,700.77		1,111.75
Note No. 39         Changes in Inventories of Finished Goods and Work-In-Progress         2,901.24         2,576.15           Opening stock         1,092.72         1,568.42         4,144.57           Finished Goods         2,584.76         2,901.24         2,576.15           Closing Stock         1,092.72         1,568.42         4,144.57           Finished Goods         2,584.76         2,901.24         4,144.57           Process Stock         1,292.83         3,877.59         1,092.72         3,993.96	Total		1,700.77		1,111.75
Changes in Inventories of Finished Goods and Work-In-Progress         Opening stock         Finished Goods       2,901.24       2,576.15         Process Stock       1,092.72       1,568.42         Glosing Stock       3,993.96       4,144.57         Finished Goods       2,584.76       2,901.24         Process Stock       1,292.83       3,877.59         1,092.72       3,993.96       3,993.96					
Work-In-Progress           Opening stock           Finished Goods         2,901.24         2,576.15           Process Stock         1,092.72         1,568.42           3,993.96         4,144.5           Closing Stock         2,584.76         2,901.24           Finished Goods         2,584.76         2,901.24           Process Stock         1,292.83         3,877.59         1,092.72         3,993.94	Note No. 39				
Finished Goods       2,901.24       2,576.15         Process Stock       1,092.72       1,568.42         3,993.96       4,144.5         Closing Stock       2,584.76       2,901.24         Finished Goods       2,584.76       2,901.24         Process Stock       1,292.83       3,877.59       1,092.72       3,993.96		k			
Process Stock       1,092.72       1,568.42         3,993.96       4,144.5         Closing Stock       2,584.76       2,901.24         Finished Goods       2,584.76       2,901.24         Process Stock       1,292.83       3,877.59       1,092.72       3,993.90	Opening stock				
3,993.96       4,144.5         Closing Stock       2,584.76       2,901.24         Process Stock       1,292.83       3,877.59       1,092.72       3,993.96	Finished Goods	2,901.24		2,576.15	
Closing Stock         2,584.76         2,901.24           Finished Goods         1,292.83         3,877.59         1,092.72         3,993.90	Process Stock	1,092.72		1,568.42	
Finished Goods       2,584.76       2,901.24         Process Stock       1,292.83       3,877.59       1,092.72       3,993.90			3,993.96		4,144.57
Process Stock <b>1,292.83 3,877.59</b> 1,092.72 3,993.90	Closing Stock				
	Finished Goods	2,584.76		2,901.24	
Net (Increase) / Decrease in Stock         116.37         150.6	Process Stock	1,292.83	3,877.59	1,092.72	3,993.96
· · ·	Net (Increase) / Decrease in Stock		116.37		150.61



				(₹ in Lakhs)
Particulars		For the year ended 31-03-2024		For the year ended 31-03-2023
Note No. 40				
Employee Benefit Expenses				
For Employees other than Directors				
Salaries, Wages and Bonus	4,199.77		3,836.84	
Contribution to Provident and Other Funds	417.30		378.00	
Staff and Labour Welfare & Training Expenses	355.50		314.30	
		4,972.57		4,529.14
For Managing Directors				
Managing Directors Remuneration	240.00		240.00	
Contribution to Provident and Other Funds (MD)	12.42		12.42	
Sitting Fees (MD)	3.10		2.55	
		255.52		254.97
Total		5,228.09		4,784.11

Additional Disclosures:

- (a) Amount recognised in Other Comprehensive Income represent remeasurement losses on defined benefit obligations i.e Gratuity fund, recognised in OCI.
- (b) Refer Note No.46 for disclosures pertaining to defined contribution plan and defined benefit obligations under Ind AS 19.

### Note No. 41

Finance Cost		
Interest on Debts and Borrowings	3,453.14	2,569.96
Exchange differences on Foreign Currency Borrowings regarded as on adjustment to Borrowing Cost	21.87	382.77
Interest Expenses on Lease Liabilities (Refer Note No.52)	256.51	267.60
Total	3,731.52	3,220.33

Additional Disclosures:

- (a) Interest on Debt & Borrowings represent interest calculated using the effective interest rate method.
- (b) Refer Note No.51 for information about Interest rate risk exposure under Financial Risk Management.
- (c) The above Finance Costs is net of transfer to Capital Work in Progress portion of ₹ Nil Lakhs (PY: ₹ 114.03) attributable to the qualifying assets.



		(₹ in Lakhs)
	For t	he For the
Particulars	year ende	-
	31-03-20	<b>24</b> 31-03-2023
Note No. 42		
Depreciation and Amortization Expenses		
Depreciation of Plant, Property and	3,558.	<b>19</b> 4,350.55
Equipment (Refer Note No.6)	0,000.	4,000.00
Depreciation on Investment Properties (Refer	0.	<b>19</b> 0.19
Note No.8)	•	
Amortization of Intangible assets (Refer Note	12.	<b>29</b> 4.40
No.10)		
Total	3,570.	<b>67</b> 4,355.14
Additional Disclosures:		
a) The estimation of useful life of Property, Plan	t and Equipment has been	provided under Note No. 4D.
Note No. 43		
Other Expenses		
Manufacturing Expenses		
Power and Fuel	2,740.46	2,864.38

Production Consumables	321.44		412.16	
Packing Materials Consumption	501.98		610.79	
Job work Charges Paid	115.85		212.01	
Repairs to Buildings	90.58		56.80	
Repairs to Plant and Machinery	559.23		611.24	
Repairs - General	642.79	_	640.10	
		4,972.33		5,407.48
Establishment Expenses				
Rates and Taxes	87.61		105.04	
Postage and Telephone	31.91		27.84	
Printing and Stationery	24.85		15.93	
Travelling Expenses	111.74		80.79	
Vehicle Maintenance	104.71		106.48	
Insurance	169.43		150.69	
Directors Sitting Fees	14.20		15.19	
Rent	14.20		9.24	



				(₹ in Lakhs)
		For the		For the
Particulars		year ended 31-03-2024		year ended 31-03-2023
Audit Fees and Legal Expenses	73.51		50.84	
Corporate Social Responsibility Expenses	4.59		26.78	
Advertisement	22.31		19.67	
Bank Charges	92.02		52.34	
Miscellaneous Expenses	131.08		101.14	
		882.16		761.97
Selling Expenses				
Sales Commission	188.86		306.77	
Export Expenses	182.34		315.90	
Other Selling Expenses	233.67		243.14	
		604.87		865.81
Total		6,459.36		7,035.26
Additional Disclosures:				
(a) The details of CSR Expenditure are furnish	ned in Note 54(h)			
(b) Audit Fees & Expenses				
Statutory Auditors				
Statutory Audit Fee		3.00		2.50
Other Certification Fee		4.45		2.74
Reimbursement of Expenses		0.50		0.08
Tax Auditors				
Tax Audit Fees		1.25		1.00
Cost Auditors				
Cost Audit Fee		1.60		1.50
Secretarial Auditors				
Secretarial Audit Fee		0.45		0.45
Other Certification Fee		1.45		0.29
Reimbursement of Expenses		0.09		-
Total		12.79		8.56



		( <b>₹ In Lakhs)</b>
Particulars	As at 31-03-2024	As at 31-03-2023
Note No. 44		
Contingent Liabilities		
Guarantees given by the bankers on behalf of company	168.84	142.52
Demands / Claims not acknowledged as Debts in respect of matters in appeals relating to – TNVAT	NIL	NIL
i. In respect of Electricity matters, Appeals / Writ petition are pending with TNE various matters for which no provision has been made in the books of acco Lakhs (PY: ₹ 159.49 Lakhs). In view of the various case laws decided in favo opinion of the management, there may not be any tax liability on this matter.	unts to the exte	ent of ₹ 159.49
Note No.45		
Financial Guarantee		
Particulars		
Financial Guarantee given to Bank to avail loan facility by related parties (Refer Note No. 48)		
M/s. Taram Textiles, LLC	4,400.00	NIL
Actual amount of loan outstanding against above Financial Guarantee		
M/s. Taram Textiles, LLC	1,025.50	NIL
Note No. 46		
As per Ind AS 19, the disclosures pertaining to "Employee Benefits" are given b	elow:	
Defined Contribution Plan:		
Employer's Contribution to Provident Fund	255.65	243.99
Employer's Contribution to Superannuation Trust Fund	18.15	20.83
Defined Benefit Plan – Gratuity		

The Gratuity payable to employees is based on the employee's service and last drawn salary at the time of leaving the services of the Company and is in accordance with the rules of the Company read with Payment of Gratuity Act 1972. This is a defined benefit plan in nature. The Company makes annual contributions to "The Ramaraju Surgical Cotton Mills Limited Employees Gratuity Fund" administered by the Trustees and managed by LIC of India, based on the Actuarial Valuation by an Independent external actuary as at the Balance Sheet date using Projected Unit Credit method. The Company has the exposure of actuarial risk such as adverse salary growth, change in demography experience, inadequate return on underlying plan assets. This may result in an increase in cost of providing these benefits to employees in future. Since the benefits are lump sum in nature, the plan is not subject to any longevity risks.

### DISCLOSURES FORMING PART OF SEPARATE FINANCIAL STATEMENTS



		( <b>₹ In Lakhs)</b>
Particulars	As at 31-03-2024	As at 31-03-2023
Details of the post retirement gratuity plan (Funded) are as follows:		
Movements in the present value of define benefit obligation:		
Opening defined Benefit Obligation	699.17	629.18
Current Service Cost	58.91	50.53
Past Service Cost	NIL	NIL
Interest Cost	48.06	44.28
Actuarial (Gain) / Loss	27.91	30.21
Benefits paid	(-)67.00	(-)55.03
Closing Defined Benefit obligation	767.05	699.17
Movement in the present value of plan assets:		
Opening Fair Value of Plan Assets	740.82	631.67
Expected Return on Plan Assets	55.69	48.87
Actuarial Gain / (Loss)	(-)1.78	(-)4.43
Employer Contribution	128.12	119.74
Benefits Paid	(-)67.00	(-)55.03
Closing Fair Value of Plan Assets	855.85	740.82
The amount included in the Statement of Financial position arising from respect of its defined benefit plans:	n the entity's	obligation in
Present value of obligation	767.05	699.17
Fair value of plan assets	855.85	740.82
Present value of Funded defined obligation	(-) 88.80	(-) 41.65
Cost of defined benefit plan:		
Current Service Cost	58.91	50.53
Interest Cost	(-) 7.63	(-) 4.59
Past Service Cost	NIL	NIL
Net Cost Recognized statement in the Income Statement	51.28	45.94
Expected return on plan assets (To the extent it does not represent an adjustment to Interest Cost)	1.78	4.43
Actuarial (Gain) / Loss	27.91	30.24
Net Cost recognized in the Other Comprehensive Income	29.67	34.67



### DISCLOSURES FORMING PART OF SEPARATE FINANCIAL STATEMENTS

Particulars	As at	<b>A</b> .
		As at
	31-03-2024	31-03-2023
Major Categories of Plan Assets:		
GOI Securities	NIL	NIL
Funds with LIC	851.67	737.20
Others	4.18	3.63
Total	855.85	740.83
Actuarial Assumptions:		
Discount rate P.A.	6.97%	7.22%
Rate of escalation in salary P.A.	5.00%	5.00%
Attrition rate	0.50%	0.50%
Estimate of Expected Benefit payments:		
Year 1	26.17	20.03
Year 2	89.04	78.29
Year 3	73.24	63.41
Year 4	76.50	74.11
Year 5	78.00	72.23
Next 5 Years	296.84	299.26
Quantitative Sensitivity Analysis for Significant Assumptions:		
0.50% Increase in Discount Rate	63.19	55.43
0.50% Decrease in Discount Rate	71.72	62.73
0.50% Increase in Salary Growth Rate	71.81	62.81
0.50% Decrease in Salary Growth Rate	63.08	55.32

The above sensitivity analysis is based on a change in an assumption while holding all other assumptions constant. When calculating the sensitivity of the defined benefit obligation as significant actuarial assumptions source material (Projected unit credit method) has been applied as when calculating the defined benefit obligation recognized with in the Balance Sheet.

### Details of Leave encashment plan (Unfunded) are as follows:

### Movement in the present value of defined benefit Obligation:

Opening defined Benefit Obligation	95.51	88.38
Current Service Cost	28.58	17.54
Interest Cost	6.40	5.78
Actuarial (Gain) / Loss	(-) 18.94	3.45
Benefits paid	(-) 13.61	(-) 19.64
Closing defined Benefit obligation	97.94	95.51

### DISCLOSURES FORMING PART OF SEPARATE FINANCIAL STATEMENTS



		( <b>₹ In Lakhs)</b>
Particulars	As at 31-03-2024	As at 31-03-2023
Movement in the present value of plan assets:		
Opening fair value of plan assets	NIL	NIL
Expected return on plan assets	NIL	NIL
Actuarial Gain / (Loss)	NIL	NIL
Employer Contribution	13.61	11.83
Benefits paid	(-) 13.61	(-) 11.83
Closing fair value of plan assets	NIL	NIL
Actual Return of plan assets:		
Expected return of plan assets	NIL	NIL
Actuarial Gain / (Loss) on plan assets	NIL	NIL
Actual return on plan assets	NIL	NIL
The amount included in the Statement of Financial position arising from respect of its define benefit plans:	n the entity's	obligation in
Fair value of plan assets	NIL	NIL
Present value of obligation	97.94	95.51
Present value of Funded define obligation	97.94	95.51
Cost of defined benefit Plan:		
Current Service Cost	28.58	17.54
Interest Cost	6.40	5.78
Actuarial (Gain) / Loss	(-)18.94	3.45
Net Cost recognized in the Income Statement	16.04	26.77
Major Categories of Plan Assets:		
GOI Securities	NIL	NIL
Funds with LIC	NIL	NIL
Bank balance	NIL	NIL
Total	NIL	NIL
Actuarial Assumptions:		
Discount rate p.a	6.97%	7.22%
Rate of escalation in salary p.a	5.00%	5.00%
Attrition rate	0.05%	0.50%



		( <b>₹ In Lakhs)</b>	
Particulars	As at 31-03-2024	As at 31-03-2023	
Estimate of Expected Benefit payments			
Year 1	2.73	2.26	
Year 2	6.35	9.90	
Year 3	7.86	3.06	
Year 4	11.88	9.18	
Year 5	6.33	14.21	
Next 5 Years	29.31	31.19	
Quantitative Sensitivity Analysis for Significant Assumptions			
0.50% Increase in Discount Rate	25.43	28.47	
0.50% Decrease in Discount Rate	28.38	31.89	
0.50% Increase in Salary Growth Rate	28.41	31.93	
0.50% Decrease in Salary Growth Rate	25.39	28.41	

The above sensitivity analysis is based on a change in an assumption while holding all other assumptions constant. When calculating the sensitivity of the defined benefit obligation as significant actuarial assumptions the same method (Projected unit credit method) has been applied as when calculating the defined benefit obligation recognized with in the Balance Sheet.

### Note No. 47

Earnings per Share		
Net Profit after tax (₹ in Lakhs) (A)	(3,769.54)	(3,096.22)
Weighted average number of Equity shares [In Lakhs] (B)	40.18	39.98
Nominal value per equity share (in ₹)	10.00	10.00
Basic & Diluted Earnings per share (A)/(B) (in ₹)	(93.82)	(77.45)

### Reconciliation of Weighted average number of Equity Shares

Particulars			
No. of Shares at the beginning of the year	Α	39.98	39.98
Equity Shares allotted pursuant to Right issue on 28th March 2024	В	18.17	NIL
Weighted average number of Equity Shares [(A) + (B/366*4)]	С	40.18	39.98



#### (₹ In Lakhs)

Particulars	As at 31-03-2024	As at 31-03-2023

# Note No. 48

#### **Related Party Transactions**

Information on names of Related parties and nature of Relationship as required by Ind AS 24 on Related party disclosures for the year ended 31<sup>st</sup> March 2024:

#### i. Subsidiary Company

Name of the Company	Country of	% of Shareholding as at		
Name of the Company	Incorporation	31-03-2024	31-03-2023	
M/s. Madras Chipboard Limited	India	75.01	75.01	
M/s. Taram Textiles LLC	USA	100.00	100.00	
Name of the Step Down Subsidiary				
M/s. Taram Textiles Online, INC.,	USA	70.02	70.02	

#### ii. Associate Companies

Name of the Company	Country of	% of Shareholding as at	
Name of the Company	Incorporation	31-03-2024	31-03-2023
M/s. The Ramco Cements Limited	India	1.40	1.40
M/s. Ramco Industries Limited	India	0.16	0.16
M/s. Ramco Systems Limited	India	0.04	0.04
M/s. Rajapalayam Mills Limited	India	1.83	1.83
M/s. Sri Vishnu Shankar Mill Limited	India	0.75	0.75
M/s. Shri Harini Media Limited	India	2.65	2.65

#### iii. Key Managerial Personnel (including Directors under the Companies Act, 2013)

Name of the Key Managerial Personnel	Designation
Shri P.R. Venketrama Raja	Chairman
Smt Nalina Ramalakshmi	Managing Director
Shri N.R.K. Ramkumar Raja	Managing Director
Shri S. Sarathy Subburaj	Nominee Director
Shri N.K. Shrikantan Raja	Non-Executive Director
Justice Shri P.P.S. Janarthana Raja	Independent Director
Shri V. Santhanaraman	Independent Director
Shri P.J. Ramkumar Rajha	Independent Director
Shri P.A.S Alaghar Raja	Independent Director
Shri P.A. Ramasubramania Raja	Independent Director
Shri N. Vijay Gopal	Chief Financial Officer
Shri P Muthukumar**	Company Secretary

\* Appointed w.e.f. 24-05-2023 \*\* Appointed w.e.f. 12-08-2023



#### (**₹ In Lakhs)**

#### Particulars

As at As at 31-03-2024 31-03-2023

#### iv. Relatives of Key Managerial Personnel

Name of the Relative of KMP	Relationship
Smt. R. Sudarsanam	Mother of Shri. P.R.Venketrama Raja
Smt. Saradha Deepa	Sister of Shri. P.R. Venketrama Raja
Smt. P.V. Nirmala	Spouse of Shri P.R. Venketrama Raja
Shri. Abhinav Ramasubramaniam Raja	Son of Shri P.R. Venketrama Raja
Smt. B. Sri Sandhya Raju	Daughter of Shri P.R. Venketrama Raja
Shri N.K. Ramasuwamy Raja	Brother of Shri N.R.K. Ramkumar Raja
Shri N.R.K. Venkatesh Raja	Brother of Shri N.R.K. Ramkumar Raja
Smt. P.S. Ramani Devi	Sister of Shri N.R.K. Ramkumar Raja
Smt. N.S. Gitalakshmi	Spouse of Shri N.K. Shrikantan Raja
N.R.K Ramkumar Raja (HUF)	N.R.K Ramkumar Raja, Karta for HUF
N.K. Srikantan Raja (HUF)	N.K Srikantan Raja, Karta for HUF

#### v. Companies over which KMP/Relatives of KMP exercise significant influence

- M/s. Sandhya Spinning Mill Limited M/s. Rajapalayam Textile Limited M/s. Ramco Windfarms Limited M/s. N.R.K. Infra System Private Limited M/s. Tirupathi Yarntex Spinners Pvt Ltd M/s. Vinvent Chemilab Private Limited
- M/s. Digvijai Polytex Private Limited
- M/s. Sri Yannarkay Servicers Limited

#### vi. Employee Benefit Funds where control exists

The Ramaraju Surgical Cotton Mills Limited Officers' Superannuation Trust Fund The Ramaraju Surgical Cotton Mills Limited Employees' Gratuity Fund

#### vii. Other entities over which there is a significant influence

- M/s. P.A.C.R. Sethuramammal Charity Trust
- M/s. P.A.C. Ramasamy Raja Centenary Trust
- M/s. N.R.K. Distribution Services
- M/s. Gowrihouse Metal Works LLP
- Smt. Lingammal Ramaraju Shastra Prathishta Trust
- P.A.C. Ramasamy Raja Education Charity Trust



			(₹ in Lakhs)
	Name of the Related Party	2023-24	2022-23
outstar	sure in respect of Related Party Transactions (excluding Reiml nding balances including commitments as at the reporting date:		the year and
	ansactions during the year at Arm's length basis or its equivale	ent	
i.	Goods Supplied / Services rendered Associates		
	M/s. Rajapalayam Mills Limited	812.87	970.10
	M/s. Ramco Industries Limited	134.19	NIL
	M/s. The Ramco Cements Limited	NIL	0.33
	M/s. Sri Vishnu Shankar Mill Limited	602.23	413.88
	Goods Supplied / Services rendered Subsidiaries		
	M/s. Taram Textiles, LLC	2,663.50	582.39
	M/s. Taram Textiles Online, INC	211.61	282.23
	Reimbursement of Expenses		
	M/s. Taram Textiles, LLC	26.35	40.80
	Guarantee Commission		
	M/s. Taram Textiles, LLC	22.94	NIL
	Companies over which KMP / Relative of KMP exercise signi	ficant Influence	
	M/s. Sandhya Spinning Mill Limited	218.08	665.16
	M/s. Rajapalayam Textile Limited	130.31	2.38
	M/s. Digvijai Polytex Private Limited	0.32	0.21
	Other Entities over which there is a significant influence		
	M/s. Gowrihouse Metal Works LLP	4.78	0.25
ii.	Cost of Goods & Services purchased/availed Subsidiaries		
	M/s. Madras Chipboard Limited	104.11	79.88
	Associates		
	M/s. The Ramco Cements Limited	7.29	14.58
	M/s. Ramco Industries Limited	675.08	865.56
	M/s. Ramco Systems Limited	20.62	21.49
	M/s. Rajapalayam Mills Limited	1,019.26	687.88
	M/s. Sri Vishnu Shankar Mill Limited	407.41	891.93
	M/s. Shri Harini Media Limited	71.83	64.08



\_

# DISCLOSURES FORMING PART OF SEPARATE FINANCIAL STATEMENTS

			(₹ in Lakhs)
	Name of the Related Party	2023-24	2022-23
	Companies over which KMP / Relative of KMP exercise signification	nt Influence	
	M/s. Ramco Windfarms Limited	208.08	289.33
	M/s. Sandhya Spinning Mill Limited	622.36	765.62
	M/s. Rajapalayam Textile Limited	628.26	471.05
	M/s. N.R.K. Infra Systems Private Limited	7.06	7.98
	M/s. Vinvent Chemilab Private Limited	4.17	4.05
	M/s. Tirupathi Yarntex Spinners Pvt Ltd	19.73	364.71
	Other entities over which there is a significant influence		
	M/s. P.A.C.R. Sethuramammal Charity Trust	53.64	35.02
	M/s. P.A.C. Ramasamy Raja Centenary Trust	8.98	8.73
	M/s. N.R.K. Distribution Services	102.09	102.94
	M/s. Gowrihouse Metal Works LLP	0.04	0.30
	Relative of KMP exercise significant Influence		
	Smt. N.S. Gitalakshmi	0.11	0.16
iii.	Purchase of Right Issues		
	Associates		
	M/s. Rajapalayam Mills Limited	NIL	64.10
iv.	Leasing Arrangements – Rent Paid		
	Subsidiaries		
	M/s. Madras Chipboard Limited	424.80	360.00
	Associates		
	M/s. Rajapalayam Mills Limited	68.55	NIL
	Key Managerial Personnel		
	Smt. Nalina Ramalakshmi	0.79	0.72
v.	Share of Enterprise Agreement License Systems for Microsoft Products - Paid		
	Associates		
	M/s. The Ramco Cements Limited	20.39	19.78

\_



			(₹ in Lakhs)
	Name of the Related Party	2023-24	2022-23
vi.	Dividend Paid		
	Key Managerial Personnel		
	Shri. P.R. Venketrama Raja	0.03	0.05
	Smt. Nalina Ramalakshmi	7.75	15.19
	Shri. N.R.K. Ramkumar Raja	1.07	2.12
	Shri. P.A Ramasubramania Raja	0.01	Nil
	Associates		
	M/s. Rajapalayam Mills Limited	0.02	0.04
	M/s. Sri Vishnu Shankar Mill Limited	0.01	0.02
	Relatives of Key Managerial Personnel		
	Smt. R. Sudarsanam	0.05	0.09
	Smt. Saradha Deepa	0.05	0.09
	Shri. N.K. Ramasuwami Raja	0.06	0.12
	Shri. N.K. Shrikantan Raja	0.02	0.12
	Shri. N.R.K. Venkatesh Raja	0.10	0.20
	Smt. P.S. Ramani Devi	0.07	0.13
	Shri. N R K Ramkumar Raja HUF	0.23	0.46
	Shri. N.K. Shrikantan Raja HUF	0.04	0.08
	Companies over which KMP / Relative of KMP exercise significant Influence		
	M/s. Sri Yannarkay Servicers Limited	0.02	NIL
vii.	Leasing Arrangements - Rent Received		
	Associates		
	M/s. Rajapalayam Mills Limited	68.42	NIL
viii.	Corporate Guarantee availed		
	M/s. Ramco Industries Limited	NIL	4,629.00
ix.	Dividend Received Associates		
	M/s. The Ramco Cements Limited	66.26	99.39
	M/s. Ramco Industries Limited	1.36	1.35
	M/s. Rajapalayam Mills Limited	1.69	1.57
	M/s. Vishnu Shankar Mill Limited	NIL	0.11



\_

# DISCLOSURES FORMING PART OF SEPARATE FINANCIAL STATEMENTS

			(₹ in Lakhs)
	Name of the Related Party	2023-24	2022-23
х.	Right Issue Amount Received		
	Key Managerial Personnel		
	Shri P.R. Venketrama Raja	5.64	NIL
	Smt Nalina Ramalakshmi	2,444.26	NIL
	Shri N.R.K. Ramkumar Raja	240.30	NIL
	Shri N.K. Shrikantan Raja	3.34	NIL
	Associate Companies		
	M/s. Rajapalayam Mills Limited	3.71	NIL
	M/s. Sri Vishnu Shankar Mill Limited	2.04	NIL
	Relatives of Key Managerial Personnel		
	Smt. R. Sudarsanam	9.37	NIL
	Smt. Saradha Deepa	8.71	NIL
	Smt. P.V.Nirmala	0.37	NIL
	Smt. B. Sri Sandhya Raju	3.15	NIL
	Shri. N.R.K. Venketesh Raja	0.10	NIL
	Smt. N.S. Gitalakshmi	0.03	NIL
	Companies over which KMP / Relative of KMP exercise significant Influence		
	Sri Yannarkay Servicers Limited	45.77	NIL
xi.	Interest Paid / (Received)		
	Key Managerial Personnel		
	Smt. Nalina Ramalakshmi	109.35	43.10
	Shri. N.R.K. Ramkumar Raja	7.00	3.78
	Associates		
	M/s Rajapalayam Mills Limited	88.12	87.88



			(₹ in Lakhs)
	Name of the Related Party	2023-24	2022-23
xii.	Director's Sitting Fees		
	Shri. P.R. Venketrama Raja	1.65	1.30
	Smt. Nalina Ramalakshmi	1.15	1.20
	Shri. N.R.K. Ramkumar Raja	1.95	1.35
	Shri. N.K. Shrikantan Raja	3.15	2.70
	Shri. P.J. Alaga Raja	NIL	2.20
	Justice Shri. P.P.S. Janarthana Raja	1.95	1.90
	Shri. V. Santhanaraman	1.95	2.25
	Shri. P.J. Ramkumar Rajha	3.30	2.70
	Shri S. Sarathy Subburaj	1.00	0.80
	Shri P.A.S Alaghar Raja	2.25	1.35
	Shri P.A. Ramasubramania Raja	1.35	NIL
xiii.	Remuneration to Key Managerial Personnel (Other than Sitting F	ees)	
	Smt. Nalina Ramalakshmi, Managing Director	126.21	126.21
	Shri. N.R.K. Ramkumar Raja, Managing Director	126.21	126.21
	Shri. N. Vijay Gopal, Chief Financial Officer	85.01	85.81
	Shri. Walter Vasanth, Company Secretary	NIL	14.18
	Shri. P.Muthukumar, Company Secretary	9.95	NIL
(iv.	Contribution to Superannuation Trust Fund / Gratuity Fund		
	Other entities over which there is a significant influence		
	The Ramaraju Surgical Cotton Mills Limited Officers' Superannuation Trust Fund	18.15	20.83
	The Ramaraju Surgical Cotton Mills Limited Employees Gratuity Fund	125.00	100.00
(V.	Maximum amount of loans and advance/ (borrowings) outstanding during the year		
	Key Managerial Personnel		
	Smt. Nalina Ramalakshmi	(4,078.87)	(943.83)
	Shri. N.R.K. Ramkumar Raja	(179.50)	(80.50)
	Associates		
	M/s Rajapalayam Mills Limited	(950.00)	(950.00)



		(₹ in Lakhs)
Name of the Related Party	2023-24	2022-23
a. CSR Donation Given:		
Other Entities over which there is a significant influence Smt. Lingammal Ramaraju Sastra Prathista Trust	1.00	13.87
b. Outstanding balance including commitments		
i. Borrowings:		
Key Managerial Personnel		
Smt. Nalina Ramalakshmi	(631.87)	(590.83)
Shri. N.R.K. Ramkumar Raja	(74.00)	(58.50)
Associates		
M/s Rajapalayam Mills Limited	(950.00)	(950.00)
ii. Security deposit Paid by virtue of Joint Ownership of shares	with APGPC	L
Associates		
M/s. The Ramco Cements Limited	11.50	11.50
iii. Outstanding balance on supply of goods / services Subsidia	aries	
M/s. Taram Textiles, LLC	2,007.24	275.40
M/s. Taram Textiles Online, INC	NIL	280.19
Other entities over which there is a significant influence		
M/s. P.A.C. Ramasamy Raja Centenary Trust	0.17	NIL
iv. Outstanding Balance on Guarantee Commission	••••	
M/s. Taram Textiles, LLC	22.94	NIL
<ul> <li>v. Financial Guarantee given to Bank to avail loan facility by related parties</li> </ul>		
M/s. Taram Textiles, LLC	4,400.00	NIL
W/S. Taram Textues, LLO	4,400.00	
Actual amount of loan outstanding against above Financial Guarantee		
M/s. Taram Textiles, LLC	1,025.50	NIL
	1,020.00	INIL

c. Disclosure of Key Managerial Personnel compensation in total and for each of the following categories:

Particulars	31-03-2024	31-03-2023
Short-Term Benefits (1)	330.64	332.48
Defined Contribution Plan (2)	16.74	18.01
Defined Benefit Plan / Other Long-Term Benefits (3)	NIL	NIL
Total	347.38	350.49

- 1. It includes bonus, sitting fees, and value of perquisites.
- 2. It includes contribution to Provident fund and Superannuation fund.
- 3. As the liability for gratuity and compensated absences are provided on actuarial basis for the Company as a whole, amounts accrued pertaining to key managerial personnel are not included above.

(₹ in Lakhs)

#### Note No. 49

#### **Disclosure of Fair value measurements**

The fair values of financial assets and liabilities are determined at the amount at which the instrument could be exchanged in a current transaction between willing parties, other than in a forced or liquidation sale. Fair value of cash and short-term deposits, trade and other short term receivables, trade payables, other current liabilities, short term loans from banks and other financial instruments approximate their carrying amounts largely due to their short term maturities of these instruments.

Financial Instruments by category

Particulars	Amortised Cost	FVTPL	FVTOCI	Carrying Amount	Fair Value
As at 31-03-2024					
Financial Assets					
Investments In Preference Shares	840.00	-	-	840.00	840.00
Other Investments	-	-	578.48	578.48	578.48
Trade Receivables	5,426.66	-	-	5,426.66	5,426.66
Cash and Cash Equivalents	3,770.60	-	-	3,770.60	3,770.60
Bank Balance other than Cash and Cash Equivalents	4.63	-	-	4.63	4.63
Other Financial Assets	307.13	-	-	307.13	307.13
Financial Liabilities					
Borrowings	41,546.90	-	-	41,546.90	41,546.90
Trade Payables	1,545.77	-	-	1,545.77	1,545.77
Other Financial Liabilities	1,111.67	-	-	1,111.67	1,111.67

Particulars	Amortised Cost	FVTPL	FVTOCI	Carrying Amount	Fair Value
As at 31-03-2023					
Financial Assets					
Investments In Preference Shares	840.00	-	-	840.00	840.00
Other Investments	-	-	8.27	8.27	8.27
Trade Receivables	4,592.85	-	-	4,592.85	4,592.85
Cash and Cash Equivalents	18.16	-	-	18.16	18.16
Bank Balance other than Cash and Cash Equivalents	6.07	-	-	6.07	6.07
Other Financial Assets	167.31	-	-	167.31	167.31
Financial Liabilities					
Borrowings	39,754.19	-	-	39,754.19	39,754.19
Trade Payables	1,601.97	-	-	1,601.97	1,601.97
Other Financial Liabilities	961.56	-	-	961.56	961.56



#### Fair value hierarchy

The Company uses the following hierarchy for determining and disclosing the fair value of financial instruments by valuation technique:

Level 1 : Quoted (Unadjusted) prices in active markets for identical assets or liabilities.

Level 2 : Other techniques for which all inputs which have a significant effect on the recorded fair value are observable, either directly or indirectly.

Level 3 : Techniques which use inputs that have a significant effect on the recorded fair value that are not based on observable market data.

The details of financial instruments that are measured at fair value on recurring basis are given below:

(₹ in Lakhs)

Particulars	Level 1	Level 2	Level 3	Total		
Financial Instruments at FVTOCI						
Investment in unlisted securities						
As at 31-03-2024	-	-	578.48	578.48		
As at 31-03-2023	-	-	8.27	8.27		
Financial Instruments at FVTPL						
As at 31-03-2024	-	-	-	-		
As at 31-03-2023	-	27.16	-	27.16		

#### Valuation techniques used to determine the fair value

The significant inputs used in the fair value measurement categorized within the fair value hierarchy are given below:

Nature of Financial Instrument	Valuation Technique	Remarks
Investment in Listed securities / Mutual Funds	Market Value	Closing Price as at reporting date in Stock Exchange
Investment in Unlisted securities	Adjusted Net Assets	Net Assets value as per Balance Sheet of respective Companies as at reporting date.
Foreign exchange forward contracts	Mark to Market	Based on MTM valuation provided by the Banker

50
9
2
Ð
Б
ž

Segment Information for the year ended 31st March, 2024	ear ended 31	⁵t March, 202	4					(₹ in Lakhs)
	Textiles	tiles	Surgicals	icals	Windmill Power	I Power	Total	tal
Particulars	31-Mar-2024	31-Mar-2023	31-Mar-2024	31-Mar-2023	31-Mar-2024	31-Mar-2023	31-Mar-2024	31-Mar-2023
REVENUE External Soloo / Other Occuring								
External sales / Other Operating Income	29,651.78	35,651.67	5,631.37	5,522.19		•	35,283.15	41,173.86
Inter Segment Sale	376.06	352.96		-	875.71	813.31	1,251.77	1,166.27
Total Sales	30,027.84	36,004.63	5,631.37	5,522.19	875.71	813.31	36,534.92	42,340.13
Other Income	63.04	5.45	ı		'	-	63.04	5.45
Total Revenue	30,090.88	36,010.08	5,631.37	5,522.19	875.71	813.31	36,597.96	42,345.58
RESULT								
Segment Result	(3,044.09)	(2,577.42)	1,830.75	1,641.88	516.07	482.58	(697.27)	(452.96)
Unallocated Income							135.35	138.96
Unallocated Expenses							311.92	307.31
Operating Profit							(873.84)	(621.31)
Interest Expenses							3,731.52	3,220.33
Interest Income							245.88	233.45
Provision for Taxation								
Current Tax							(82.50)	(5.82)
Deferred Tax							(534.40)	(544.61)
MAT Credit entitilement								
Profit / (Loss) for the year							(3,742.58)	(3,057.76)
Profit / (Loss) from ordinary activities							(26.70)	(34.63)
Other Comprehensive Income							(0.26)	(3.83)
Net Profit							(3,769.54)	(3,096.22)
OTHER INFORMATION Segment Assets Unallocated Assets	44,399.80	46,552.14	2,911.68	2,850.13	866.32	1,102.26	48,177.80 5.249.69	50,504.53 4,270.59
Total Assets	44,399.80	46,552.14	2,911.68	2,850.13	866.32	1,102.26	53,427.49	54,775.12
Segment Liabilities Unallocated Liabilities	43,755.87	44,824.58	735.06	879.63		ı	44,490.93 -	45,704.21 -
Total Liabilities	43,755.87	44,824.58	735.06	879.63	1	-	44,490.93	45,704.21
Capital Expenditure	1,521.05	9,223.73	301.78	302.78			1,822.83	9,526.51
Unallocated Capital Expenditure							•	I
Depreciation	3,445.65	4,109.65	125.02	104.54	137.54	140.95	3,708.21	4,355.14
Unallocated Depreciation Expenditure								I
Non-Cash expenses other than Depreciation							·	I

# DISCLOSURES FORMING PART OF SEPARATE FINANCIAL STATEMENTS





#### Note No. 51

#### **Financial Risk Management**

The Board of Directors (BOD) has overall responsibility for the establishment and oversight of the Company's risk management framework and thus established a risk management policy to identify and analyse the risk faced by the Company. Risk Management systems are reviewed by the BOD periodically to reflect changes in market conditions and the Company's activities. The Company through its training and management standards and procedures develop a disciplined and constructive control environment in which all employees understand their roles and obligations. The Audit Committee oversees how management monitors compliance with the Company's risk management policies and procedures, and reviews the risk management framework. The Audit committee is assisted in the oversight role by Internal Audit. Internal Audit undertakes reviews of the risk management controls and procedures, the results of which are reported to the Audit Committee.

Categories of Risk	Nature of Risk	
Credit Risk	Receivables	
oredit Hisk	Financial Instruments and Cash deposits	
Liquidity Risk	Fund Management	
Market Diale	Foreign Currency Risk	
Market Risk	Cash flow and fair value interest rate risk	

#### The Company has the following financial risks:

The Board of Directors regularly reviews these risks and approves the risk management policies, which covers the management of these risks:

#### Credit Risk

Credit Risk is the risk of financial loss to the Company if the customer or counterparty to the financial instruments fails to meet its contractual obligations and arises principally from the Company's receivables, treasury operations and other operations that are in the nature of lease.

#### Receivables

The Company's exposure to credit risk is influenced mainly by the individual characteristic of each customer. The Company extends credit to its customers in the normal course of business by considering the factors such as financial reliability of customers. The Company evaluates the concentration of the risk with respect to trade receivables as low, as its customers are located in several jurisdictions and operate in largely independent markets. In case of Corporate / Export Customer, credit risks are mitigated by way of enforceable securities. However, unsecured credits are extended based on creditworthiness of the customers on case to case basis.

Trade receivables are written off when there is no reasonable expectation of recovery, such as a debtor declaring bankruptcy or failing to engage in a repayment plan with the company and where there is a probability of default, the company creates a provision based on Expected Credit Loss for trade receivables under simplified approach as below:



(₹ in Lakhs)

(₹ in I akhs)

As at 31-03-2024	Due less than 45 days	46 to 90 days	More than 90 days	Total
Gross carrying amount	5,020.75	337.35	68.56	5,426.66
Expected Loss Rate	0%	0%	0%	0%
Expected Credit Losses	-	-	-	-
Carrying amount of trade receivables net of impairment	5,020.75	337.35	68.56	5,426.66

As at 31-03-2023	Due less than 45 days	46 to 90 days	More than 90 days	Total
Gross carrying amount	3,513.17	819.32	260.36	4,592.85
Expected Loss Rate	0%	0%	0%	0%
Expected Credit Losses	-	-	-	-
Carrying amount of trade receivables net of impairment	3,513.17	819.32	260.36	4,592.85

#### **Financial Instruments and Cash deposits**

Investments of surplus funds are made only with the approved counterparties. The Company is presently exposed to counter party risk relating to short term and medium term deposits placed with Banks. The Company places its cash equivalents based on the creditworthiness of the financial institutions.

#### Liquidity Risk

Liquidity Risks are those risk that the Company will not be able to settle or meet its obligations on time or at reasonable price. In the management of liquidity risk, the Company monitors and maintains a level of cash and cash equivalents deemed adequate by the management to finance the company's operations and to mitigate the effects of fluctuations in cash flows.

#### Fund Management

Due to the dynamic nature of the underlying business, the Company aims at maintaining flexibility in funding by keeping both committed and uncommitted credit lines available. The Company has laid well defined policies and procedures facilitated by robust information system for timely and qualitative decision making by the management including its day to day operations.

#### **Financial arrangements**

The Company has access to the following undrawn borrowing facilities:

Particulars	31-03-2024	31-03-2023
Expiring within one year		
Bank Overdraft and other facilities	12,972.08	13,711.78
Term Loans	1,000.00	1,941.94



Maturities of Financial Liabilities				(₹ in Lakhs)			
Nature of Financial Liability	< 1 Year	1 – 5 Years	>5 years	Total			
As at 31-03-2024							
Borrowings	20,060.55	21,486.35	-	41,546.90			
Trade payables	1,545.77	-	-	1,545.77			
Other Financial Liabilities (Incl. Interest)	1,111.67	-	-	1,111.67			
As at 31-03-2023							
Borrowings	20,591.29	19,162.90	-	30,645.73			
Trade payables	1,601.97	-	-	1,601.97			
Other Financial Liabilities (Incl. Interest)	961.56	-	-	961.56			

#### Foreign Currency Risk

The Company's exposure in USD and other foreign currency denominated transactions in connection with import of cotton, capital goods & spares, besides exports of finished goods and borrowings in foreign currency, gives rise to exchange rate fluctuation risk. The Company has following policies to mitigate this risk:

Decisions regarding borrowing in Foreign Currency and hedging thereof, (both interest and exchange rate risk) and the quantum of coverage is driven by the necessity to keep the cost comparable. Foreign Currency loans, imports and exports transactions are hedged by way of forward contract after taking into consideration the anticipated Foreign exchange inflows/outflows, timing of cash flows, tenure of the forward contract and prevailing Foreign exchange market conditions.

The Company uses derivative financial instruments viz. Foreign Exchange Forward Contracts exclusively for hedging currency risks that arise from imports / exports transactions. The Company measures the risk by forecasting foreign currency cash flows and manages its currency risks by appropriately hedging the transactions. When a forward contract is entered into for the purpose of being a hedge, the Company finalizes the terms of those forward contracts to match the terms of the hedged exposure i.e. receivables / payables / Firm Commitments. All identified exposures are managed as per the policy duly approved by the Board of Directors.

# The carrying amounts of the Company's foreign currency denominated monetary assets and monetary liabilities / Firm Commitments as at the end of reporting periods are given below :

#### As at 31-03-2024

Туре	Particulars	USD	EURO
Hedged Items	<ul> <li>Financial Assets / Firm Commitments related to Financial Assets</li> <li>a) Trade Receivables</li> <li>b) Export sale Contracts</li> <li>Financial liabilities / Firm Commitments related to Financial</li> <li>Liabilities</li> <li>a) Buyers Credit Loan</li> </ul>	29.16 21.87 17.92	26.93
	b) Foreign Currency Loan		3.00
	Instruments for hedging the currency risk on Financial Assets	10.00	-
Hedging Instruments	a) PCFC Loan b) Bill Discount - Export	8.71	
(forward	Instruments for hedging the currency risk on Financial Liabilities a) Forward Contract for Buyers Credit Loan	16.38	
Contracts)	b) Forward Contract for Export Sales Contracts	24.00	24.12
	c) Forward contract for Foreign Currency Loan		3.00



#### As at 31-03-2023

#### (₹ in Lakhs)

Туре	Particulars	USD	EURO
Hedged Items	Financial Assets / Firm Commitments related to Financial Assets a) Trade Receivables b) Export sale Contracts Financial liabilities / Firm Commitments related to Financial Liabilities	29.61 -	3.27
	a) Buyers Credit Loan b) Foreign Currency Loan	27.68 -	6.97
Hedging Instruments (forward	Instruments for hedging the currency risk on Financial Assets a) PCFC Loan b) Bill Discount - Export Instruments for hedging the currency risk on Financial Liabilities b) Forward Contract for Durant Conditioner	15.30 6.14	3.08
Contracts)	<ul><li>a) Forward Contract for Buyers Credit Loan</li><li>b) Forward contract for Foreign Currency Loan</li></ul>	27.68 -	

#### Cash flow and fair value interest rate risk

Interest rate risk arises from long term borrowings with variable rates which exposed the company to cash flow interest rate risk. The Company's fixed rate borrowing are carried at amortized cost and therefore are not subject to interest rate risk as defined in Ind AS 107 since neither the carrying amount nor the future cash flows will fluctuate because of the change in market interest rates. The Company is exposed to the evolution of interest rates and credit markets for its future refinancing, which may result in a lower or higher cost of financing, which is mainly addressed through the management of the fixed/floating ratio of financial liabilities. The Company constantly monitors credit markets to strategize a well-balanced maturity profile in order to reduce both the risk of refinancing and large fluctuations of its financing cost. The Company believes that it can source funds for both short term and long term at a competitive rate considering its strong fundamentals on its financial position.

#### Interest rate risk exposure

Particulars	31-03-2024	31-03-2023
Variable Rate Borrowings	21,960.55	25,886.15

The Company does not have any interest rate swap contracts.

#### Sensitivity on Interest rate fluctuation

Incremental Interest Cost works out to	31-03-2024	31-03-2023
1% Increase in Interest Rate	219.60	258.86



#### Note No. 52

#### **Disclosures Pertaining To Ind As 116 - Leases**

Company as a Lessee

Nature of leasing activities

The Company has entered into operating lease on certain assets i.e land and building. Lease rentals are determined based on agreed terms. There is no escalation clause in lease agreements and no restriction imposed by the lease arrangements.

Maturity analysis of Lease Liabilities:		(₹ in Lakhs)
Particulars	31-03-2024	31-03-2023
Not later than one year	256.24	286.99
One to five years	923.69	1,034.53
More than five years	441.62	587.02
Total Lease Liabilities as at 31st March	2,034.08	2,137.57
Other disclosures as required by Ind AS 116:		
Depreciation charge for Right-of-use asset	185.83	202.44
Interest on lease liabilities	256.51	267.60
Expenses relating to short-term leases	-	-
Total cash outflow for leases including principal and interest	360.00	360.00
Additions to Right-of-use assets	-	-
Carrying amount of Right-of-use assets at 31st March	1,858.31	2,226.80



#### Note No. 53

Events After the Reporting Period – Distribution Made and Proposed		(₹ in Lakhs)
Particulars	31-03-2024	31-03-2023
Cash Dividends on Equity Shares declared and paid Final Dividend for the year ended 31 <sup>st</sup> March, 2023 ₹ 0.50/- per share (PY: ₹ 1/- per Share)	19.99	39.47
Proposed Dividends on Equity Shares Final Dividend for the year ended 31 <sup>st</sup> March, 2024 Nil per share (PY: ₹ 0.50/- per Share)	NIL	19.99

#### Note No.54

#### Additional Regulatory Information as required under Companies Act, 2013 / IND AS

a) Details of loans granted to Promoters, Directors, KMP and related parties:

Type of Borrower	Amount of Loan outstanding as on 31-03-2024	% to the Total Loans and advances in the nature of Loans	
Nil			

- b) Undisclosed Income The Company do not have any transaction which are not recorded in the books of accounts that has been surrendered or disclosed as income in the tax assessments under the Income Tax Act, 1961 during any of the years.
- c) Benami property

The Company did not have any Benami property, where any proceeding has been initiated or pending against the Company for holding any Benami property.

- d) Relationship with Struck off Companies The Company did not have any transactions with Companies struck off under Section 248 of Companies Act, 2013 or Section 560 of Companies Act, 1956 considering the information available with the Company.
- e) Details of Crypto Currency or Virtual Currency The Company did not trade or invest in Crypto Currency or virtual currency during the financial year. Hence disclosure relating to it are not applicable.
- f) The Company has neither advanced or loaned or invested, nor received any fund, to or from, any other persons or entities (intermediaries) with the understanding that the intermediary shall:
  - i) directly or indirectly lend or invest in other persons or entities identified in any manner whatsoever by or on behalf of the Company or
  - ii) provide any guarantee, security or the like to or on behalf of the ultimate beneficiaries.



g) Key Financial Ratio:

SI. No.	Particulars	UOM	31-03-2024	31-03-2023	Variation in %
1	Current Ratio	in multiple	1.19	1.02	17.04
2	Debt - Equity Ratio	in multiple	4.65	4.38	6.08
3	Debt Service Coverage Ratio	in multiple	0.41	0.60	(31.70)
4	Return on Equity Ratio	in %	(42)	(29)	(44.62)
5	Inventory Turnover Ratio	in Days	120	101	18.79
6	Trade Receivable Turnover Ratio	in Days	52	36	42.51
7	Trade Payable Turnover Ratio	in Days	16	14	9.99
8	Net Capital Turnover Ratio	in Days	156	123	26.82
9	Net Profit Ratio	in %	(10)	(7)	(41.42)
10	Return on Capital Employed	in %	0.02	0.33	(106.58)
11	Return on Investments (Assets)	in %	(6.60)	(5.60)	(18.93)

Formula adopted for above Ratios:

- (a) Current Ratio = Current Assets / (Total Current Liabilities Security Deposits payable on Demand -Current maturities of Long Term Debt) - Current Payable Capital Goods
- (b) Debt-Equity Ratio = Total Debt / Total Equity
- (c) Debt Service Coverage Ratio = (EBITDA Current Tax) / (Principal Repayment + Gross Interest)
- (d) Return on Equity Ratio = Total Comprehensive Income / Average Total Equity
- (e) Inventory Turnover Ratio (Average Inventory days) = 365 / (Net Revenue / Average Inventories)
- (f) Trade receivables Turnover Ratio (Average Receivables days) = 365 / (Net Revenue / Average Trade receivables)
- (g) Trade Payables Turnover Ratio (Average Payable days) = 365 / (Net Revenue / Average Trade payables)
- (h) Net Capital Turnover Ratio = (Inventory Turnover Ratio + Trade receivables turnover ratio Trade payables turnover ratio)
- (i) Net Profit Ratio = Net Profit / Net Revenue
- (j) Return on Capital employed = (Total Comprehensive Income + Interest) / (Average of (Equity + Total Debt))
- (k) Return on Investment (Assets) = Total Comprehensive Income / Average Total Assets

#### **Reason for Variation for more than 25%**

#### Serial No. 3,4,8,9 and 10

This is mainly due to decline in sales and profitability in textile segment.

Serial No. 6 had a significant change in the ratio compared to the previous year mainly due to increase in sales for higher credit period customer in the textile segment in the financial year 2023-24.

# h) Disclosures related to CSR activities

# (₹ in Lakhs)

Particulars	Amount
Amount required to be spent by the company during the year	4.58
Amount of expenditure incurred	4.62
Shortfall at the end of the year	Nil
Total of previous years shortfall	Nil
Reason for shortfall	Not Applicable
Nature of CSR activities	Refer Table A
Details of related party transactions	Refer Table A

Note : The Company has not made any provision related to CSR activities for the FY 2023-24 and FY 2022-23.

Table A - Nature of CSR Activities:

#### (₹ in Lakhs)

SI. No.	CSR Project or Activity identified & Sector in which the	Locations	Amount
	project is covered		Actual
1.	Promotion of Education *	Rajapalayam, (Tamil Nadu),	1.25
2	Promotion of preventive health care	Chennai, (Tamil Nadu),	2.21
3.	Protection of culture	Virudhunagar, (Tamil Nadu),	1.16
TOTAL			4.62

\* ₹ 1.00 Lakh Paid to Lingammal Ramaraju Shastra Prathishta Trust (Related Party Transaction).



#### Note No. 55

#### Capital Management

For the purpose of the Company's capital management, capital includes issued equity share capital and all other equity reserves attributable to the equity holders of the Company. The primary objective of the Company's capital management is to maximize the Shareholders' wealth.

The Company manages its capital structure and makes adjustments in the light of changes in economic conditions and the requirements of the financial covenants. The Company monitors capital using a gearing ratio, which is net debt divided by total capital plus Debt.

(₹ in Lakhs)

		,
Particulars	31-03-2024	31-03-2023
Long Term Borrowings	21,010.55	20,112.90
Current maturities of Long Term borrowings	5,699.53	4,599.63
Short Term Borrowings	14,836.82	15,041.66
Less: Cash and Cash Equivalents	3,775.23	24.23
Net Debt (A)	37,771.67	39,729.96
Equity Share Capital	581.51	399.79
Other Equity	8,355.05	8,671.13
Total Equity (B)	8,936.56	9,070.92
Total Capital Employed (C) = (A) + (B)	46,708.23	48,800.88
Capital Gearing Ratio (A) / (C)	81%	82%

In order to achieve the overall objective, the Company's capital management, amongst other things, aims to ensure that it meets financial covenants attached to the interest-bearing loans and borrowings that define capital structure requirements. There have been no breaches in the financial covenants of any interest-bearing loans/borrowing. The Company has been consistently focusing on reduction in long term borrowings. There are no significant changes in the objectives, policies or processes for managing capital during the year ended 31-03-2024 and 31-03-2023.

As per our report annexed

#### For N.A. Jayaraman & Co Chartered Accountants Firm Registration No. 001310S

**R. Palaniappan** Partner Membership No. 205112

Rajapalayam 29<sup>th</sup> May, 2024 On behalf of the Board of Directors For The Ramaraju Surgical Cotton Mills Limited

Shri P.R.Venketrama Raja Chairman (DIN: 00331406)

N.Vijay Gopal Chief Financial Officer Shri N.R.K.Ramkumar Raja Managing Director (DIN: 01948373)

P.Muthukumar Company Secretary, Mem.No. FCS12904



# Consolidated Financial Statements 2023 - 2024



# **INDEPENDENT AUDITOR'S REPORT**

To the Members of The Ramaraju Surgical Cotton Mills Limited

# Report on the Audit of the Consolidated Financial Statements

# Opinion

We have audited the Consolidated financial statements of **THE RAMARAJU SURGICAL COTTON MILLS LIMITED** ("the Holding Company"), its subsidiaries (collectively referred to as "the Company" or "the Group") and its associates, comprising of the consolidated balance sheet as at 31<sup>st</sup> March 2024, the consolidated statement of profit and loss, the consolidated cash flow statement for the year then ended, and a summary of the significant accounting policies and other explanatory information ("the consolidated financial statements").

In our opinion and to the best of our information and according to the explanations given to us, the aforesaid consolidated financial statements give the information required by the Act in the manner so required and give a true and fair view in conformity with the accounting principles generally accepted in India, of their consolidated state of affairs of the Company as at 31<sup>st</sup> March 2024, and the consolidated profit/loss, and its consolidated cash flows for the year ended and consolidated changes in the equity on that date.

# **Basis for Opinion**

We conducted our audit in accordance with the Standards on Auditing (SAs) specified under section 143(10) of the Companies Act, 2013. Our responsibilities under those Standards are further described in the *Auditor's Responsibilities for the Audit of the Consolidated Financial Statements* section of our report. We are independent of the Company in accordance with the Code of Ethics issued by Institute of Chartered Accountants of India, and we have fulfilled our other ethical responsibilities in accordance with these requirements and the Code of Ethics. We believe that the audit evidence we have obtained is sufficient and appropriate to provide a basis for our opinion.

# Key Audit Matters

Key audit matters are those matters that, in our professional judgement, were of most significance in our audit of the consolidated financial statements of the current period. These matters were addressed in the context of our audit of the consolidated financial statements as a whole, and in forming our opinion thereon, and we do not provide a separate opinion on these matters. We have determined the matters described below to be the key audit matters to be communicated in our report.



S. No.	Key Audit Matter	Auditor's Response
1	Recognition and measurement of deferred taxes The recognition and measurement of deferred tax items requires determination of differences between the recognition and the measurement of assets, liabilities, income and expenses in accordance with the Income Tax Act and other applicable tax laws including application of ICDS and financial reporting in accordance with Ind AS. Assessment of Deferred Tax Assets is done by the management at the close of each financial year taking into account forecasts of future taxable results. We have considered the assessment of deferred tax liabilities and assets as a key matter due to the importance of management's estimation and judgment and the materiality of amounts. (Refer to Note No. 5A (C), (IV), (V), (VI) and 5A (S), (IV) to the Consolidated Financial Statements)	Principal Audit Procedures The key matter was addressed by performing audit procedures which involved assessment of underlying process and evaluation of internal financial controls with respect to measurement of deferred tax and assessment of the items leading to recognition of deferred tax in light of prevailing tax laws and applicable financial reporting standards. Furthermore we assessed the adequacy and appropriateness of the disclosures in the consolidated financial statements.
2	Evaluation of uncertain Tax Position /	Principal Audit Procedures
	Other contingent liabilities The Company has material uncertain tax position in respect of possible or actual taxation disputes, litigations and claims. The provisions are estimated using a significant degree of management judgment in interpreting the various relevant rules, regulations and practices and in considering precedents in various legal forums. (Refer to Note No. 5A (K), (IV) and 5A (S), (VII) to the Consolidated Financial Statements)	The Audit addressed this Key Audit Matter by assessing the adequacy of tax Provisions by reviewing the management's underlying assumptions in estimating the tax provisions and the possible outcome of the disputes. We reviewed the significant litigations and claims and discussed with the Company's legal counsel, external advisors about their views regarding the likely outcome and magnitude of and exposure to relevant litigation and claims. Furthermore we assessed the adequacy and appropriateness of the disclosures in the Consolidated financial statements.



S. No.	Key Audit Matter	Auditor's Response
3	Existence and impairment of Trade Receivables Trade Receivables are significant to the Company's financial statements. The Collectability of trade receivables is a key element of the company's working capital management, which is managed on an ongoing basis by its management. Due to the nature of the Business, the requirements of customers and various contract terms are in place, there is a risk that the carrying values may not reflect of their recoverable amounts as at the reporting date, which would require an impairment provision. Where there are indicators of impairment, the company undertakes assessment of the recoverability of the amounts. Given the magnitude and inherent uncertainty involved in the judgement, in estimating impairment assessment of trade receivables, we have identified this as a key audit matter. (Refer to Note No. 5A (P), (VIII) and 5A (S), (IX) to the Consolidated Financial Statements)	Principal Audit Procedures: We performed audit procedures on the assessment of trade receivables, which included substantive testing of revenue transactions, obtaining trade receivable external confirmations and testing the subsequent payments received. Assessing the impact of impairment on trade receivables requires judgement and we evaluated management's assumptions in determining the provision for impairment of trade receivables, by analyzing the ageing of receivables, assessing significant overdue individual trade receivables and specific local risks, combined with the legal documentations, where applicable. We tested the timing of revenue and trade receivables recognition based on the terms agreed with the customers. We also reviewed, on a sample basis, terms of the contract with the customers, invoices raised, etc., as a part of our audit procedures. Furthermore we assessed the adequacy and appropriateness of the disclosures in the consolidated financial statements.
4	Evaluation of Carrying value of Non- Current Investments The Company has Non-Current Investments in listed and unlisted associates and other companies, amounting to ₹ 19,338.10 lakhs as at 31 <sup>st</sup> March 2024 which is 100% of the total non-current investments of the company. The Company's investments in associates are accounted using equity method less any impairment. These investments are assessed for impairment when an indicator of impairment exists. The management assess annually the existence of impairment indicators of each investment and made necessary changes in the value of such investment as on Balance Sheet date. The processes and methodologies for valuation and identification of impairment in the value of	<ul> <li>Principal Audit Procedures:</li> <li>We examined the policies and methodologies used by the management to estimate the carrying value of each investment.</li> <li>We evaluated the assessment techniques for forecasting the future cash flows and revenue estimates used by the management to assess the future prospect of the investee companies.</li> <li>We examined the report furnished to us by the management for the valuation of the business to assess the investment value in Companies.</li> <li>We reviewed and compared the estimates made by the management with the externally available industry data.</li> </ul>



S. No.	Key Audit Matter	Auditor's Response
	investments of unlisted companies requires application of significant judgment by the Company. The judgment has to be made with respect to the timing, quantity and estimation of future discounted cash flows of the unlisted entities. It involves significant estimates and judgment by the management because of the inherent uncertainty involved in forecasting the investee's future performance and discounting future cash flows. We consider the valuation and assessment of impairment in value of such investments to be significant to the audit, because of the materiality of the value of investments in the consolidated financial statements of the Company and estimates and judgments involved in assessing the various unobservable valuation inputs like estimating the future cash flows. Accordingly, the valuation and assessment of impairment value in such investments of unlisted entities is determined to be key audit matter in our audit of the consolidated financial statements. (Refer to Note No. 5A (S), (VIII) to the Consolidated Financial Statements)	



S. No.	Key Audit Matter	Auditor's Response		
-	Existence and impairment of Goodwill: As at 31 <sup>st</sup> March 2024, the Company's goodwill balance was ₹ 1,951.50 Lakhs, which represents a significant portion of the total assets. Goodwill is tested annually for impairment, or more frequently if indicators of impairment are present as per Ind AS 36. The impairment assessment involves significant management judgment and estimation, particularly in forecasting future cash flows, determining the appropriate discount rates, and assessing the growth rates for the relevant cash-generating units (CGUs). Given the complexity and subjectivity involved in these	Auditor's Response Principal Audit Procedures: We understood, evaluated and validated management's key controls over the impairment assessment process of goodwill. We assessed the appropriateness of the methodology used by management to perform the impairment test. We performed sensitivity analyses to assess the impact of changes in key assumptions on the impairment assessment. We considered whether reasonably possible changes in these assumptions would result in an impairment. We assessed the adequacy of the disclosures		
	estimates, we have identified the impairment of goodwill as a key audit matter.	related to the impairment of goodwill, including the sensitivity of the impairment assessment to changes in key assumptions.		

# Information Other than the Consolidated Financial Statements and Auditors' Report Thereon

The Holding Company's management and board of directors are responsible for the other information. The other information comprises the information included in the Holding Company's annual report but does not include the financial statements and our auditor's report thereon.

Our opinion on the consolidated financial statements does not cover the other information and we do not express any form of assurance conclusion thereon.

In connection with our audit of the consolidated financial statements, our responsibility is to read the other information and, in doing so, consider whether the other information is materially inconsistent with the consolidated financial statements or our knowledge obtained during the course of our audit or otherwise appears to be materially misstated.

If, based on the work we have performed, we conclude that there is a material misstatement of this other information, we are required to report that fact. We have nothing to report in this regard.

# Responsibilities of Management and those charged with Governance for the Consolidated Financial Statements

The Holding Company's Management and Board of Directors are responsible for the preparation and presentation of these consolidated financial statements in term of the requirements of the Companies Act, 2013 that give a true and fair view of the consolidated state of affairs, consolidated profit/loss including other comprehensive income, consolidated statement of changes in equity and consolidated cash flows of the Group including its Associates in accordance with the accounting principles generally accepted in India, including the Accounting Standards specified under section 133 of the Act. The



respective Board of Directors of the Group including its Associates are responsible for maintenance of adequate accounting records in accordance with the provisions of the Act for safeguarding the assets of the each entity and for preventing and detecting frauds and other irregularities; selection and application of appropriate accounting policies; making judgments and estimates that are reasonable and prudent; and the design, implementation and maintenance of adequate internal financial controls, that were operating effectively for ensuring accuracy and completeness of the accounting records, relevant to the preparation and presentation of the consolidated financial statements that give a true and fair view and are free from material misstatement, whether due to fraud or error, which have been used for the purpose of preparation of the consolidated financial statements by the Directors of the Holding Company, as aforesaid.

In preparing the consolidated financial statements, the respective Management and Board of Directors of the entities included in the Group and of its associates are responsible for assessing the ability of each entiry and its associates to continue as a going concern, disclosing, as applicable, matters related to going concern and using the going concern basis of accounting unless management either intends to liquidate the entity or to cease operations, or has no realistic alternative but to do so.

The respective Board of Directors of the entities included in the Group and its Associates are responsible for overseeing the financial reporting process of each entity.

# Auditor's Responsibilities for the Audit of the Consolidated Financial Statements

Our objectives are to obtain reasonable assurance about whether the consolidated financial statements as a whole are free from material misstatement, whether due to fraud or error, and to issue an auditor's report that includes our opinion. Reasonable assurance is a high level of assurance, but is not a guarantee that an audit conducted in accordance with SAs will always detect a material misstatement when it exists. Misstatements can arise from fraud or error and are considered material if, individually or in the aggregate, they could reasonably be expected to influence the economic decisions of users taken on the basis of these consolidated financial statements.

As part of an audit in accordance with SAs, we exercise professional judgment and maintain professional skepticism throughout the audit. We also:

- Identify and assess the risks of material misstatement of the Consolidated financial statements, whether due to fraud or error, design and perform audit procedures responsive to those risks, and obtain audit evidence that is sufficient and appropriate to provide a basis for our opinion. The risk of not detecting a material misstatement resulting from fraud is higher than for one resulting from error, as fraud may involve collusion, forgery, intentional omissions, misrepresentations, or the override of internal control.
- Obtain an understanding of internal financial controls relevant to the audit in order to design audit procedures that are appropriate in the circumstances. Under section 143(3)(i) of the Companies Act, 2013 we are also responsible for expressing our opinion on whether the company has adequate internal financial controls with reference to consolidated financial statements in place and the operating effectiveness of such controls.
- Evaluate the appropriateness of accounting policies used and the reasonableness of accounting estimates and related disclosures made by management.

SURGICAL COTTON MILLS LIMITED Conclude on the appropriateness of management's use of the going concern basis of accounting in preparation of consolidated financial statements and, based on the audit evidence obtained, whether a material uncertainty exists related to events or conditions that may cast significant

THE RAMARAJU

- doubt on the appropriateness this assumptions. If we conclude that a material uncertainty exists, we are required to draw attention in our auditor's report to the related disclosures in the Consolidated financial statements or, if such disclosures are inadequate, to modify our opinion. Our conclusions are based on the audit evidence obtained up to the date of our auditor's report. However, future events or conditions may cause the Group (Holding Company and Subsidiaries) and its associates to cease to continue as a going concern.
- Evaluate the overall presentation, structure and content of the Consolidated financial statements, including the disclosures, and whether the Consolidated financial statements represent the underlying transactions and events in a manner that achieves fair presentation.
- Obtain sufficient appropriate audit evidence regarding the financial information of the entities • or business activities to express an opinion on the consolidated financial statements. We are responsible for the direction, supervision and performance of the audit of the financial statements of such entities included in the consolidated financial statements of which we are the independent auditors. For the other entities included in the consolidated financial statements, which have been audited by other auditors, such other auditors remain responsible for the direction, supervision and performance of the audits carried out by them. We remain solely responsible for our audit opinion.

Materiality is the magnitude of misstatements in the consolidated financial statements that, individually or in aggregate, makes it probable that the economic decisions of a reasonably knowledgeable user of the consolidated financial statements may be influenced. We consider quantitative materiality and qualitative factors in (i) planning the scope of our audit work and in evaluating the results of our work; and (ii) to evaluate the effect of any identified misstatements in the consolidated financial statements.

We communicate with those charged with governance of company and such other entities included in the consolidated financial statements of which we are independent auditors regarding, among other matters, the planned scope and timing of the audit and significant audit findings, including any significant deficiencies in internal control that we identify during our audit.

We also provide those charged with governance with a statement that we have complied with relevant ethical requirements regarding independence, and to communicate with them all relationships and other matters that may reasonably be thought to bear on our independence, and where applicable, related safeguards.

From the matters communicated with those charged with governance, we determine those matters that were of most significance in the audit of the Consolidated financial statements of the current period and are therefore the key audit matters. We describe these matters in our auditor's report unless law or regulation precludes public disclosure about the matter or when, in extremely rare circumstances, we determine that a matter should not be communicated in our report because the adverse consequences of doing so would reasonably be expected to outweigh the public interest benefits of such communication.

### **Other Matters**

- a. The Consolidated financial statements include financial statements of Two Foreign subsidiaries (including one step-down subsidiary) which reflect the total assets of ₹ 4,052.85 Lakhs as at 31<sup>st</sup> March, 2024, the total revenue of ₹ 4,149.78 Lakhs and net cash outflow of ₹ 1,167.36 Lakhs for the year ended 31<sup>st</sup> March, 2024 which was audited by us.
- b. The Consolidated financial statements include financial statements of One Indian subsidiary which reflect the total assets of ₹ 3,158.92 Lakhs as at 31<sup>st</sup> March, 2024, the total revenue of ₹ 364.24 Lakhs and net cash outflow of ₹ 28.76 Lakhs for the year ended 31<sup>st</sup> March, 2024 which was audited by another independent auditor whose report has been furnished to us.
- c. The consolidated financial statements also include the Group's share of profit after tax of ₹ 550.62 Lakhs and total comprehensive income of ₹ 651.46 Lakhs for the year ended 31<sup>st</sup> March 2024 as considered in the consolidated audited financial statements in respect of all the six associates. The financial results / financial information of one associate has been audited by us along with another joint auditor and of three associates have been audited by an Independent Auditor and of two associates have been unaudited, whose reports have been furnished to us by the management and our report on the consolidated financial statements in so far as it relates to the amounts that have been derived from such audited financial statements is solely based on the reports of the other auditors.

Our opinion on the consolidated financial statements, and our report on Other Legal and Regulatory Requirements below, is based on the financial statements/financial information certified by the Management.

# **Report on Other Legal and Regulatory Requirements**

As required by the Companies (Auditor's Report) Order, 2020 ("the Order"), issued by the Central Government of India in terms of sub-section (11) of section 143 of the Companies Act, 2013, we give in the "Annexure A", a statement on the matters specified in paragraphs 3 and 4 of the Order, to the extent applicable.

As required by Section 143(3) of the Act, based on our audit, we report, to the extent applicable, that:

- (a) We have sought and obtained all the information and explanations which to the best of our knowledge and belief were necessary for the purposes of our audit of the aforesaid consolidated financial statements.
- (b) In our opinion, proper books of account as required by law relating to preparation of the aforesaid consolidated financial statements have been kept so far as it appears from our examination of those books and the reports of the other auditors.
- (c) The Consolidated Balance Sheet, the Consolidated Statement of Profit and Loss (including other comprehensive income), and the Consolidated Statement of Cash Flow dealt with by this Report are in agreement with the books of account maintained for the purpose of preparation of the consolidated financial statements.
- (d) In our opinion, the aforesaid consolidated financial statements comply with the Ind AS specified under Section 133 of the Act, read with Rule 7 of the Companies (Accounts) Rules, 2014.



- (e) On the basis of the written representations received from the directors of the Holding Company as on 31st March 2024 taken on record by the Board of Directors of the Holding Company and the report of the statutory auditors of its associates incorporated in India, none of the Directors of the Group companies incorporated in India is disqualified as on 31st March 2024 from being appointed as a Director of that company in terms of sub-section 2 of Section 164 of the Act.
- (f) With respect to the adequacy of the internal financial controls over financial reporting and the operating effectiveness of such controls, refer to our separate Report in "Annexure B", which is based on the auditor's reports of the company and its subsidiaries and its associate companies incorporated in India. Our report expresses an unmodified opinion on the adequacy and operating effectiveness of the internal financial control over financial reporting of those companies, for reason stated there in.
- (g) With respect to the other matters to be included in the Auditor's Report in accordance with the requirements of section 197 (16)of the Act, as amended:

In our opinion and best of our information and according to the explanations given to us, the remuneration paid to the directors during the current year by the Holding Company and its subsidiaries and associates which are incorporated in India is in accordance with the provision of section 197 (16) of the Act. The remuneration paid to any director by the Holding Company and its subsidiaries and associates which are incorporated in India, is not in excess of limit laid down under section 197 of the Act. The Ministry of Corporate Affairs has not prescribed other details under section 197(16) which are required to be commented upon by us.

 (h) With respect to the other matters to be included in the Auditor's Report in accordance with Rule 11 of the Companies (Audit and Auditors) Rules, 2014, as amended;

In our opinion and to the best of our information and according to the explanations given to us:

- i. The consolidated financial statements disclose the impact of pending litigations on the consolidated financial position of the Group and its associates.
- ii. Provision has been made in the consolidated financial statements, as required under the applicable law or Ind AS, for material foreseeable losses, if any, on long-term contracts including derivative contracts.
- iii. There has been no delay in transferring amounts, required to be transferred, to the Investor Education and Protection Fund by the Holding Company and its subsidiaries and associate companies incorporated in India during the year ended 31<sup>st</sup> March 2024.
- iv. (a) The Management has represented that, to the best of its knowledge and belief, no funds have been advanced or loaned or invested (either from borrowed funds or share premium or any other sources or kind of funds) by the Company to or in any other persons or entities, including foreign entities ("Intermediaries"), with the understanding, whether recorded in writing or otherwise, that the Intermediary shall, directly or indirectly lend or invest in other persons or entities identified in any manner whatsoever ("Ultimate Beneficiaries") by or on behalf of the Company or provide any guarantee, security or the like on behalf of the Ultimate Beneficiaries.
  - (b) The Management has represented that, to the best of its knowledge and belief, no funds have been received by the Company from any persons or entities, including foreign entities ("Funding Parties"), with the understanding, whether recorded in writing or



otherwise, that the Company shall directly or indirectly, lend or invest in other persons or entities identified in any manner whatsoever ("Ultimate Beneficiaries") by or on behalf of the Funding Parties or provide any guarantee, security or the like on behalf of the Ultimate Beneficiaries.

- (c) Based on the audit procedures performed that have been considered reasonable and appropriate in the circumstances, nothing has come to our notice that has caused us to believe that the representations under sub-clause (i) and (ii) of Rule 11(e) of Companies (Audit and Auditors) Rules, 2014, as provide under (a) and (b) above, contain any material mis-statement.
- v. The dividend proposed in the previous year, declared and paid by the Holding Company during the year is in accordance with Section 123 of the Act.

As stated in Note No. 52 to the Consolidated Financial Statements, the Board of Directors of the Holding Company have not proposed dividend for the financial year 2023-24.

vi. Based on our examination which included test checks and that performed by the respective auditors of the subsidiaries and associates which are companies incorporated in India and outside India, the company, subsidiaries and its associates have used accounting software for maintaining its books of account for the financial year ended March 31, 2024 which has a feature of recording audit trail (edit log) facility and the same has operated throughout the year for all relevant transactions recorded in the software. Further, during the course of audit, we did not come across any instance of the audit trail feature being tampered with.

As Proviso to Rule 3(1) of the Companies (Accounts) Rules, 2014 is applicable from April 1, 2023, reporting under Rule 11(g) of Companies (Audit and Auditors) Rules, 2014 on preservation of audit trail as per statutory requirements for record retention is not applicable for the financial year ended March 31, 2024.

For **N.A. JAYARAMAN & CO.,** Chartered Accountants Firm Registration Number: 001310S

**R. PALANIAPPAN** Partner Membership Number: 205112 UDIN: 24205112BKEZKH1481

Rajapalayam 29<sup>th</sup> May 2024



# "Annexure A" to the Independent Auditor's Report

(Referred to in paragraph 1 under 'Report on Other Legal and Regulatory Requirements' section of our report of even date)

With reference to the Annexure A referred to in the Independent Auditors' Report to the members of the Company on the consolidated financial statements for the year ended 31 March 2024, we report the following:

Clause (xxi) of The Companies (Auditor's Report) Order (CARO) report of the Company did not include any unfavourable answers or qualifications or adverse remarks. According to the information and explanations given to us, in respect of the following subsidiaries and associate companies incorporated in India and outside India and included in the consolidated financial statements, we give below details:

S No.	Particulars	CIN	Relationship	Qualifications or Adverse Remarks by the Auditors	Clause Number of the CARO report which is qualified or adverse	
1	Madras Chipboard Limited	U17100TN1961PLC004457	Subsidiary – Indian	There are no qualifications/adverse remarks by the Auditors		
2	Taram Textiles LLC	Not Applicable	Subsidiary – Foreign	There are no qualifications/adverse remarks by the Auditors		
3	Taram Textiles Online INC	Not Applicable	Step-down Foreign Subsidiary	There are no qualifications/adverse remarks by the Auditors		
4	The Ramco Cements Limited	L26941TN1957PLC003566	Associate	There are no qualifications/adverse remarks by the Auditors		
5	Ramco Industries Limited	L26943TN1965PLC005297	Associate	There are no qualifications/adverse remarks by the Auditors		
6	Ramco Systems Limited	L72300TN1997PLC037550	Associate	There are no qualifications/adverse remarks by the Auditors		
7	Rajapalayam Mills Limited	L17111TN1936PLC002298	Associate	There are no qualifications/adverse remarks by the Auditors		
8	Sri Vishnu Shankar Mill Limited	U17301TN1981PLC008677	Associate	CARO report has not been issued by the Auditors for the year ended 31st March 2024		
9	Shri Harini Media Limited	U22210TN2010PLC077293	Associate	CARO report has not been issued by the Auditors for the year ended 31st March 2024		

For **N.A. JAYARAMAN & CO.,** Chartered Accountants

Firm Registration Number: 001310S

# R. PALANIAPPAN

Partner Membership Number: 205112 UDIN: 24205112BKEZKH1481

Rajapalayam 29<sup>th</sup> May 2024



# "Annexure B" to the Independent Auditor's Report

Referred to in Paragraph (f) of Report on Other Legal and Regulatory Requirements of our Report of even date

# Report on the Internal Financial Controls under Clause (i) of Sub-section 3 of Section 143 of the Companies Act, 2013 ("the Act")

In conjunction with our audit of the consolidated financial statements of The Ramaraju Surgical Cotton Mills Limited (The Holding Company) as of and for the year ended 31<sup>st</sup> March 2024, we have audited the internal financial controls over financial reporting of the Holding Company and its subsidiaries and associate companies which are companies incorporated in India, as of that date.

# Management's Responsibility for Internal Financial Controls

The Respective Board of Directors of the Holding Company and its subsidiaries and associate companies which are companies incorporated in India, are responsible for establishing and maintaining internal financial controls based on the internal control over financial reporting criteria established by the Company considering the essential components of internal control stated in the Guidance Note on Audit of Internal Financial Controls over Financial Reporting ("Guidance Note") issued by the Institute of Chartered Accountants of India ("ICAI'). These responsibilities include the design, implementation and maintenance of adequate internal financial controls that were operating effectively for ensuring the orderly and efficient conduct of its business, including adherence to company's policies, the safeguarding of its assets, the prevention and detection of frauds and errors, the accuracy and completeness of the accounting records, and the timely preparation of reliable financial information, as required under the Act.

# Auditors' Responsibility

Our responsibility is to express an opinion on the internal financial controls over financial reporting with reference to financial statements of the Holding Company and its subsidiaries and associates which are incorporated in India, based on our audit. We conducted our audit in accordance with the Guidance Note, issued by ICAI and the Standards on Auditing, issued by ICAI and deemed to be prescribed under section 143(10) of the Act, to the extent applicable to an audit of internal financial controls, both applicable to an audit of Internal Controls and, both issued by the ICAI. Those Standards and the Guidance Note require that we comply with ethical requirements and plan and perform the audit to obtain reasonable assurance about whether adequate internal financial controls over financial reporting was established and maintained and if such controls operated effectively in all material respects.

Our audit involves performing procedures to obtain audit evidence about the adequacy of the internal financial controls system over financial reporting and their operating effectiveness. Our audit of internal financial controls over financial reporting included obtaining an understanding of internal financial controls over financial reporting, assessing the risk that a material weakness exists, and testing and evaluating the design and operating effectiveness of internal control based on the assessed risk. The procedures selected depend on the auditor's judgment, including the assessment of the risks of material misstatement of the financial statements, whether due to fraud or error. We believe that the audit evidence we have obtained and the audit evidence obtained by the other auditors in terms of their reports and the information and explanation provided by the management is sufficient and appropriate to provide a basis for our audit opinion on the Company's internal financial controls system over financial reporting.

# Meaning of Internal Financial Controls Over Financial Reporting

THE RAMARAJU SURGICAL COTTON

MILLS LIMITED

A company's internal financial control over financial reporting is a process designed to provide reasonable assurance regarding the reliability of financial reporting and the preparation of financial statements for external purposes in accordance with generally accepted accounting principles. A company's internal financial control over financial reporting includes those policies and procedures that (1) pertain to the maintenance of records that, in reasonable detail, accurately and fairly reflect the transactions and dispositions of the assets of the company; (2) provide reasonable assurance that transactions are recorded as necessary to permit preparation of financial statements in accordance with generally accepted accounting principles, and that receipts and expenditures of the company are being made only in accordance with authorisations of management and directors of the company; and (3) provide reasonable assurance regarding prevention or timely detection of unauthorised acquisition, use, or disposition of the company's assets that could have a material effect on the financial statements.

# Inherent Limitations of Internal Financial Controls Over Financial Reporting

Because of the inherent limitations of internal financial controls over financial reporting, including the possibility of collusion or improper management override of controls, material misstatements due to error or fraud may occur and not be detected. Also, projections of any evaluation of the internal financial controls over financial reporting to future periods are subject to the risk that the internal financial control over financial reporting may become inadequate because of changes in conditions, or that the degree of compliance with the policies or procedures may deteriorate.

# AUDITORS' REPORT TO THE SHAREHOLDERS

#### THE RAMARAJU SURGICAL COTTON MILLS LIMITED

# Opinion

In our opinion, based on the test checks conducted by us, the Holding Company and its subsidiaries and associate companies which are companies incorporated in India, have, in all material respects, reasonably adequate internal financial controls system over financial reporting and such internal financial controls over financial reporting were prima facie operating effectively as at 31<sup>st</sup> March 2024, based on the internal control over financial reporting criteria established by the respective Companies considering the essential components of internal control stated in the Guidance Note on Audit of Internal Financial Controls Over Financial Reporting issued by the Institute of Chartered Accountants of India.

For **N.A. JAYARAMAN & CO.,** Chartered Accountants Firm Registration Number: 001310S

**R. PALANIAPPAN** Partner Membership Number: 205112 UDIN: 24205112BKEZKH1481

Rajapalayam 29<sup>th</sup> May 2024



# CONSOLIDATED BALANCE SHEET AS AT 31<sup>ST</sup> MARCH, 2024

						(₹ in Lakhs)	
	A00570	Note No	As at 31-03	-2024	As at 31-03	-2023	
(1)	ASSETS Non-Current Assets						
(1)	Property, Plant & Equipments	6	27,857.40		29,727.20		
	Capital Work-in-progress	7	230.81		917.02		
	Investment Property	8	5.24		5.43		
	Goodwill	9	1.951.50		1.951.50		
	Intangible Assets	10	471.97		61.03		
	Financial Assets	10	471.07		01.00		
	Investments in Associates	11	19,338.10		18,755.97		
	Other Investments	12	578.48		8.27		
	Other Financial Assets	13	433.33		761.62		
	Deferred Tax Assets (Net)	27	1,116.01		487.19		
	Other Non-Current Assets	14	38.24		122.40		
	Sub Total (A)			52,021.08		52,797.63	
(2)	Current Assets						
	Inventories	15	11,560.21		12,973.32		
	Financial Assets						
	Trade Receivables	16	4,638.23		3,811.44		
	Cash and Cash Equivalents	17	4,065.74		303.48		
	Bank Balance other than Cash and Cash Equivalents	18	5.64		7.11		
	Other Financial Assets	19	341.93		200.23		
	Current Tax Assets	20	119.28		67.08		
	Other Current Assets	21	2,538.32		2,589.68		
	Sub Total (B)			23,269.35		19,952.34	
	TOTAL ASSETS (A+B)			75,290.43		72,749.97	
	EQUITY AND LIABILITIES						
(1)	Equity						
(.)	Equity Share Capital	22	581.50		399.78		
	Other Equity	23	25,599.26		25,855.02		
	Non-Controlling Interest	24	398.53		535.96		
	Total Equity (Å)			26,579.29		26,790.76	
(2)	Liabilities			-,		-,	
(i)	Non-Current Liabilities						
.,	Financial Liabilities						
	Borrowings	25	23,482.29		22,236.52		
	Provisions	26	102.49		88.97		
	Deferred Tax Liabilities (Net)	27	9.85		-		
	Other Non Current Liabilities	28	72.20		15.96		
	Sub Total (B)			23,666.83		22,341.45	
(ii)	Current Liabilities						
	Financial Liabilities						
	Borrowings	29	21,561.85		20,037.02		
	Trade Payables				-		
	(i) Total Outstanding dues of micro enterprises and small	30	66.47		316.22		
	enterprises (ii) Total Outstanding dues of creditors other than micro						
	enterprises and small enterprises	30	1,196.27		1,137.87		
	Other Financial Liabilities	31	1,172.99		963.13		
	Other Current Liabilities	32	655.91		772.48		
	Provisions	33	390.82		391.04		
	Sub Total (C)			25,044.31		23,617.76	
	TOTAL EQUITY AND LIABILITIES (A+B+C)			75,290.43		72,749.97	
	Material Accounting Policies, Judgements and Estimates	1 - 5A				<u> </u>	
	See accompanying notes to the financial statements.	6 - 53					

As per our report annexed

For N.A. Jayaraman & Co Chartered Accountants Firm Registration No. 001310S

#### R. Palaniappan

Partner Membership No. 205112

Rajapalayam 29<sup>th</sup> May, 2024 On behalf of the Board of Directors For The Ramaraju Surgical Cotton Mills Limited

Shri P.R.Venketrama Raja Chairman (DIN: 00331406)

N.Vijay Gopal Chief Financial Officer Shri N.R.K.Ramkumar Raja Managing Director (DIN: 01948373)

P.Muthukumar Company Secretary, Mem.No. FCS12904

### CONSOLIDATED STATEMENT OF PROFIT AND LOSS FOR THE YEAR ENDED 31ST MARCH, 2024



	INCOME Revenue from operations	Note No.	For the Year Ended 31-03-2024 36,559.20	(₹ In Lakhs) For the Year Ended 31-03-2023 40.711.00
 	Other Income Total Income ( I+II)	35	579.18 37,138.38	268.21 40,979.21
IV	EXPENSES Cost of Materials Consumed Purchases of Stock- in- Trade Changes in Inventories of Finished Goods and Work-in-Progress Stock Employee Benefit Expenses Finance Cost Depreciation and Amortisation Expenses Other Expenses Total Expenses	36 37 38 39 40 41 42	20,320.77 1,700.77 (201.94) 5,594.48 3,756.54 3,543.14 7,451.13 42,164.89	24,502.71 1,111.75 (348.87) 4,925.42 3,158.65 4,205.75 7,310.67 44,866.08
V VI VII	Profit / (Loss) before tax (III-IV) Tax Expenses / (Savings) Excess Income Tax provision related to earlier years withdrawn Deferred Tax - MAT Credit (taken) / withdrawn related to earlier year Total Tax Expenses / (Savings) Profit / (Loss) for the year before share of Profit of Associates (V - VI)	27	(5,026.51) (82.50) (1,033.86) 414.89 (701.47) (4,325.04)	(3,886.87) (5.83) (915.39) 507.50 (413.72) (3,473.15)
VIII IX X	Share of Net profit after tax of Associates accounted using equity method Profit for the Year (VII + VIII) Other Comprehensive Income Item that will not be reclassified subsequently to Profit and Loss: Remeasurement (Losses) on defined benefit obligation (net) Less: Income tax Savings Add: Deferred Tax (including MAT Credit)		<u>550.62</u> (3,774.42) (26.70) (9.33) <u>9.33</u> (26.70)	<u>547.75</u> (2,925.40) (34.63) (10.08) <u>10.08</u> (34.63)
XI	Fair value Gain on Equity Instruments through OCI (Net) Share of OCI of Associates accounted for using the equity method OCI - Foreign Currency Translation Other Comprehensive Income / (Loss) for the year, net of tax Total Comprehensive Income / (Loss) for the year, net of tax (IX+X) Profit / (Loss) for the attributable to :		(28.70) (0.26) 100.84 (8.68) <u>65.20</u> (3,709.22)	(34.03) (3.83) 0.24 3.53 (34.69) (2,960.09)
	Shareholders of the company Non controlling Interest Total Comprehensive Income for the year attributable to : Shareholders of the company		(3,771.14) (3.28) (3,705.94)	(2,936.73) 11.33 (2,971.42)
XII	Non controlling Interest Earnings per Equity Share of ₹ 10/- each (Basic & Diluted) (In Rupees) (Refer Note No.49) Material Accounting Policies, Judgements and Estimates See accompanying notes to the financial statements.	1 - 5A 6 - 53	(3.28) (93.94)	11.33 (73.46)

### As per our report annexed

For N.A. Jayaraman & Co Chartered Accountants Firm Registration No. 001310S

### **R. Palaniappan** Partner

Membership No. 205112 Rajapalayam

29<sup>th</sup> May, 2024

On behalf of the Board of Directors For The Ramaraju Surgical Cotton Mills Limited

Shri P.R.Venketrama Raja Chairman (DIN: 00331406)

N.Vijay Gopal Chief Financial Officer Shri N.R.K.Ramkumar Raja Managing Director (DIN: 01948373)

P.Muthukumar Company Secretary, Mem.No. FCS12904



### CONSOLIDATED STATEMENT OF CHANGES IN EQUITY FOR THE YEAR ENDED 31<sup>st</sup> MARCH, 2024

A. Equity Share Capital	(₹ in Lakhs)
For the year ended 31-03-2024	Amount
Equity Shares of ₹ 10 each issued, subscribed and fully paid up	
Balance as at 01-04-2023	399.78
Add : Shares allotted pursuant to Rights Issue	181.72
Balance as at 31-03-2024	581.50

For the year ended 31-03-2023	Amount
Balance as at 01-04-2022	399.78
Changes in Equity Share Capital during the year 2022-23	-
Balance as at 31-03-2023	399.78

### B. Other Equity

### For the year ended 31-03-2024

		Res	erves and S	Surplus				Items	of OCI		
Particulars	Capital Reserve	Capital Reserve on Consoli- dation	Securi- ties Premium	General Reserve	Retained Earnings	Non- control- ling Interest	FVTOCI Equity Instru- ments	Re-mea- surements of Defined Benefit Obliga- tions	Share of OCI of Associ- ates	Foreign Currency Trans- lation Reserve	Total Other Equity
Other Equity as at 01-04-2023	17.63	10,486.79	743.92	15,175.71	(572.56)	535.96	-	-	-	3.53	26,390.98
Financial Year 2023-24	-	-	-	-	-	-	-	-	-	-	-
Add/(Less): Rights Issue Allotment during the year	-	-	3,525.42	-	-	-	-	-	-	-	3,525.42
Add/(Less): Rights Issue Expenses	-	-	(51.97)	-	-	-	-	-	-	-	(51.97)
Add/(Less): Profit for the year	-	-	-	-	(3,774.42)	(3.28)	-	-	-	-	(3,777.70)
Add/(Less): Other Comprehensive Income	-	-	-	-	-	-	(0.26)	(26.70)	100.84	(8.68)	65.20
Total Comprehensive Income	-	-	-	-	(4,346.98)	532.68	(0.26)	(26.70)	100.84	(5.15)	26,151.93
Add/(Less): Transfer from OCI	-	-	-	-	(26.96)	-	-	-	-	-	(26.96)
Add/(Less): Transfer Retained Earnings	-	-	-	-	-	-	0.26	26.70	-	-	26.96
Add/(Less): Purchase of NCI Shares in Subsidiary	-	-	-	-	-	(134.15)	-	-	-	-	(134.15)
Add/(Less): Dividend distribution to Shareholders	-	-	-	-	(19.99)	-	-	-	-	-	(19.99)
Other Equity as at 31-03-2024	17.63	10,486.79	4,217.37	15,175.71	(4,393.93)	398.53	-	-	100.84	(5.15)	25,997.79



### For the year ended 31-03-2023

		Res	erves and S	Surplus			Items of OCI				
Particulars	Capital Reserve	Capital Reserve on Consoli- dation	Securi- ties Premium	General Reserve	Retained Earnings	Non- control- ling Interest	FVTOCI Equity Instru- ments	Re-mea- surements of Defined Benefit Obliga- tions	Share of OCI of Associ- ates	Foreign Currency Trans- lation Reserve	Total Other Equity
Other Equity as at 01-04-2022	17.63	10,486.79	743.92	15,175.71	2,441.61	521.36	-	-	-	-	29,387.02
Financial Year 2022-23	-	-	-	-	-	-	-	-	-	-	-
Add/(Less): Profit for the year	-	-	-	-	(2,936.73)	11.33	-	-	-	-	(2,925.40)
Add/(Less): Other Comprehensive Income	-	-	-	-	-	-	(3.83)	(34.63)	0.24	3.53	(34.69)
Total Comprehensive Income	-	-	-	-	(2,936.73)	11.33	(3.83)	(34.63)	0.24	3.53	(2,960.09)
Add/(Less): Transfer from OCI	-	-	-	-	(38.22)		3.83	34.63	(0.24)		0.00
Add/(Less): Profit from Foreign Stepdown Subsidiary	-	-	-	-	0.25	-	-	-	-	-	0.25
Add/(Less): Purchase of NCI Shares in Subsidiary	-	-	-	-		3.27	-	-	-	-	3.27
Add/(Less): Dividend distribution to Shareholders	-	-	-	-	(39.47)	-	-	-	-	-	(39.47)
Other Equity as at 31-03-2023	17.63	10,486.79	743.92	15,175.71	(572.56)	535.96	-	-	-	3.53	26,390.98

As per our report annexed

### For N.A. Jayaraman & Co

Chartered Accountants Firm Registration No. 001310S

### **R. Palaniappan** Partner

Membership No. 205112

Rajapalayam 29<sup>th</sup> May, 2024 On behalf of the Board of Directors For The Ramaraju Surgical Cotton Mills Limited

Shri P.R.Venketrama Raja Chairman (DIN: 00331406)

N.Vijay Gopal Chief Financial Officer Shri N.R.K.Ramkumar Raja Managing Director (DIN: 01948373)

P.Muthukumar Company Secretary, Mem.No. FCS12904 THE RAMARAJU SURGICAL COTTON MILLS LIMITED

### CONSOLIDATED STATEMENT OF CASHFLOWS FOR THE YEAR ENDED $31^{st}$ MARCH, 2024

			(₹ in Lakhs)
		31.03.2024	31.03.2023
Cash flows from Operating Activities			
Net Profit / (Loss) before tax		(5,026.51)	(3,886.87)
Adjustments for reconcile Profit / (Loss) Before Tax to Net Cash Flows			
Depreciation & Amortisation		3,543.14	4,205.75
Finance Cost		3,756.54	3,158.65
Interest Received		(238.62)	(223.32)
(Profit) / Loss on Sale of Assets		(66.04)	(36.72)
Government Grants		(1.45)	(1.45)
Bad Debts		-	54.12
Operating Profit before Working capital Changes		1,967.06	3,270.16
Movement in Working Capital:			
		(826.79)	(88.80)
Inventories		. ,	(2,639.33)
Loans and Advances		2.07	225.91
Trade Payables & Current Liabilities		(0.37)	(1,251.62)
-		2,555.08	(483.68)
Income Tax Paid (Net)		125.38	(67.07)
Net Cash Flows from / (used in) Operating Activities	Α	2,680.46	(550.75)
Cash Flows from Investing Activities :			
Purchase of Property, Plant and Equipments, Intangible Asset and Investment Property Net of Capital Subsidies (Including Capital work-in-progress and Capital advance		(1,743.52)	(6,845.14)
Investment in Shares		(422.43)	(212.15)
Proceeds from Sale Property, Plant and Equipments		495.85	195.64
Interest Received		238.62	22.69
Interest Received Dividend Received		238.62 -	22.69 102.44
	Cash Flows Depreciation & Amortisation Finance Cost Interest Received (Profit) / Loss on Sale of Assets Government Grants Bad Debts Operating Profit before Working capital Changes Movement in Working Capital: Trade Receivables Inventories Loans and Advances Trade Payables & Current Liabilities Cash generated from Operations Income Tax Paid (Net) Net Cash Flows from Investing Activities : Purchase of Property, Plant and Equipments, Intangible Asset and Investment Property Net of Capital Subsidies (Including Capital work-in-progress and Capital advance and payable for capital goods) Investment in Shares Proceeds from Sale Property, Plant and Equipments	Net Profit / (Loss) before taxAdjustments for reconcile Profit / (Loss) Before Tax to NetCash FlowsDepreciation & AmortisationFinance CostInterest Received(Profit) / Loss on Sale of AssetsGovernment GrantsBad DebtsOperating Profit before Working capital ChangesMovement in Working Capital:Trade ReceivablesInventoriesLoans and AdvancesTrade Payables & Current LiabilitiesCash generated from OperationsIncome Tax Paid (Net)Net Cash Flows from Investing Activities :Purchase of Property, Plant and Equipments, Intangible Asset and Investment Property Net of Capital Subsidies (Including Capital work-in-progress and Capital advance and payable for capital goods)Investment in SharesProceeds from Sale Property, Plant and Equipments	Net Profit / (Loss) before tax(5,026.51)Adjustments for reconcile Profit / (Loss) Before Tax to Net Cash Flows3,543.14Depreciation & Amortisation3,543.14Finance Cost3,756.54Interest Received(238.62)(Profit) / Loss on Sale of Assets(66.04)Government Grants(1.45)Bad Debts-Operating Profit before Working capital Changes1,967.06Movement in Working Capital:-Trade Receivables(826.79)Inventories1,413.11Loans and Advances2.07Trade Payables & Current Liabilities(0.37)Cash generated from Operations2,555.08Income Tax Paid (Net)125.38Net Cash Flows from / (used in) Operating ActivitiesACash Flows from Investing Activities :-Purchase of Property, Plant and Equipments, Intangible Asset and Investment Property Net of Capital Subsidies (Including Capital work-in-progress and Capital advance and payable for capital goods)(422.43)Proceeds from Sale Property, Plant and Equipments495.85

CONSOLIDATED STATEMENT OF CASHFLOWS FOR THE YEAR ENDED 31<sup>ST</sup> MARCH, 2024



			(₹ in Lakhs)
		31.03.2024	31.03.2023
C. Cash Flows from Financing Activities :			
Long Term Borrowings			
Proceeds from right issue, Net of issue expenses		3,655.17	-
Proceeds from Long Term Borrowings		6,367.11	14,315.39
Repayment of Long Term Loan		(5,121.34)	(6,122.11)
Short Term Borrowings			
Proceeds / (Repayment) of Deposits - Related Parties		-	(878.03)
Proceeds / (Repayment) of Short Term Borrowings (Net)		1,524.83	2,385.61
Non Controlling Interest		(137.43)	3.52
Payment Dividend		(19.99)	(39.47)
Finance Cost		(3,756.54)	(3,008.66)
Net Cash Flows from / (used in) Financing Activities	С	2,511.81	6,656.25
Net Increase in Cash and Cash Equivalent	D = (A+B+C)	3,760.79	(631.02)
Opening balance of Cash and Cash Equivalents	Е	310.59	941.61
Closing balance of Cash and Cash Equivalents	D+E	4,071.38	310.59

Notes:

(i) The above Statement of Cash Flow has been prepared under 'Indirect Method' as set out in the Ind AS 7 on Statement of Cash Flow.

(ii) Bank Borrowings including Cash Credits are considered as Financing Activities.

(iii) For the purpose of Statement of Cash Flow, Cash and Cash Equivalents comprise the following:

	•	-
PARTICULARS	31.03.2024	31.03.2023
Cash and Cash Equivalents (Refer to Note No. 17)	4,065.74	303.48
Bank Balances other than Cash and Cash Equivalents (Refer to Note No. 18)	5.64	7.11
	4,071.38	310.59



## CONSOLIDATED STATEMENT OF CASHFLOWS FOR THE YEAR ENDED 31<sup>st</sup> MARCH, 2024

		(₹ in Lakhs)
PARTICULARS	2023-24	2022-23
Balance at the beginning of the year		
Consolidated Cash flow from Financing Activities		
Long Term Borrowings	22,236.52	18,642.87
Short Term Borrowings	20,037.02	13,929.81
Sub-total Balance at the beginning of the year	42,273.54	32,572.68
Cash flows during the year		
Proceeds from Long Term Borrowings	6,367.11	9,715.76
Repayment of Long Term Borrowings	(5,121.34)	(6,122.11)
Proceeds from / ( Repayment ) of Short Term Borrowings, net	1,524.83	6,107.21
Sub-total Cash flows during the year	2,770.60	9,700.86
Non-cash changes		
Interest accrual for the year	-	3,008.66
Sub-total Non-cash changes during the year		3,008.66
Balance at the end of the year		
Long Term Borrowings	23,482.29	22,236.52
Short Term Borrowings	21,561.85	20,037.02
Balance at the end of the year	45,044.14	42,273.54
See accompanying notes to the financial statements (Befer to Note No 6 to 53)		

See accompanying notes to the financial statements (Refer to Note No.6 to 53)

### As per our report annexed

For N.A. Jayaraman & Co Chartered Accountants Firm Registration No. 001310S

**R. Palaniappan** Partner Membership No. 205112

Rajapalayam 29<sup>th</sup> May, 2024

### On behalf of the Board of Directors For The Ramaraju Surgical Cotton Mills Limited

Shri P.R.Venketrama Raja Chairman (DIN: 00331406)

N.Vijay Gopal Chief Financial Officer Shri N.R.K.Ramkumar Raja Managing Director (DIN: 01948373)

P.Muthukumar Company Secretary, Mem.No. FCS12904

### 1. Corporate Information

The Ramaraju Surgical Cotton Mills Limited ("the Company", "RSCM") is a Public Limited company domiciled and headquartered in India and incorporated under the provisions of the Companies Act 1913. The Registered office of the Company is located at The Ramaraju Surgical Cotton Mills Premises, P.A.C. Ramasamy Raja Salai, Rajapalayam - 626 117, Tamil Nadu, India. The Company's shares are listed in Metropolitan Stock Exchange of India (MSEI).

The Company is engaged in manufacture of Cotton Yarn, Fabrics, Made-ups and Surgical Dressing. The company is also engaged in generation of electricity from its windmills for its captive requirements.

### 2. Presentation & rounding norms

The financial statements of the Company for the year were approved and adopted by Board of Directors of the Company in their meeting dated 29-05-2024.

The financial statements are presented in Indian Rupees, which is the company's functional currency, rounded to the nearest Lakhs with two decimals. The amount below the round off norm adopted by the company is denoted as Rs. 0.00 Lakhs. Previous year figures have been re-grouped / restated wherever it may be appropriate.

- (ii) Pursuant to General Circular No.39/2014 dated 14-10-2014 issued by Ministry of Corporate Affairs that the disclosures made already under the separate financial statements are not repeated and thus the disclosures that are relevant arising out of consolidation have only been presented.
- (iii) The CFS comprises the financial statements of The Ramaraju Surgical Cotton Mills Limited, its Subsidiaries including step down subsidiary hereinafter collectively referred as 'Group' and its Associates. The list of companies which are included in consolidation and the Parent's holding and voting rights therein are as under:

Name of the Subsidiany	% of ownership interest			
Name of the Subsidiary	<b>31-03-2024</b> 31-03-2			
Madras Chipboard Limited	75.01	75.01		
Taram Textiles LLC, USA	100.00	100.00		
Name of the Step Down Subsidiary				
Taram Textiles Online, Inc., USA	70.02	70.02		



The following companies are considered as Associates based on existence of significant influence over such companies:

Name of the Company	% of Shareholding & Voting Pov			
Name of the Company	31-03-2024	31-03-2023		
The Ramco Cements Limited	1.40	1.40		
Ramco Industries Limited	0.16	0.16		
Ramco Systems Limited	0.04	0.04		
Rajapalayam Mills Limited	1.83	1.83		
Sri Vishnu Shankar Mill Limited	0.75	0.75		
Shri Harini Media Limited	2.65	2.65		

The above companies are incorporated in India and financial statements of the respective companies are drawn up to the same reporting date as that of the Parent (i.e.) 31-3-2023.

- (iv) The Company has considered its operating cycle to be 12 months for the purpose of Current and Non-current classification of assets and liabilities.
- (v) An asset is classified as current when it is expected to be realised or intended to be sold or consumed in the normal operating cycle or held primarily for the purpose of trading or expected to be realised within 12 months after the reporting period or cash or cash equivalents unless restricted from being exchanged or used to settle a liability 12 months after the reporting period. All other assets are classified as non-current.
- (vi) A liability is classified as current when it is expected to be settled in normal operating cycle or held primarily for the purpose of trading or due for settlement within 12 months after the reporting period or there is no unconditional right to defer the settlement of the liability for at least 12 months after the reporting period. All other liabilities are classified as non-current.
- (vii) The CFS are presented in Indian Rupees rounded to the nearest Lakhs with two decimals. The amount below the round off norm adopted by the Company is denoted as 0.00 Lakhs.
- (viii) The CFS comprises the financial statements of The Ramaraju Surgical Cotton Mills Limited and its Subsidiary & Associate Companies. The following companies are considered as Associates based on existence of significant influence over such companies:
- (ix) Previous year figures have been regrouped / restated, wherever necessary and appropriate.

### 3. Principles of Consolidation

(a) The financial statements of the Parent and its subsidiaries have been consolidated on a line-by-line basis by adding together the book value of like items of assets, liabilities, income and expenses, after elimination of intra-group balances and intra-group transactions resulting in unrealized Profits/Losses.



- (b) The CFS has been prepared using uniform accounting policies for like transactions and other events in similar circumstances and is presented, to the extent possible, in the same manner as the Parent's separate financial statements.
- (c) Non-controlling interest in the net assets of subsidiaries is identified and presented in the Consolidated Balance Sheet separately from liabilities and equity of the Parent's shareholders. Non-controlling interest in the net assets of subsidiary consists of :
  - (a) The amount of subscribed equity share capital attributable to non-controlling interest during the year.
  - (b) The movement of non-controlling interest in equity since the date the parent subsidiary relationship came into existence.
- (d) The CFS includes the share of profit/loss of the associate companies that are accounted for using equity method in accordance with Ind AS 28. Accordingly, the share of profit/ loss of the associates (the loss being restricted to the cost of investment) has been added/ deducted from the cost of investment. The most recent available financial statements of the associates are used in applying the equity method.
- (e) Under equity method of accounting, the investments are initially recognized at the fair value of net asset of Associate Companies from the date on which it becomes an associate and any difference between the cost of the investment and the Parent's share of the net fair value of the investee's identifiable assets and liabilities is accounted for as follows:
  - (i) Any excess of the entity's share of the net fair value of the investee's identifiable assets and liabilities over the cost of the investment is recognised directly in equity as capital reserve in the period in which the investment is acquired.
  - Subsequently, the carrying amount of investment is adjusted to recognize the share of post-acquisition profits or losses of its Associates in the Parent's Statement of Profit & Loss.
  - (iii) The equity method shall be discontinued from the date when the investment ceases to be an Associate and it shall measure the retained interest shall be measured at fair value. The fair value of the retained interest shall be regarded as its fair value on initial recognition as a financial asset. The difference between the fair value of retained interest & any proceeds from disposing of a part interest in the Associate and the carrying amount of investment at the date the equity method was discontinued will be recognized in profit or loss.
- (f) Dividend received or receivable from Associates are recognized as a reduction in the carrying amount of the Investment.



- (g) Unrealised gains on transactions between the Group and its associates are eliminated to the extent of the Company's interest in these entities. Unrealised losses are also eliminated to the extent of the Group's interest in these entities unless the transaction provides evidence of an impairment of the asset transferred.
- (h) At each reporting date, the Group determines whether there is any objective evidence that the investment in the associate is impaired. If there is such evidence, the Group provides for impairment as the difference between the recoverable amount of the associate and its carrying value, and then recognizes the loss as 'Share of profit of an associates' in the Statement of Profit & Loss.

### 4. Statement of Compliance

The financial statements are prepared in accordance with Indian Accounting Standards (Ind AS) notified under section 133 of the Companies Act, 2013 read with Companies (Indian Accounting Standards) Rules 2015, as amended from time to time, presentation requirements of Division II of Ind AS compliant Schedule III to the Companies Act, 2013 and guidelines issued by the Securities and Exchange Board of India, wherever applicable.

# 5. Amendments to the existing accounting standards issued and effective from 01-04-2023 onwards

The details of amendment to the existing standards that are relevant to the Company with effect from 01-04-2023 are given below:

The amendment to Ind AS 1 on 'Presentation of financial statements' stipulates that the entity shall disclose material accounting policy information rather than significant accounting policies. Accounting policy information is considered material when accounting policy is related to a material transaction, event, or condition and involves either a change in accounting policy or one or more permissible accounting policy choices or accounting policy development in the absence of specific standard, or significant judgment or assumptions involved in applying such policy, or complexity of accounting requiring one or more application of Ind AS.

Accordingly, the company has revised its accounting policy disclosures (Refer Note No.5) by specifically providing only material accounting policies ensuring no obscuring information. The above amendment has no financial effect on company.

### 5A. Material Accounting Policies

### A. Inventories

Raw-materials, Stores & Spares, Fuel, Packing materials etc., are valued at cost, determined on a weighted average basis, or net realisable value whichever is lower. However, these items are considered to be realisable at cost, if the finished products, in which they will be used, are expected to be sold at or above cost.



- (II) Process stock is valued at weighted average cost including the cost of conversion With systematic allocation of production overheads based on normal capacity of Production facilities but excluding borrowing cost, or net realisable value whichever is lower.
- (III) Finished goods are valued at weighted average cost or net realisable value whichever is lower.

### B. Statement of Cash Flows

- (I) Cash flows from operating activities is presented using Indirect Method.
- (II) Cash and cash equivalents for the purpose of Statement of Cash Flows comprise cash and cheques in hand, bank balances, demand deposits with banks where the original maturity is three months or less and other short-term highly liquid investments, which are subject to insignificant risk of changes in value.
- (III) Bank Borrowings including Bank overdrafts / Cash Credit, which are repayable on demand, form an Integral part of the Company's cash management.

### C. Income Taxes

- (I) Current tax is the amount of tax payable on the taxable income for the year as determined in accordance with the tax rates (and tax laws) that have been enacted at the reporting date.
- (II) Current tax assets and liabilities are offset, when the Company has legally enforceable right to set off the recognised amounts and intends to settle the asset and the liability on a net basis.
- (III) Deferred tax is recognised using the balance sheet approach on temporary differences between the tax bases of assets and liabilities and their carrying amounts for financial reporting at the reporting date.
- (IV) Deferred tax assets and liabilities are measured at the tax rates that are expected to apply in the year where the asset is realised or the liability is settled, based on tax rates (and tax laws) that have been enacted or substantively enacted at the reporting date.
- (V) Deferred tax assets and liabilities are offset if such items relate to taxes on income levied by same governing tax laws and the Company has legally enforceable right to set off current tax assets against current tax liabilities.
- (VI) Both current tax and deferred tax relating to items recognised outside the Profit or Loss is recognised in Other Comprehensive Income.



### D. Property, plant and equipments (PPE)

- (I) PPEs are stated at cost of acquisition or construction less accumulated depreciation and impairment losses if any, except freehold land, which is carried at cost. The cost include directly attributable cost of bringing the asset to its working condition for the intended use and borrowing cost if capitalisation criteria are met.
- (II) Spares, which meet the definition of PPE, are capitalised from the date when it is available for use. The company identifies the significant parts of plant and equipment separately, which are required to be replaced at intervals. Such parts are depreciated separately based on their specific useful lives.
- (III) The present value of the expected cost for the decommissioning of PPE after its use, if materially significant, is included in the cost of the respective asset when the recognition criteria are met.
- (IV) Capital Expenditure on tangible assets for research and development is classified as PPE and is depreciated based on the estimated useful life. Other expenditure incurred for research and development are expensed under the respective heads of accounts in the year in which it is incurred.
- (V) The Company follows the useful lives of the significant parts of certain class of PPE on best estimate basis upon technical advice, as detailed below, that are different from the useful lives indicated under Part C of Schedule II of the Companies Act, 2013

Asset Type	Useful Life Ranging from
Building	3 to 60 years
Textile Machines / Equipment	7 to 25 years
Wind Mills	5 to 30 years
HFO / DG Set	7 to 15 years
Solar Panel	25 years
Furniture and Fixtures	3 to 10 years
Electrical Machineries	3 to 15 years
Motor cars given to employees as per company's scheme	6 to 8 years

(VI) PPE acquired in full or part exchange for another asset are recorded at the fair market value or the net book value of the asset given up, adjusted for any balance transaction amount. Fair market value is determined either for the assets acquired or for asset given up, whichever is more clearly evident.



- (VII) Depreciation is the systematic allocation of the depreciable amount of an asset over its useful life on a straight-line method. The depreciable amount for assets is the cost of an asset, or other amount substituted for cost, less 5% being its residual value, except for process control systems whose residual value is considered as Nil.
- (VIII) Depreciation for PPE on additions is calculated on pro-rata basis from the date of such additions. For deletion/disposals, the depreciation is calculated on pro-rata basis up to the date on which such assets have been discarded / sold.
- (IX) The residual values, useful lives and methods of depreciation of property, plant and equipment are reviewed at each reporting date and adjusted prospectively, if appropriate.

### E. Capital Work in progress / Capital Advances

- (I) Capital work in progress includes cost of property, plant and equipment under Installation, under development including related expenses and attributable interest as at the reporting date.
- (II) Advances given towards acquisition / construction of PPE outstanding at the reporting date are disclosed as 'Capital Advances' under 'Other Non-Current Assets'.

### F. Leases

### Company as a Lessee

- (I) Ind AS 116 requires lessees to account for all leases under a single on-balance sheet model. The Company, as a lessee, upon transition to Ind AS 116, elected to measure the lease liability for all leases whose non-cancellable leases is more than 12 months, at the present value of remaining lease payments discounted using the incremental borrowing rate at the date of initial application and recognise the rightof-use asset at an amount equal to the lease liability, adjusted for prepaid lease payments recognised in the balance immediately before the date of initial application.
- (II) The company recognises a right-of-use asset (RoU) and a lease liability at the lease commencement date for all leases whose non-cancellable leases is more than 12 months.
- (III) The RoU is subsequently depreciated using the straight-line method from the commencement date to the earlier of the end of the useful life of the right-of-use asset or the end of the lease term, as follows:

Asset Type	Useful Life				
Land	99 years				



- (IV) The estimated useful lives of right-of-use assets are determined on the same basis as those of property, plant and equipment. In addition, the right-of-use asset is periodically reduced by impairment losses, if any, and adjusted for certain remeasurements of the lease liability
- (V) The lease liability is measured at amortised cost using the effective interest method. It is remeasured when there is a change in future lease payments arising from a change in an index or rate, if there is a change in the company's estimate of the amount expected to be payable under a residual value guarantee, or if company changes its assessment of whether it will exercise a purchase, extension or termination option.
- (VI) When the lease liability is remeasured in this way, a corresponding adjustment is made to the carrying amount of the right-of-use asset, or is recorded in the Statement of Profit or Loss if the carrying amount of the right-of-use asset has been reduced to zero.
- (VII) The Company presents right-of-use assets that do not meet the definition of investment property in 'Property, Plant and Equipment' and Lease liabilities as a separate line item on face of the Balance sheet.
- (VIII) The Company has opted not to recognise right-of-use assets and lease liabilities for short-term leases that have a lease term of 12 months or less. The company recognises the lease payments associated with these leases as an expense on a straight-line basis over the lease term.

### Lease Improvements

- (IX) Lease improvements on a right-of-use asset (RoU) made by the Company, which enhance the value, functionality, or extend the useful life of the leased asset, shall be recognized as assets and capitalized in the same category of RoU asset under 'Property, Plant and Equipment', if capitalization criteria are met.
- (X) Lease improvements recognized as assets shall be initially measured at cost, which includes all directly attributable costs incurred to bring the improvements to their present condition and location.
- (XI) The lease improvements on RoU assets are depreciated using the straight line method from the commencement date to the earlier of the end of the useful life of lease improvement or the end of the lease term.

### Company as a Lessor

(XII) Operating lease receipts are recognised in the Statement of Profit and Loss on straight-line basis over the lease terms except where the payments are structured to increase in line with the general inflation to compensate for the expected inflationary cost increases.

### G. Revenue from Operations

### (I) Sale of Products including Scrap Sales

Revenue from product sales including scrap sales is recognized at the point in time when the obligation of delivery of goods is fulfilled in accordance with the agreed delivery terms while control of such goods is transferred to customers. The transaction price is the amount of consideration to which the company expects to be entitled in exchange for transferring goods to the customer. The Company provides discounts to customers on the achievement of the performance criteria based on agreed terms and conditions. There is no significant financing component with regard to sale of products for the company as per Ind AS 115.

### (II) Power Generated from Windmills

Power generated from windmills that are covered under wheeling & banking arrangement with TANGEDCO are consumed at Mills. The monetary values of such power generated that are captively consumed are not recognized as revenue but have been set off against the cost of Power & Fuel.

The Value of unadjusted units available if any, at the end of financial year and sold to the Electricity Board at an agreed rate / tariff rate are recognized and shown as income from Wind Mills.

### (III) Other Income

Interest income is recognised using the Effective Interest Rate (EIR) method. EIR is the rate that exactly discounts the estimated future cash payments or receipts over the expected life of the financial instrument or a shorter period where appropriate, the gross carrying amount of the financial asset or to the amortised cost of a financial liability.

Dividend income is recognised when the Company's right to receive dividend is established.

Rental income from operating lease on investment properties is recognised on a straight-line basis over the term of the relevant lease.

### H. Employee Benefits

### Short term employee benefits

(I) Short-term employee benefits viz., Salaries and Wages are recognized as an expense at the undiscounted amount in the Statement of Profit and Loss for the year in which the related service is rendered.



### **Post-employment benefits**

### **Defined Contribution Plan**

- (II) The Company contributes monthly to Employees' Provident Fund & Employees' Pension Fund administered by the Employees' Provident Fund Organisation, Government of India, at 12% of employee's basic salary.
- (III) The Company contributes to Superannuation Fund at a sum equivalent to 15% of the officer's eligible basic salary as the case may be, based on the option exercised by such officers.
- (IV) Contributions to Provident Fund and Superannuation Fund are recognized as an expense in the Statement of Profit and Loss for the year in which the employees have rendered services. There are no further obligations except for the above said contributions.

### Defined Benefit Plan

- (V) The Company contributes to Defined Benefit Plan viz., an approved Gratuity Fund, for its employees including employees in subsidiary company. It is in the form of lump sum payments to vested employees on resignation, retirement, death while in employment or on termination of employment, for an amount equivalent to 15 days' basic salary for each completed year of service. Vesting occurs upon completion of five years of continuous service. Based on the valuation by an independent external actuary, the Company makes annual contributions to "The Ramaraju Surgical Cotton Mills Limited Employees Gratuity Fund" administered by the trustees and managed by LIC of India, as at the reporting date using Projected Unit Credit method.
- (VI) Remeasurement of net defined benefit asset / liability comprising of actuarial gains or losses arising from experience adjustments and changes in actuarial assumptions are charged / credited to other comprehensive income in the period in which they arise and immediately transferred to retained earnings. Other costs are accounted in the Statement of Profit and Loss.

### Other long term employee benefits

(VII) The Company provides for expenses towards compensated absences provided to its employees. The expense is recognized at the present value of the amount payable determined based on an independent external actuarial valuation as at the Balance Sheet date, using Projected Unit Credit method. The Company presents the entire compensated absences as 'Short-term provisions' since employee has an unconditional right to avail the leave at any time during the year.

### I. Government Grants

- (I) Government grants are recognised at fair value where there is a reasonable assurance that the grant will be received and all the attached conditions are complied with.
- (II) In case of revenue related grant, the income is recognised on a systematic basis over the period for which it is intended to compensate an expense and is disclosed under "Other operating revenue" or netted off against corresponding expenses wherever appropriate. Receivables of such grants are shown under "Other Financial Assets".
- (III) Government Grants related to assets have been deducted in arriving all the carrying amount of the respective assets
- (IV) Export benefits are accounted for in the year of exports based on eligibility and when there is no uncertainty in receiving the same. Receivables of such benefits are shown under "Other Financial Assets".

### J. Impairment of Non- Financial Assets

- (I) The carrying amount of assets i.e property, plant and equipment including right-ofuse asset, investment properties, cash generating units and intangible assets other than inventories & deferred tax assets, are reviewed for impairment at each reporting date, if there is any indication of impairment based on internal and external factors.
- (II) Non-financial assets are treated as impaired when the carrying amount of such asset exceeds its recoverable value. After recognition of impairment loss, the depreciation for the said assets is provided for remaining useful life based on the revised carrying amount, less its residual value if any, on straight-line basis

### K. Provisions, Contingent Liabilities and Contingent Assets

- (I) Provisions involving substantial degree of estimation in measurement are recognised when there is a present obligation as a result of past events and it is probable that there will be an outflow of resources embodying economic benefits in respect of which a reliable estimate can be made.
- (II) Provisions are discounted if the effect of the time value of money is material, using pre-tax rates that reflects the risks specific to the liability. When discounting is used, an increase in the provisions due to the passage of time is recognised as finance cost. These provisions are reviewed at each Balance Sheet date and adjusted to reflect the current best estimates.
- (III) Insurance claims are accounted on the basis of claims admitted or expected to be admitted and to the extent that the amount recoverable can be measured reliably and it is reasonable to expect ultimate collection. Any subsequent change in the recoverability is provided for. Contingent Assets are not recognised.

(IV) Contingent liability is a possible obligation that may arise from past events and its existence will be confirmed only by occurrence or non-occurrence of one or more uncertain future events not wholly within the control of the Company or it is not probable that an outflow of resources embodying economic benefits will be required to settle the obligation and the same are not recognised but disclosed in the financial

### L. Intangible Asset

statements.

THE RAMARAJU

SURGICAL COTTON

- (I) The costs of computer software acquired and its subsequent improvements are capitalised. Internally generated software is not capitalized and the expenditure is recognized in the Statement of Profit and Loss in the year in which the expenditure is incurred.
- (II) The useful lives of intangible assets are assessed as either finite or indefinite. Intangible Assets with finite lives are carried at cost less accumulated amortisation and impairment losses if any and are amortised over their estimated useful life based on straight-line method. The Company do not have any intangible assets with indefinite lives. The estimated useful lives of intangible assets with finite lives are assessed by the internal technical team as detailed below:

Nature of Intangible Assets	Useful Life Ranging from
Intangible assets	6 – 10 Years

- (III) The intangible assets that are under development phase are carried at cost including related expenses and attributable interest, and are recognised as Intangible assets under development.
- (IV) The useful lives and methods of amortisation of intangible asset are reviewed at each reporting date and adjusted prospectively, if appropriate.

### M. Investment Properties

- (I) An investment in land or buildings both furnished and unfurnished, which are held for earning rentals or capital appreciation or both rather than for use in the production or supply of goods or services or for administrative purposes or sale in the ordinary course of business, are classified as investment properties.
- (II) Investment properties are stated at cost, net of accumulated depreciation and impairment loss, if any except freehold land, which is carried at cost.
- (III) The company identifies the significant parts of investment properties separately, which are required to be replaced at intervals. Such parts are depreciated separately based on their specific useful lives determined on best estimate basis upon technical advice.

(IV) Depreciation on investment properties are calculated on straight-line method based on useful life of the significant parts as detailed below, that are different from the useful lives as indicated under Part C of Schedule II of the Companies Act, 2013:

Asset type	Useful life
Buildings under Investment properties	60 years

(V) The residual values, useful lives and methods of depreciation of investment properties are reviewed at each reporting date and adjusted prospectively, if appropriate.

### N. Operating Segments

- (I) Operating segments are identified on the basis of nature and usage of products and reported in a manner consistent with the internal reporting provided to chief operating decision maker.
- (II) The company's business operation comprises of three operating segments viz.,Surgical,Textile and Windmills

### O. Financial Instruments

(I) The Company initially determines the classification of financial assets and liabilities. After initial recognition, no re-classification is made for financial assets, which are categorised as equity instruments at FVTOCI, and financial assets / liabilities that are specifically designated as FVTPL. However, other financial assets are re-classifiable when there is a change in the business model of the Company.

### Fair Value Hedge

(II) Changes in the fair value of forwards contracts that are designated and qualify as fair value hedges are recognized in the income statement, together with the changes in the fair value of the hedged item that are attributable to the hedged risk. If the hedge no longer meets the criteria for hedge accounting, changes in the fair value of the hedged item attributable to the hedged risk are no longer recognized in the income statement.

When a hedged item in a fair value hedge is a firm commitment (or a component thereof) to acquire an asset or assume a liability, the initial carrying amount of the asset or the liability that results from the entity meeting the firm commitment is adjusted to include the cumulative change in the fair value of the hedged item that was recognised in the balance sheet, with a corresponding gain or loss recognized in Profit or Loss.



### P. Financial Assets

(I) Financial assets comprise of investments in equity, loans, trade receivables, cash and cash equivalents and other financial assets.

### Initial recognition and measurement

- (II) All financial assets are recognised initially at fair value plus, in the case of financial assets not recorded at fair value through profit or loss (FVTPL), transaction costs that are attributable to the acquisition of the financial asset. However, Trade receivables that do not contain a significant financing component are measured at transaction price.
- (III) Where the fair value of a financial asset at initial recognition is different from its transaction price, the difference between the fair value and the transaction price is recognised as a gain or loss in the Statement of Profit and Loss at initial recognition if the fair value is determined through a quoted market price in an active market for an identical asset (i.e. level 1 input) or through a valuation technique that uses data from observable markets (i.e. level 2 input).
- (IV) In case the fair value is not determined using a level 1 or level 2 input as mentioned above, the difference between the fair value and transaction price is deferred appropriately and recognised as a gain or loss in the Statement of Profit and Loss only to the extent that such gain or loss arises due to a change in factor that market participants take into account when pricing the financial asset

### Subsequent measurement

- (V) For subsequent measurement, the Company classifies a financial asset in accordance with the below criteria:
  - (a) The Company's business model for managing the financial asset and,
  - (b) The contractual cash flow characteristics of the financial asset.

Based on the above criteria, the Company classifies its financial assets into the following categories:

Classification	Name of Financial Asset
Amortised cost	Trade receivables, Loans to subsidiaries, associates, employees and related parties, deposits, IPA receivable, interest receivable, unbilled revenue and other advances recoverable in cash.
FVTOCI	Equity investments in companies (including compound financial instrument, which qualify as equity under Ind AS 32) other than Subsidiaries & Associates as an irrevocable option exercised at the time of initial recognition.
FVTPL	Forward exchange contracts.



(VI) Financial assets are measured at FVTPL except for those financial assets whose contractual terms give rise to cash flows on specified dates that represents solely payments of principal and interest thereon, are measured as detailed below depending on the business model:

Classification	Business Model
Amortised cost	The objective of the Company is to hold and collect the contractual cash flows till maturity. In other words, the Company do not intend to sell the instrument before its contractual maturity to realise its fair value changes.
FVTOCI	The objective of the Company is to collect its contractual cash flows and selling financial assets.

- (VII) The Company has accounted for its investments in subsidiaries and associates at cost.
- (VIII) For impairment purposes, significant financial assets are tested on individual basis at each reporting date. Other financial assets are assessed collectively in groups that share similar credit risk characteristics. Accordingly, the impairment testing is done on the following basis

Name of Financial Asset	Impairment testing methodology
Trade receivables	The Company uses simplified approach wherein Expected Credit Loss model (ECL) is applied. The ECL over lifetime of the assets are estimated by using a provision matrix which is based on historical loss rates reflecting current conditions and forecasts of future economic conditions which are grouped on the basis of similar credit characteristics such as nature of industry, customer segment, past due status and other factors that are relevant to estimate the expected cash loss from these assets.
Other Financial assets	When the credit risk has not increased significantly, 12 month ECL is used to provide for impairment loss. When there is significant change in credit risk since initial recognition, the impairment is measured based on probability of default over the lifetime. If, in a subsequent period, credit quality of the instrument improves such that there is no longer a significant increase in credit risk since initial recognition, then the entity reverts to recognising impairment loss allowance based on 12 month ECL.

### Q. Financial Liabilities

(I) Financial liabilities comprise of Borrowings, Trade payables, Lease Liabilities and other financial liabilities.

### Initial recognition and measurement

- (II) All financial liabilities are recognised initially at fair value minus, in the case of financial liabilities not recorded at fair value through profit or loss (FVTPL), transaction costs that are attributable to the acquisition of the financial liability.
- (III) Where the fair value of a financial liability at initial recognition is different from its transaction price, the difference between the fair value and the transaction price is recognised as a gain or loss in the Statement of Profit and Loss at initial recognition if the fair value is determined through a quoted market price in an active market for an identical asset (i.e. level 1 input) or through a valuation technique that uses data from observable markets (i.e. level 2 input).
- (IV) In case the fair value is not determined using a level 1 or level 2 input as mentioned above, the difference between the fair value and transaction price is deferred appropriately and recognised as a gain or loss in the Statement of Profit and Loss only to the extent that such gain or loss arises due to a change in factor that market participants take into account when pricing the financial liability.

### Subsequent measurement

- (V) All financial liabilities of the Company are subsequently measured at amortised cost using the effective interest method except for certain items like foreign exchange forward contracts that do not qualify for hedge accounting are measured at fair through profit or loss (FVTPL).
- (VI) Transaction cost of financial guarantee contracts that are directly attributable to the issuance of the guarantee are recognised initially as a liability at fair value. Subsequently, the liability is measured at the higher of the amount of loss allowance determined as per impairment requirements of Ind AS 109 and the amount recognised less cumulative amortization.

### R. Fair Value measurement

(I) The fair value of an asset or a liability is measured using the assumptions that the market participants would use when pricing the asset or liability, assuming that the market participants act in the economic best interest.



(II) All assets and liabilities for which fair value is measured and disclosed in the financial statements are categorised within fair value hierarchy based on the lowest level input that is significant to the fair value measurement as a whole. The fair value hierarchy is described as below:

Level 1: Unadjusted quoted prices in active markets for identical assets or liabilities

Level 2: Valuation techniques for which the lowest level inputs that are significant to the fair value measurement is directly or indirectly observable.

Level 3: Valuation techniques for which the lowest level inputs that are significant to the fair value measurement is unobservable.

- (III) For assets and liabilities that are recognised in the Balance sheet on a recurring basis, the company determines whether transfers have occurred between levels in the hierarchy by reassessing categorisation at the end of each reporting period (i.e) based on the lowest level input that is significant to the fair value measurement as a whole.
- (IV) For the purpose of fair value disclosures, the company has determined the classes of assets and liabilities based on the nature, characteristics and risks of the assets or liabilities and the level of the fair value hierarchy as explained above.

### S. Significant Estimates and Judgements

The preparation of the financial statements requires management to make judgements, estimates and assumptions that affect the reported amounts of revenues, expenses, assets and liabilities and the accompanying disclosures, and the disclosure of contingent liabilities. Actual results could vary from these estimates. The estimates and underlying assumptions are reviewed on an on-going basis. Revisions to accounting estimates are recognised in the period in which the estimate is revised if the revision effects only that period or in the period of the revision or future periods, if the revision affects both current and future years. Accordingly, the management has applied the following estimates / assumptions / judgements in preparation and presentation of financial statements:

### (I) Revenue Recognition

Significant management judgement is exercised in determining the transaction price and discounts to customer, which is based on market factors namely demand and supply. The Company offers credit period to customers for which there is no financing component.



### (II) Property, Plant and Equipment, Intangible Assets and Investment Properties

The residual values and estimated useful life of PPEs, Intangible Assets and Investment Properties are assessed by the technical team at each reporting date by taking into account the nature of asset, the estimated usage of the asset, the operating condition of the asset, past history of replacement and maintenance support. Upon review, the management accepts the assigned useful life and residual value for computation of depreciation/ amortisation. Also, management judgement is exercised for classifying the asset as investment properties or vice versa.

### (III) Current Taxes

Calculations of income taxes for the current period are done based on applicable tax laws under old tax regime and management's judgement by evaluating positions taken in tax returns and interpretations of relevant provisions of law and applicable judicial precedents.

The Company has not opted for new tax regime in view of the benefits available under existing tax regime.

### (IV) Deferred Tax Asset

Significant management judgement is exercised by reviewing the deferred tax assets at each reporting date to determine the amount of deferred tax assets that can be retained / recognised, based upon the likely timing and the level of future taxable profits together with future tax planning strategies.

### (V) Provisions

The timing of recognition requires application of judgement to existing facts and circumstances that may be subject to change. The litigations and claims to which the company is exposed are assessed by the management and in certain cases with the support of external experts. The amounts are determined by discounting the expected future cash flows at a pre-tax rate that reflects the current market assessments of the time value of money and the risks specific to the liability.

### (VI) Segment Reporting

Management judgement is exercised to aggregate two or more business segments as single operating segment, based on economic characteristics, products, production process and types of customer, which are similar in nature.

### (VII) Contingent Liabilities

Management judgement is exercised for estimating the possible outflow of resources, if any, in respect of contingencies / claims / litigations against the Company as it is not possible to predict the outcome of pending matters with accuracy.

### (VIII) Classification of Investment

Management judgement is exercised in determining the following criteria while making classification of investments:

- the intention of the Company to sell the investment immediately;
- the sale is highly probable;
- it is unlikely that significant change to the sale plan will be made and;
- that plan will not be withdrawn.

Based on this judgement, the investments are classified as "Investment held for sale", if all the above criteria are met and continue to classify the investment as "Non-current investment", if the above criteria are not met.

### (IX) Impairment of Trade receivables

The impairment for trade receivables are done based on assumptions about risk of default and expected loss rates. The assumptions, selection of inputs for calculation of impairment are based on management judgement considering the past history, market conditions and forward looking estimates at the end of each reporting date.

# (X) Impairment of Non-financial assets (PPE/Intangible Assets/Investment Properties)

The impairment of non-financial assets is determined based on estimation of recoverable amount of such assets. The assumptions used in computing the recoverable amount are based on management judgement considering the timing of future cash flows, discount rates and the risks specific to the asset.

### (XI) Impairment of Investments in Subsidiaries / Associates

Significant management judgement is exercised in determining whether the investment in subsidiaries / associates are impaired or not is on the basis of its nature of long term strategic investments and business projections.



### (XII) Defined Benefit Plans and Other long term benefits

The cost of the defined benefit plan and other long-term benefits, and the present value of such obligation are determined by the independent actuarial valuer. An actuarial valuation involves making various assumptions that may differ from actual developments in future. Management believes that the assumptions used by the actuary in determination of the discount rate, future salary increases, mortality rates and attrition rates are reasonable. Due to the complexities involved in the valuation and its long-term nature, this obligation is highly sensitive to changes in these assumptions. All assumptions are reviewed at each reporting date.

### (XIII) Determination of lease term of contracts as non-cancellable term

Significant management judgement is exercised in determining the lease term as non-cancellable term of the lease, together with any periods covered by an option to extend the lease if it is reasonably certain to be exercised, or any periods covered by an option to terminate the lease, if it is reasonably certain not to be exercised, by considering all relevant factors that create an economic incentive for it to exercise either the renewal or termination.

### (XIV) Fair value measurement of financial instruments

When the fair values of financial assets and financial liabilities could not be measured based on quoted prices in active markets, management uses valuation techniques including the Discounted Cash Flow (DCF) model, to determine its fair value The inputs to these models are taken from observable markets where possible, but where this is not feasible, a degree of judgement is exercised in establishing fair values. Judgements include considerations of inputs such as liquidity risk, credit risk and volatility.

### (XV) Interests in other entities

Significant management judgement is exercised in determining the interests in other entities. The management believes that wherever there is a significant influence over certain companies belonging to its group, such companies are treated as Associate companies even though it holds less than 20% of the voting rights.

THE RAMARAJU SURGICAL COTTON MILLS LIMITED

# NOTES TO CONSOLIDATED FINANCIAL STATEMENTS

# Property, Plant & Equipment Note No. 6

(₹ in Lakhs)

			Gross Block	Block			Depreciation	iation		Net Block	lock
Particulars	Year	As at the begin- ning of the year	Additions	Deduc- tions/ Adjust- ments	As at the end of the year	As at the begin- ning of the year	For the year (Note No.39)	Deduc- tions/ Adjust- ments	As at the end of the year	As at the end of the year	As at the begin- ning of the year
	2023-24	2,834.55	•	1.77	2,832.78	•	•	•	•	2,832.78	2,834.55
Laria - Freerioia	2022-23	2,834.55	•	•	2,834.55	•	•		•	2,834.55	2,834.55
	2023-24	372.93	60.95	•	433.88	7.54	3.98	•	11.52	422.36	365.39
Laria- high of use assets	2022-23	372.93	•	•	372.93	3.77	3.77		7.54	365.39	369.16
	2023-24	9,753.22	481.50	•	10,234.72	2,196.13	322.42	•	2,518.55	7,716.17	7,557.09
Dunungs	2022-23	6,693.97	3,059.94	0.69	9,753.22	1,934.50	261.64	0.01	2,196.13	7,557.09	4,759.47
Dividination Direct of the constants	2023-24	227.97	106.67	•	334.64	6.53	22.24	•	28.77	305.87	221.44
	2022-23	•	227.97	•	227.97	-	6.53	•	6.53	221.44	ı
	2023-24	38,129.94	1,070.30	1,131.14	38,069.10	21,131.50	2,799.08	703.60	23,226.98	14,842.12	16,998.44
rian and macinnery	2022-23	32,854.57	5,708.75	433.38	38,129.94	17,753.01	3,656.30	277.81	21,131.50	16,998.44	15,101.56
	2023-24	3,398.12	150.08	3.17	3,545.03	2,168.92	202.62	2.68	2,368.86	1,176.17	1,229.20
Electrical Machinery	2022-23	2,736.85	664.62	3.35	3,398.12	1,995.50	176.11	2.69	2,168.92	1,229.20	741.35
Europhico 8 Office Equipments	2023-24	675.86	119.37	•	795.23	328.67	98.66	•	427.33	367.90	347.19
rummure a Omce Equipments	2022-23	381.91	294.36	0.41	675.86	263.20	65.72	0.25	328.67	347.19	118.71
	2023-24	336.92	55.57	•	392.49	163.02	35.44	-	198.46	194.03	173.90
VELICIES	2022-23	331.78	26.25	21.11	336.92	151.04	31.11	19.13	163.02	173.90	180.74
Total	2023-24	55,729.51	2,044.44	1,136.08	56,637.87	26,002.31	3,484.44	706.28	28,780.47	27,857.40	29,727.20
- 008	2022-23	46,206.56	9,981.89	458.94	55,729.51	22,101.02	4,201.18	299.89	26,002.31	29,727.20	24,105.54

Other Disclosures:

(a) Borrowings cost have been capitalised in Property, Plant and Equipment for current year - NIL (PY: ₹ 222.28 Lakhs/-).

The company has received a sum of ₹ 369.43 Lakhs/- (PY: NIL) as capital subsidy. The subsidy has been directly credited against the carrying value of the respective plant and machinery. (b) All the Fixed Assets has been pledged as security for borrowings.
(c) The company has received a sum of ₹ 369.43 Lakhs/- (PY: NIL) as capital subsic (d) All the title deeds of immovable properties are held in the name of the Company.
(e) The Company has not revalued its Property, Plant and Equipment since the Com

The Company has not revalued its Property, Plant and Equipment since the Company has adopted cost model as its accounting policy to an entire class of Property, Plant and Equipment in accordance with Ind AS 16.



	(₹ in Lakhs)
As at 31-03-2024	As at 31-03-2023
917.02	2,497.60
1,827.68	8,464.89
(2,513.89)	(10,045.47)
230.81	917.02
	31-03-2024 917.02 1,827.68 (2,513.89)

### Additional Disclosures:

I) CWIP Ageing Schedule

Particulars	A	Mount in CWI	P for a period o	f
	<1 year	1-3 years	>3 years	Total
As at 31-03-2024	230.81	-	-	230.81
As at 31-03-2023	917.02	-	-	917.02

### Note No. 8

### **Investment Property**

Particulars	As at 31-03	3-2024	As at 31-03-2	2023
Building				
As at the Beginning of the Year	8.72		8.72	
Addition/Sale			-	
As at the end of the Year	-	8.72	-	8.72
Accumulated depreciation as at the beginning of the year	3.29		3.10	
Depreciation for the year	0.19		0.19	
Less : Accumulated depreciation as at the end of the year		3.48		3.29
Net Block		5.24		5.43
Total Investment Property		5.24	_	5.43
Fair Value of Investment Property		118.32	_	118.32

Additional Disclosures:

- i) The company owns a flat in Krishna Towers, Adyar, Chennai. The property is used by the company and not letout. Apart from payment of property taxes, water tax and depreciation, the company has not incurred any additional expenditure towards maintenance of the flat.
- ii) The Company measured its Investment Properties at Cost in accordance with Ind AS 40.



- iii) The fair valuation of these investment property are determined by an internal technical team, who are specialists in valuing these types of investment properties by using the technic of quoted prices for similar assets in active markets or recent price of similar properties in less active markets and adjusted to reflect those differences. Since the valuation is done by internal technical team as at 31-03-2024 the fair value of investment property as disclosed above is not based on valuation by a register valuer as defined under rule 2 of Companies (Registered Valuers and Valuation) Rules, 2017.
- iv) The Company has no restrictions on the disposal of its investment properties and no contractual obligations to purchase, construct or develop investment properties or for repairs, maintenance and enhancements.
- v) Fair value hierarchy disclosure for investment properties have been provided in Note No. 49.

		₹ in Lakhs
Particulars	31-03-2024	31-03-2023
Note No. 9		
Goodwill		
Goodwill recognised on consoldiation	69.12	69.12
Goodwill recognised pursuant to Business Combination	1,882.38	1,882.38
Total	1,951.50	1,951.50

### Note No. 10

### Intangible Assets

		Gross Block			Depreciation				Net Block		
Particulars	Year	As at the begin- ning of the year	Additions	Deduc- tions / Adjust- ments	As at the end of the year	As at the begin- ning of the year	For the year (Note No.41)	Deduc- tions / Adjust- ments	As at the end of the year	As at the end of the year	As at the begin- ning of the year
Intensible Assets	2023-24	91.03	469.45	-	560.48	30.00	58.51		88.51	471.97	61.03
Intangible Assets	2022-23	27.45	63.58	-	91.03	25.62	4.38	-	30.00	61.03	1.83

### Other Disclosures:

(a) Deductions / adjustments represent intangible assets de-recognised from the Financial statements since no future economic benefit is expected.

(b) The Company has not revalued its Intangible Asset since the Company has adopted cost model as its accounting policy to an entire class of Intangible Asset in accordance with Ind AS 38.



### Note No. 11

Investment in Associates					(₹ in Lakhs)
Name of the Company	Face Value ₹ per share	As at 31-03-2024 No. of Shares	As at 31-03-2023 No. of Shares	As at 31-03-2024 Amount	As at 31-03-2023 Amount
Quoted Investment - Fully paid up Equity Shares					
Associates					
The Ramco Cements Limited	1	3,313,175	3,313,175	16,608.00	16,033.37
Ramco Industries Limited	1	135,880	135,880	248.11	228.92
Rajapalayam Mills Limited	10	168,999	168,999	1,485.53	1,496.22
Ramco Systems Limited	10	12,739	12,739	75.98	76.98
Total Quoted Investments (A)				18,417.62	17,835.49
Unquoted Investment - Fully paid up Equity Shares Associates					
Sri Vishnu Shankar Mill Limited	10	11,200	11,200	80.48	80.48
Total Unquoted Investments (B)	10	11,200	11,200	80.48	
Investment in Preference Shares, Non Trade- Unquoted Shri Harini Media Limited - 9% Redeemable Preference shares	1	8,40,00,000	8,40,00,000		
Total Investment in Preference Shares, Non Trade- Unquoted (C)				840.00	840.00
Aggregate Value of Total Investment (A+B+C)				19,338.10	18,755.97
Aggregate Value of:					
Quoted Investments - Cost (A)				18,417.62	17,835.49
Market Value				28,702.03	26,175.70
Unquoted Investments - Cost (B+C)				920.48	920.48
Total Quoted & Unquoted investments (A+B+	C)			19,338.10	18,755.97

Additional Disclosures:

- The Company has accounted for Investment in Subsidiary and Associates at cost. Information on principal place of business / country of incorporation and the Company's ownership interest / percentage of shareholding in the above subsidiaries and associates.
- 2) The carrying amount of Investment in Subsidiary and Associates is tested for impairment in accordance with Ind AS 36. These investments are strategic and long term in nature. Hence considering the long term prospects, no impairment is considered necessary as at the reporting date.
- 3) On 1<sup>st</sup> February 2021, Shri Harini Media Limited on behalf of its Board have requested for term extension for another 10 Years of 8,40,00,000 9% Cumulative redeemable preference shares of ₹ 1/- each which was due for redemption on 29<sup>th</sup> of March 2024. The Board of Directors of The Ramaraju Surgical Cotton Mills Ltd have approved for amending the redemption period term of the preference shares by another 10 Years ie. redeemable on or before 29<sup>th</sup> March 2034.

### Note No. 12

Other Investment (Designated At FVTOCI)					(₹ in Lakhs)
Name of the Company	Face Value ₹ per share	As at 31-03-2024 No. of Shares	As at 31-03-2023 No. of Shares	31-03-2024	31-03-2023
Other Non-Current Investments, Non-Trade					
Unquoted					
Ramco Industrial and Technology Services Limited	10	26,350	26,350	1.84	2.11
Ramco Windfarms Limited	1	616,000	616,000	6.16	6.16
Clean Max OPUS Private Limited	10	6,039	-	274.38	-
Green Infra Clean Wind generation Limited	10	2,961,000	-	296.10	-
Total Investments				578.48	8.27
Total Cost				578.48	8.27

Note:

1) Refer to Note No.49 for information about fair value hierachy under Disclosure of Fair Value Measurement.

2) During the year, the Company has made addition to its strategic investments of ₹ 570.48 lakh (29,67,039 units with face value of ₹ 10/- each ). A sum of ₹ 148.05 Lakhs has been paid towards subscription of 14,80,500 Equity shares of ₹10/- each of M/s. Green Infra Clean Wind Generation Limited and a sum of ₹ 274.38 Lakhs has been paid towards subscription of 6,039 Equity shares of ₹ 10/- each of M/s. Clean Max OPUS Private Limited.

### Note No. 13

### **Other Financial Assets (Non Current)**

Particulars 31	As at I-03-2024	As at 31-03-2023
Unsecured and Considered Good		
Security Deposits with Electricity Board / Others	433.33	613.57
Application money for securities subscription	-	148.05
Total	433.33	761.62



		(₹ in Lakhs)
Particulars	As at 31-03-2024	As at 31-03-2023
Note No. 14		
Other Non Current - Assets		
Unsecured and Considered Good		
Capital Advance	38.24	122.40
Total	38.24	122.40
Note No. 15		
Inventories (Valued at lower of cost or net realisable value)		
Raw Materials	6,478.59	8,135.84
Work-in-Progress	1,292.83	1,092.73
Finished goods	3,402.55	3,400.71
Stores and Spares	386.24	344.04
Total	11,560.21	12,973.32
Additional Disclosures:		

Additional Disclosures:

i) The total carrying amount of inventories as at reporting date has been pledged as security for Borrowings.

(ii) The mode of valuation of inventories has been stated in the Note No. 5A (A).

(iii) Raw materials stock value is after making provision for mark to market on Cotton stock of ₹ 6.80 Lakhs as at 31-03-2024 (PY : Nil)

### Note No. 16

Trade Receivables		
Unsecured and Considered Good	4,638.23	3,811.44
Total	4,638.23	3,811.44

Additional Disclosures:

a) Trade receivables are non-interest bearing.

- b) Trade receivables are neither due from directors or other officers of the Company either severally or jointly with any other person, nor any trade or other receivables are due from firms or private companies respectively in which any director is a partner, a director or a member.
- c) The total carrying amount of trade receivables has been pledged as security for borrowings.
- d) Refer Note No.50 for information about risk profile of Trade Receivables.
- e) Additional regulatory information as required under Companies Act, 2013 / Indian Accounting Standards.



### Trade Receivables Ageing Schedule - 31.03.2024

### (₹ in Lakhs)

	Outstanding for the following periods from the due date of payment as at 31-03-2024						
Particulars	Not Due	Less than 6 months	6 months to 1 year	1 - 2 years	2 - 3 years	> 3 years	Total
(i) Undisputed Trade receivables - considered good	4,232.32	337.35	6.47	62.09	-	-	4,638.23
<ul> <li>(ii) Undisputed Trade Receivables – which have significant increase in credit risk</li> </ul>	-	-	-	-	-	-	-
(iii) Undisputed Trade Receivables – credit impaired	-	-	-	-	-	-	-
(iv) Disputed Trade Receivables – considered good	-	-	-	-	-	-	-
<ul> <li>(v) Disputed Trade Receivables – which have significant increase in credit risk</li> </ul>	-	-	-	-	-	-	-
(vi) Disputed Trade Receivables – credit impaired	-	-	-	-	-	-	-
Total	4,232.32	337.35	6.47	62.09	-	-	4,638.23

Trade Receivables Ageing Schedule - 31.03.2023

	Outstanding for the following periods from the due date of payment as at 31-03-2023						
Particulars	Not Due	Less than 6 months	6 months to 1 year	1 - 2 years	2 - 3 years	> 3 years	Total
(i) Undisputed Trade receivables - considered good	107.52	2,801.19	23.72	879.01	-	-	3,811.44
<ul> <li>(ii) Undisputed Trade Receivables – which have significant increase in credit risk</li> </ul>	-	-	-	-	-	-	-
(iii) Undisputed Trade Receivables - credit impaired	-	-	-	-	-	-	-
(iv) Disputed Trade Receivables - considered good	-	-	-	-	-	-	-
<ul> <li>(v) Disputed Trade Receivables – which have significant increase in credit risk</li> </ul>	-	-	-	-	-	-	-
(vi) Disputed Trade Receivables - credit impaired	-	-	-	-	-	-	-
Total	107.52	2,801.19	23.72	879.01	-	-	3,811.44

Particulars	As at 31-03-2024	As at 31-03-2023
Note No. 17		
Cash and Cash Equivalents		
Cash on hand	2.16	2.42
Balance with bank- In Current Account	4,042.28	298.55
In Deposit Account for Margin Money	21.30	2.51
Total	4,065.74	303.48

Additional Disclosures:

a) The above balance with bank - In Current Account ₹ 4042.28 Lakhs include proceeds received through rights issue of ₹ 3707.14 in Lakhs.



		(₹ in Lakhs)
Particulars	As at 31-03-2024	As at 31-03-2023
Note No. 18		
Bank Balance Other than Cash And Cash Equivalents		
Earmarked balances with Banks for Unclaimed Dividend	5.64	7.11
Total	5.64	7.11
Note No. 19		
Other Financial Assets (Current)		
Government Grants Receivable	39.28	39.28
Export Incentives Receivable	256.17	116.35
Security Deposit	46.48	44.60
Total	341.93	200.23
Note No. 20		
Current Tax Assets (Net)		
Current Tax Assets	119.28	67.08
Total	119.28	67.08
Note No. 21		
Other Current Assets		
Unsecured, considered good		
Advance to Suppliers / Others	577.83	233.01
Tax Credit and Refund due - Indirect Taxes	543.02	1,002.50
Accrued Income	416.22	378.63
Prepaid Expenses	957.45	948.66
Other Current Assets	43.80	26.88
Total	2,538.32	2,589.68

		(₹ in Lakhs)
Particulars	As at 31-03-2024	As at 31-03-2023
Note No. 22		
Equity Share Capital		
Authorised		
1,00,00,000 Equity Shares of ₹ 10/- each (PY: 1,00,00,000 Equity Shares of ₹ 10/- each)	1,000.00	1,000.00
Issued, Subscribed and fully paid-up		
58,15,127 Equity Shares of ₹ 10/- each (PY: 39,97,900 Equity Shares of ₹ 10/- each)	581.50	399.78

### a. Reconciliation of the number of shares outstanding

Particulars	As at 31.03.2024 No. of Shares Amount		As at 31	.03.2023
Fanculars			No. of Shares	Amount
Number of shares at the beginning	39,97,900	399.78	39,97,900	399.78
Add: Shares allotted pursuant to Rights issue	18,17,227	181.72	-	-
Number of Shares at the end	58,15,127	581.50	39,97,900	399.78

### b. Term / Rights / Restrictions attached to Equity Shares

The company has one class of equity shares having a face value of ₹ 10/- each. Each Shareholder is eligible for one vote per share held. The company declares and pays dividend in Indian Rupees. In the event of liquidation of the company, the equity shareholders will be entitled to receive remaining assets of the company, after distribution of all preferential amounts. The distribution will be in proportion to the number of equity shares held by the shareholders.

### c. List of Shareholders holding more than 5 percent in the Company

	As at 31.03.2024		As at 31	.03.2023
Particulars	No. of Shares	% of holding	No. of Shares	% of holding
Smt. Nalina Ramalakshmi	27,48,961	47.27	15,50,796	38.79
Shri. N.R.K. Ramkumar Raja & Shri. N.R.K. Ramkumar Raja HUF	3,76,944	6.48	2,26,060	5.65



### d. Shareholders holding of Promoters as at 31.03.2024

S. No.	Name of the Promoters	No. of Shares	% of total shares	% Change during the year
1.	Smt. Nalina Ramalakshmi	27,48,961	47.27%	8.48%
2.	Shri. N.R.K. Ramkumar Raja & Shri. N.R.K. Ramkumar Raja HUF	3,76,944	6.48%	0.83%
3.	Smt Saradha Deepa	13,869	0.24%	-
4.	Smt. R. Sudarsanam	14,702	0.25%	-
5.	Shri. P.R.Venketrama Raja	8,843	0.15%	-
6.	M/s Rajapalayam Mills Limited	5,818	0.10%	-
7.	Smt. B. Srisandhya Raju	4,945	0.09%	-
8.	M/s Sri Vishnu Shankar Mill Limited	3,200	0.06%	-
9.	Smt. P.V. Nirmala	581	0.01%	-
	Total Promoters Holding	31,77,863	54.65%	9.31%

### Shareholders holding of Promoters as at 31-03-2023

S. No.	Name of the Promoters	No. of Shares	% of total shares	% Change during the year
1.	Smt. Nalina Ramalakshmi	15,50,796	38.79%	-
2.	Shri. N.R.K. Ramkumar Raja & Shri. N.R.K. Ramkumar Raja HUF	2,26,060	5.65%	-
3.	Smt Saradha Deepa	9,536	0.24%	-
4.	Smt. R. Sudarsanam	10,108	0.25%	-
5.	Shri. P.R.Venketrama Raja	6,080	0.15%	-
6.	M/s Rajapalayam Mills Limited	4,000	0.10%	-
7.	Smt. P.V. Srisandhya	3,400	0.09%	-
8.	M/s Sri Vishnu Shankar Mill Limited	2,200	0.06%	-
9.	Smt. P.V. Nirmala	400	0.01%	-
	Total Promoters Holding	18,12,580	45.34%	-



		(₹ in Lakhs)
Particulars	As at 31-03-2024	As at 31-03-2023
Note No. 23		
Other Equity		
Capital Reserve		
Balance as per last financial statement	17.63	17.63
Additional Disclosures:		
Represents the difference between the shares allotted to the Share Holders Worth acquired from Transferor Company as per scheme of Amalgamation.	of Transferor Com	npany and Net
Capital Reserve on Consolidation		
Balance as per last financial statement	10,486.79	10,486.79
Add : Declassification of Associates pursuant to the scheme of amalgamation	-	-
Total	10,486.79	10,486.79
Additional Disclosures:		
Capital Reserve on consolidation represents excess of the Parents' share of th in Associates over the cost of the investment which is recognised directly in transition to Ind AS.		
Securities Premium		
Balance as per last financial statement	743.92	743.92
Add : Security Premium on Rights issue	3,525.42	-
Less : Right issue Expenses	(51.97)	-
Total	4,217.37	743.92

Additional Disclosures:

Securities Premium was credited when shares are issued at a Premium. The Company can use this reserve to issue bonus shares, to provide for preliminary expenses, the commission paid or discount allowed and expenses related to any issue of shares of the Company.

General Reserve on Consolidation		
Balance as per last financial statement	15,175.71	15,175.71
Add/(Less): Transfer from Retained Earnings	-	-
Total	15,175.71	15,175.71
Additional Disclosures:		

The general reserve is used from time to time to transfer profits from retained profits. There is no policy of regular transfer.



		(₹ in Lakhs)
Particulars	As at 31-03-2024	As at 31-03-2023
Retained Earnings		
Balance as Per Last Financial Statement	(572.56)	2,441.61
Add/(Less): Profit for the year	(3,774.42)	(2,936.73)
Add/(Less):Transfer from FVTOCI Reserve	-	-
Add/(Less):Transfer from OCI	(26.70)	(34.39)
Add/(Less): Share of OCI from Associates	(0.26)	(3.83)
Sub-Total	(4,373.94)	(533.34)
Balances Available for Appropriations		
Add/(Less): Dividend distribution to Shareholder	(19.99)	(39.47)
Add/(Less): Profit from Foreign Stepdown Subsidiary	-	0.25
Add/(Less): Purchase on Non Controlling Interest	-	-
Total	(4,393.93)	(572.56)
Additional Disclosures:		

Additional Disclosures:

Represents that portion of the net income of the Company that has been retained by the Company.

Note: The Board of Directors have not recommended dividend for the financial year 2023-24.

#### **FVTOCI Reserve**

Balance as per last financial statement	-	-
Add/(Less): Profit for the year	(0.26)	(3.83)
Add: Other Comprehensive Income for the year	-	-
Less: Transfer to Retained Earnings	0.26	3.83
Total	-	
Additional Disclosures:		

Additional Disclosures:

Fair Value through Other Comprehensive Income Reserve represents the balance in equity for items to be accounted in Other Comprehensive Income (OCI). The Company has opted to recognise the changes in the fair value of certain investments in equity instruments and remeasurement of defined benefit obligations in OCI. The Company transfers amounts from this reserve to Retained Earnings in case of actuarial loss / gain and in case of fair value recognised.

#### Share of OCI of Associates

Balance as per last financial statement	-	-
Add: Other Comprehensive Income for the year	100.84	0.24
Less: Transfer to Retained Earnings	-	(0.24)
Total	100.84	



		(₹ in Lakhs)
Particulars	As at 31-03-20234	As at 31-03-2023
Foreign Currency Translation Reserve		
Balance as per last financial statement	3.53	-
Add: Other Comprehensive Income for the year Less: Transfer to Retained Earnings	(8.68)	3.53
Total	(5.15)	3.53
Total Other Equity	25,599.26	25,855.02
Note No. 24		
Non-Controlling Interest		
Balance as per last financial statement	535.96	521.36
Add / (Less): Share of Capital in Subsidiary	-	-
Add / (Less): Share of Profit / (Loss) in Subsidiary	(3.28)	11.33
Add / (Less): Share of Capital in Subsidiary	(134.15)	3.27
Total	398.53	535.96
Note No. 25		
Non-Current Borrowings		
Secured		
Term Loan from Banks	5,718.84	7,450.23
Working Capital Term Loan from Banks	15,429.34	11,185.30
Unsecured		
Working Capital Term Loan from Banks	1,384.11	2,650.99
Loans and Advances from Related Parties	950.00	950.00
Total	23,482.29	22,236.52
Additional Disclosures		

Additional Disclosures

a) Term Loans from Banks - Secured

Existing Term Loan from Indian Bank - 1 are secured by pari-passu 1st charge on the entire fixed assets and pari-passu second charge on current assets of the Company carry interest rate linked to MCLR which stood at 9.05% p.a as at the reporting date. Term Loans from Indian Bank – 2 and ICICI Bank are secured by pari-passu 1st charge on moveable fixed assets and pari-passu second charge on current assets of the Company carry interest rate linked to MCLR which stood at 8.85% and 9.60% p.a respectively as at the reporting date.

b) Working Capital Term Loans from Banks - Secured

Existing Working Capital Term Loans from

- i) Canara Bank is secured by pari-passu 1st charge on Current assets of the Company
- ii) ECLGS from RBL Bank is secured by pari-passu second charge on moveable fixed assets and current assets of the Company.



		(₹ in Lakhs)
Particulars	As at 31-03-2024	As at 31-03-2023

iii) Loans from IDBI Bank and Karur Vysya Bank are secured by pari-passu 1st charge on moveable fixed assets and pari-passu second charge on current assets of the Company carry interest rate linked to MCLR which stood at 8.65% p.a, 9.25% p.a, 9.10% p.a and 8.75% p.a respectively as at the reporting date.

Additional Working Capital Term Loans in FY 2023-24 from Karur Vysya Bank is secured by pledge of Equity Shares of Ms. Ramco Cements Limited held as investments by the Company to the extent coverage of 1.0X i.e. ₹ 35 Crore and Loan from Indian Bank is secured by pari-passu 1st charge on moveable fixed assets and pari-passu second charge on current assets of the Company carry interest rate linked to MCLR which stood at 9.00% p.a and 9.15% p.a respectively as at the reporting date.

c) Unsecured Working Capital Term Loan

Unsecured Working Capital Term Loan under Emergency Credit Line Guarantee (ECLGS) from Federal Bank is availed as unsecured and covered under 100% Government Guarantee carry interest rate linked to Repo Rate which stood at 8.90% p.a as at the reporting date.

d) Unsecured Working Capital Term Loan of Rs.950.00 Lakhs from related parties I.e. Rajapalayam Mills Ltd carry interest at 9.25% p.a as at the reporting date.

The Company has used the borrowings from banks and financial institutions for the specific purpose for which it was taken as at the reporting date.

Registration, Modification and Satisfaction of charges relating to the year under review had been filed with ROC within the time prescribed time or within the extended time requiring the payment of additional fees.

- e) Refer Note No.50 for information about risk profile of borrowings under Financial Risk Management.
- f) The interest rates are reset on overnight / monthly / yearly basis. The term loans are repayable in equal monthly / quarterly / half yearly instalments at various dates and the year wise repayment is as follows:

Repayment Due	Amount	Amount
2024-25	-	6,111.25
2025-26	6,408.67	4,943.37
2026-27	6,002.56	5,692.99
2027-28	5,050.64	3,641.06
2028-29	2,605.44	513.85
2029-30	1,794.44	1,334.00
2030-31	1,620.54	-
Total	23,482.29	22,236.52
ote No. 26		
ovision		
ovision for Employee benefits	102.49	88.97
otal	102.49	88.97

#### Note No. 27

#### **Deferred Tax Asset (Net)**

Deferred Tax Asset (Net)				(₹ in Lakhs)
Particulars	As on 01-04-2023	Credit Utilized/ Reversed	Recognition in P&L Account	As on 31-03-2024
Tax Impact on difference book base and tax base of assets	2,947.35	-	262.60	3,209.95
Tax Impact on Leases	-	-		-
Tax effect on unabsorbed depreciation and business losses under income tax Act, 1961	(1,172.09)	-	(1,198.94)	(2,371.03)
Tax Effect on Provision for Bonus and Leave encashment	(89.90)	-	(20.12)	(110.02)
Unused tax credits (i.e) MAT Credit Entitlement	(2,155.73)	414.89	(144.62)	(1,885.46)
Others	(16.82)	-	57.37	40.55
Total	(487.19)	414.89	(1,043.71)	(1,116.01)

Deferred Tax Liabilities (Net)				
Particulars	As on 01-04-2023	Credit Utilized/ Reversed	Recognised in Profit and Loss	As on 31-03-2024
Tax Impact on difference book base and tax base of assets	-	-	9.85	9.85
Total	-	-	9.85	9.85

Particulars	As on 01-04-2022	Credit Utilized/ Reversed	Recognition in P&L Account	As on 31-03-2023
Tax Impact on difference book base and tax base of assets	3,078.68	-	(131.33)	2,947.35
Tax Impact on Leases	-	-	-	-
Tax effect on unabsorbed depreciation and business losses under income tax Act, 1961	(379.21)	-	(792.88)	(1,172.09)
Tax Effect on Provision for Bonus and Leave encashment	(105.37)	-	15.47	(89.90)
Unused tax credits (i.e) MAT Credit Entitlement	(2,663.23)	507.50	-	(2,155.73)
Others	(10.17)	-	(6.65)	(16.82)
Total	(79.30)	507.50	(915.39)	(487.19)



		(₹ in Lakhs)
Particulars	As at 31-03-2024	As at 31-03-2023
Reconciliation of Deferred Tax (Asset) / Liabilities (Net)		
Balance at the beginning of the year	(487.19)	(79.30)
Deferred Tax Expenses during the year recognised in the Statement of Profit and Loss	(1,033.86)	(915.39)
MAT Credit utilised / recognised during the year	414.89	507.50
Balance at the end of the year	(1,106.16)	(487.19)
Components of Tax Expenses		
(i) Profit and Loss Section		
Current Tax		
Current Income Tax charge	-	-
Current Tax adjustments of earlier years	(82.50)	(5.83)
Deferred Tax		
Relating to the temporary difference	(1,033.86)	(915.39)
MAT Credit recognition	414.89	507.50
Deferred Tax adjustments of earlier years		
Other Comprehensive Income Section		
Charges in Other Comprehensive income	-	-
Current Tax credit on remeasurement losses on defined benefit obligations, net	-	-
Total Tax Credit to OCI	-	-
Total Tax Expenses recognised in Statement of	(701.47)	(413.72)
Profit and Loss Account	(10111)	(
Reconciliation of the Income tax provision to the amount computed by applying the statutory Income tax rate to the Income before taxes is summarised below:		
Accounting Profit before tax (including OCI)	(4,961.31)	(3,921.56)
Corporate Tax Rate%	34.94 %	29.12 %
Computed Tax Expense	Nil	Nill



		(₹ in Lakhs)
Particulars	As at 31-03-2024	As at 31-03-2023
Increase/(Reduction) in taxes on account of :		
Tax adjustments of earlier years	(82.50)	(5.83)
Non-deductible expenses	-	-
Income exempt / eligible for deduction under chapter VI-A	-	-
MAT Credit Recognition / Utilization	-	-
Additional allowances / deductions for tax purposes	-	-
Tax Expenses related to Capital Gains	-	-
Others	(82.50)	(5.83)
Income Tax under MAT		
Accounting Profit before tax (including OCI)	(4,961.31)	(3,921.56)
Corporate Tax Rate %	17.47 %	17.47 %
Computed Tax Expense	Nil	Nil
Increase/(reduction) in taxes on account of:	-	-
Tax Adjustments of earlier years	-	-
Non-deductible expenses	-	-
Income Exempt / Eligible for deduction under chapter VI-A	-	-
Additional allowances / Deduction for tax Purpose	-	-
Tax Expenses recognised in the Statement of Profit and Loss Higher of A & B Above		

Additional Disclosures:

i) A new Section 115BAA in the Income Tax Act, 1961, vide the Taxation Laws (Amendment) Ordinance 2019, is introduced providing domestic companies a non-reversible option to pay corporate tax at reduced rates effective 01-04-2019 subject to certain conditions. Since new tax regime are not beneficial in view of various deductions, exemptions and MAT Credit Entitlement available under existing tax regime, the Company has not adopted new tax rates for the year and continue to adopt tax rates under existing tax regime. Accordingly, the Company has recognised deferred tax at the existing rates.



Particulars	As at 31-03-2024	<b>(₹ in Lakhs)</b> As at 31-03-2023
Note No. 28		
Other Non Current Liabilities		
Deferred Income Government Grant	14.51	15.96
Deferred Lease Income	57.69	-
Total	72.20	15.96

Additional Disclosures:

(i) Industrial Promotion Assistance (IPA) provided by Department of Industries, Government of Andhra Pradesh towards creation of infrastructure facilities is recognised as 'Grant Income' over the useful life of the underlying PPE.

#### Note No. 29

#### **Current Borrowings**

#### Secured

Loan from Banks	13,653.43		12,103.39	
Current Maturities of Long Term Borrowings	4,378.98		3,340.25	
		18,032.41		15,443.64
Unsecured and Considered Good				
Loan / Repayable on Demand from Banks	1,503.02		2,485.67	
Current Maturities of Long Term Borrowings	1,320.55		1,259.38	
Loans and Advances from Related Parties (Refer to Note no.46 (b) (i))	705.87		848.33	
		3,529.44		4,593.38
Total		21,561.85		20,037.02

Additional Disclosures:

 a) Short term Borrowings from banks (other than Current maturities of Long term Borrowings & Unsecured Loan from Banks) are secured by way of pari passu first charge on the current assets of the Company and second charge on the fixed and moveable assets of the Company.
 Short term borrowings by lender bank Yes Bank, IBU to subsidiary company Taram Textiles LLC is backed

by SBLC (Standby Letter of Credit) issued by Yes Bank, IBO to Subsidiary company Taram Textiles LLC is backed to The Ramaraju Surgical Cotton Mills Ltd. (RSCM). The SBLC limit is secured by pledging of 2X shares of The Ramco Cements Ltd (held as investment by RSCM) based on the market value. The total bank borrowings as on 31.03.2024 in Taram Textiles LLC against the above SBLC limits was ₹ 1,025.50 Lakhs.

- b) Loan from Banks carry interest rate for cash credit from 8.95% to 9.50% p.a. Short term borrowings from 6.25% to 8.25% p.a.
- c) The quarterly returns or statements filed by the Company with the banks or financial institutions are in agreement with the books of accounts.
- d) The Company has used the borrowings from banks and financial institutions for the specific purpose for which it was taken as at the reporting date.
- e) Refer Note No.50 for information about risk profile of borrowings under Financial Risk Management.

		(₹ in Lakhs)
Particulars	As at 31-03-2024	As at 31-03-2023
Note No. 30		
Trade Payables		
(i) Total outstanding dues of micro enterprises and small enterprises	66.47	316.22
(ii) Total outstanding dues of creditors other than micro enterprises and small enterprises	1,196.27	1,137.87
Total	1,262.74	1,454.09
Additional Disclosures:		

Additional Disclosures:

a) Disclosures as required under Micro, Small and Medium Enterprises Development Act, 2006

The categorization of supplier as MSME registered under The Micro, Small and Medium Enterprises Development Act, 2006, has been determined based on the information available with the company as at the reporting date. The disclosures as per the requirement of the Act are furnished as below:

66.47	316.22
-	-
-	-
-	-
-	-
-	-
	-

#### b) Trade Payables Ageing Schedule as at 31.03.2024

	Particulars	Outstanding for the following periods from the due date of payment as at 31-03-2024					
		Not Due	< 1 Year	1 - 2 years	2 - 3 years	> 3 years	Total
(i)	MSME	66.47	-	-	-	-	66.47
(ii)	Others	881.01	297.55	13.44	0.15	4.12	1,196.27
(iii)	Disputed dues - MSME	-	-	-	-	-	-
(iv)	Disputed dues - Others	-	-	-	-	-	-
(v)	Unbilled dues	-	-	-	-	-	-
Tot	al	947.48	297.55	13.44	0.15	4.12	1,262.74



#### (₹ in Lakhs)

As at	As at
31-03-2024	31-03-2023

#### b) Trade Payables Ageing Schedule as at 31.03.2023

	Particulars	Outstanding for the following periods from the due date of payment as at 31-03-2023				ate of	
		Not Due	< 1 Year	1 - 2 years	2 - 3 years	> 3 years	Total
(i)	MSME	316.22	-	-	-	-	316.22
(ii)	Others	797.89	333.29	1.15	1.33	4.21	1,137.87
(iii)	Disputed dues - MSME	-	-	-	-	-	-
(iv)	Disputed dues - Others	-	-	-	-	-	-
(v)	Unbilled dues	-	-	-	-	-	-
Tot	al	1,114.11	333.29	1.15	1.33	4.21	1,454.09

c) Refer to Note No 50 information about risk profile of Trade payables under Financial Risk Management and Ageing schedule.

#### Note No. 31

**Particulars** 

# **Other Financial Liabilities**

Unclaimed Dividends	5.67	7.11
Ramaraju Memorial Fund	462.63	462.62
Liabilities for Other Finance	155.38	114.59
Statutory Liabilities Payable	370.86	325.13
Advance / Trade deposit received from Customer	178.45	53.68
Total	1,172.99	963.13

Additional Disclosures:

a) Unclaimed Dividends represent amount not due for transfer to IEPF.

#### Note No. 32 **Other Current Liabilities** Other Current Payable 655.91 772.48 Total 655.91 772.48 Note No. 33 **Provisions (Short Term) Provision for Employee Benefits** 390.82 384.49 **Provision for Compensated Absences** 6.55 Total 390.82 391.04

Additional Disclosures:

a) The Company provides for expenses towards compensated absences provided to its employees. The expense is recognized at the present value of the amount payable determined based on an independent external actuarial valuation as at the Balance Sheet date, using Projected Unit Credit method.



				(₹ in Lakhs)
Particulars	rs For the year ended 31-03-2024		For th	ne year ended 31-03-2023
Note No. 34				
Revenue From Operations				
Sale of Products				
Textiles	30,017.89		34,121.35	
Surgical Dressings	5,617.21		5,517.78	
Waste Sales	429.52		752.56	
		36,064.62		40,391.69
Other operating Revenues				
Export Incentive	358.70		204.50	
Job Work Charges Received	135.88	494.58	114.81	319.31
Total		36,559.20		40,711.00
Additional Disclosures:				
<ul><li>a) The Company's Revenue from sale of products the customer at a point in time.</li><li>b) Disaggregation of Income</li></ul>	is recognise	ed upon transfer	of control of suc	ch products to
Gross Revenue		39,088.04		42,991.70
Less : Discount		(294.38)		(326.92)
Less : GST		(2,234.46)		(1,953.78)
Net Revenue		36,559.20		40,711.00
Note No. 35				
Other Income				
Interest Receipt		238.62		223.32
Rent Receipts		0.70		0.12
Profit on Sale of Property, Plant and Equipment		66.04		36.72
Exchange Gain on Foreign Currency Transactions	(Net)	234.24		-
Government Grants		1.45		1.45
Miscellaneous Income		38.13		6.60
Total		579.18		



Particulars	For th	e year ended	For th	<b>(₹ in Lakhs)</b> e year ended
		31-03-2024		31-03-2023
Note No. 36				
Cost of Materials Consumed				
Cost of Materials Consumed		20,320.77		24,502.71
Total		20,320.77		24,502.71
Note No. 37				
Purchase of Stock in Trade				
Purchase of Stock in Trade		1,700.77		1,111.75
Total		1,700.77		1,111.75
Note No. 38				
Changes in Inventories of Finished Goods A Opening stock		bgress		
Finished Goods	3,400.71		2,576.15	
Process Stock	1,092.73		1,568.42	
	1,032.70	4,493.44	1,000.42	4,144.57
Closing Stock		1,100.111		1,111.07
Finished Goods	3,402.55		3,400.71	
Process Stock	1,292.83		1,092.73	
	i	4,695.38		4,493.44
Net (Increase) / Decrease in Stock		(201.94)		(348.87)
Note No. 39				
Employee Benefit Expenses				
For Employees other than Directors				
Salaries, Wages and Bonus	4,525.07		3,957.31	
Contribution to Provident and Other Funds	432.67		390.74	
Staff and Labour Welfare & Training	381.22		321.00	
Expenses		5,338.96		4,669.05
For Directors		5,550.90		4,009.00
Managing Directors Remuneration	240.00		240.00	
Contribution to Provident and Other Funds (MD)	12.42		12.42	
Sitting Fees (MD)	3.10		3.95	
g · 000 (		255.52		256.37
Total		5,594.48		4,925.42
		- , - 2		,

		(₹ in Lakhs)
Particulars	For the year ended 31-03-2024	For the year ended 31-03-2023
Additional Disclosures:		
(a) Amount recognised in Other Comprehensive Income represent remeasure obligations i.e Gratuity fund, recognised in OCI.	ement losses on d	efined benefit
(b) Refer Note No. 44 for disclosures pertaining to defined contribution plan under Ind AS 19.	and defined bene	efit obligations
Note No. 40		
Finance Cost		
Interest on Debts and Borrowings	3,734.67	2,775.88
Exchange differences on Foreign Currency Borrowings regarded as on adjustment to Borrowing Cost	21.87	382.77
Total	3,756.54	3,158.65
Additional Disclosures:		
(a) Interest on Debt & Borrowings represent interest calculated using the effect	tive interest rate r	method.
(b) Refer Note No.50 for information about Interest rate risk exposure under F	inancial Risk Man	agement.
(c) The above Finance Costs is net of transfer to Capital Work in Progress por Lakhs) attributable to the qualifying assets.	rtion of ₹ Nil Lakh	s (PY: ₹ 26.93
Note No. 41		
Depreciation and Amortization Expenses		

Depreciation of Plant, Property and Equipment (Refer Note No.6)	3,484.44	4,201.18
Amortization of Intangible assets (Refer Note No.10)	58.51	4.38
Depreciation on Investment Properties (Refer Note No.8)	0.19	0.19
Total	3,543.14	4,205.75
Additional Disclosures:		

(a) The estimation of useful life of Property, Plant and Equipment has been provided under Note No. 6D.



				(₹ in Lakhs)
Particulars	For the	e year ended 31-03-2024	For the	e year ended 31-03-2023
Note No. 42				
Other Expenses				
Manufacturing Expenses				
Power and Fuel	2,747.15		2,878.46	
Production Consumables	321.44		412.16	
Packing Materials Consumption	504.30		610.79	
Job work Charges Paid	115.85		212.01	
Repairs to Buildings	93.75		64.00	
Repairs to Plant and Machinery	559.23		611.24	
Repairs - General	879.53		655.79	
		5,221.25		5,444.45
Establishment Expenses				
Rates and Taxes	335.40		111.26	
Postage and Telephone	51.63		29.68	
Printing and Stationery	27.47		16.74	
Travelling Expenses	129.54		128.80	
Vehicle Maintenance	104.74		106.82	
Insurance	187.71		164.25	
Directors Sitting Fees	15.75		15.20	
Rent	68.00		30.94	
Audit Fees and Legal Expenses	122.40		87.55	
Corporate Social Responsibility Expenses	4.59		26.78	
Advertisement	107.77		36.50	
Bank Charges	119.34		53.08	
Miscellaneous Expenses	97.91		103.21	
		1,372.25		910.81



				(₹ in Lakhs)
Particulars	For the yea 31	ar ended -03-2024	For th	ne year ended 31-03-2023
Selling Expenses				
Bad Debts and Impairment allowances for Trade Receivables	-		54.12	
Sales Commission	384.22		318.70	
Export Expenses	182.34		315.90	
Other Selling Expenses	291.07	_	266.69	
		857.63		955.41
Total		7,451.13		7,310.67
Additional Disclosures:				
(a) The details of CSR Expenditure are furnishe	d in Note 52(g).			
(b) Audit Fees & Expenses (Net of Tax Credit	ts)			
Statutory Auditors				
Statutory Audit Fee		3.00		3.00
Other Certification Fee		4.45		3.08
Reimbursement of Expenses		0.50		1.00
Tax Auditors				
Tax Audit Fees		1.25		1.00
Cost Auditors				
Cost Audit Fee		1.60		1.50
Secretarial Auditors				
Secretarial Audit Fee		0.45		0.45
Other Certification Fee		1.45		0.29
Reimbursement of Expenses		0.09		-
Total		12.79		10.32



		( <b>₹ In Lakhs)</b>
Particulars	As at 31-03-2024	As at 31-03-2023
Note No. 43		
Contingent Liabilities		
Guarantees given by the bankers on behalf of company	168.84	142.52
Demands / Claims not acknowledged as Debts in respect of matters in appeals relating to – TNVAT	NIL	NIL
i. In respect of Electricity matters, Appeals / Writ petition are pending with TN various matters for which no provision has been made in the books of accord Lakhs (PY: ₹ 159.49 Lakhs). In view of the various case laws decided in favor opinion of the management, there may not be any tax liability on this matter.	ounts to the exte	ent of ₹ 159.49

#### Note No. 44

As per Ind AS 19, the disclosures pertaining to "Employee Benefits" are given below:

#### **Defined Contribution Plan:**

Employer's Contribution to Provident Fund	255.65	243.99
Employer's Contribution to Superannuation Trust Fund	18.15	20.83

#### **Defined Benefit Plan – Gratuity**

The Gratuity payable to employees is based on the employee's service and last drawn salary at the time of leaving the services of the Company and is in accordance with the rules of the Company read with Payment of Gratuity Act 1972. This is a defined benefit plan in nature. The Company makes annual contributions to "The Ramaraju Surgical Cotton Mills Limited Employees Gratuity Fund" administered by the Trustees and managed by LIC of India, based on the Actuarial Valuation by an Independent external actuary as at the Balance Sheet date using Projected Unit Credit method. The Company has the exposure of actuarial risk such as adverse salary growth, change in demography experience, inadequate return on underlying plan assets. This may result in an increase in cost of providing these benefits to employees in future. Since the benefits are lump sum in nature, the plan is not subject to any longevity risks.

#### Details of the post retirement gratuity plan (Funded) are as follows:

#### Movements in the present value of define benefit obligation:

Opening defined Benefit Obligation	699.17	629.18
Current Service Cost	58.91	50.53
Past Service Cost	NIL	NIL
Interest Cost	48.06	44.28
Actuarial (Gain) / Loss	27.91	30.21
Benefits paid	(-)67.00	(-)55.03
Closing Defined Benefit obligation	767.05	699.17



		( <b>₹ In Lakhs)</b>
Particulars	As at 31-03-2024	As at 31-03-2023
Movement in the present value of plan assets:		
Opening Fair Value of Plan Assets	740.82	631.67
Expected Return on Plan Assets	55.69	48.87
Actuarial Gain / (Loss)	(-)1.78	(-)4.43
Employer Contribution	128.12	119.74
Benefits Paid	(-)67.00	(-)55.03
Closing Fair Value of Plan Assets	855.85	740.82
The amount included in the Statement of Financial position arising from respect of its defined benefit plans:	n the entity's	obligation in
Present value of obligation	767.05	699.19
Fair value of plan assets	855.85	740.82
Present value of Funded defined obligation	(-) 88.80	(-) 41.65
Cost of defined benefit plan:		
Current Service Cost	58.91	50.53
Interest Cost	(-) 7.63	(-) 4.59
Past Service Cost	NIL	NIL
Net Cost Recognized statement in the Income Statement	51.28	45.94
Expected return on plan assets (To the extent it does not represent an adjustment to Interest Cost)	1.78	4.43
Actuarial (Gain) / Loss	27.91	30.24
Net Cost recognized in the Other Comprehensive Income	29.67	34.67
Major Categories of Plan Assets:		
GOI Securities	NIL	NIL
Funds with LIC	851.67	737.20
Others	4.18	3.63
Total	855.85	740.83
Actuarial Assumptions:		
Discount rate P.A.	6.97%	7.22%
Rate of escalation in salary P.A.	5.00%	5.00%
Attrition rate	0.50%	0.50%



		( <b>₹ In Lakhs)</b>
Particulars	As at 31-03-2024	As at 31-03-2023
Estimate of Expected Benefit payments:		
Year 1	26.17	20.03
Year 2	89.04	78.29
Year 3	73.24	63.41
Year 4	76.50	74.11
Year 5	78.00	72.23
Next 5 Years	296.84	299.26
Quantitative Sensitivity Analysis for Significant Assumptions:		
0.50% Increase in Discount Rate	63.19	55.43
0.50% Decrease in Discount Rate	71.72	62.73
0.50% Increase in Salary Growth Rate	71.81	62.81
0.50% Decrease in Salary Growth Rate	63.08	55.32

The above sensitivity analysis is based on a change in an assumption while holding all other assumptions constant. When calculating the sensitivity of the defined benefit obligation as significant actuarial assumptions source material (Projected unit credit method) has been applied as when calculating the defined benefit obligation recognised with in the Balance Sheet.

#### Details of Leave encashment plan (Unfunded) are as follows:

#### Movement in the present value of defined benefit Obligation:

Opening defined Benefit Obligation	95.51	88.38
Current Service Cost	28.58	17.54
Interest Cost	6.40	5.78
Actuarial (Gain) / Loss	(-) 18.94	3.45
Benefits paid	(-) 13.61	(-) 19.64
Closing defined Benefit obligation	97.94	95.51
Movement in the present value of plan assets:		
Opening fair value of plan assets	NIL	NIL
Expected return on plan assets	NIL	NIL
Actuarial Gain / (Loss)	NIL	NIL
Employer Contribution	11.83	11.83
Benefits paid	(-) 11.83	(-) 11.83
Closing fair value of plan assets	NIL	NIL



		( <b>₹ In Lakhs)</b>
Particulars	As at 31-03-2024	As at 31-03-2023
Actual Return of plan assets:	0.001011	01 00 2020
Expected return of plan assets	NIL	NIL
Actuarial Gain / (Loss) on plan assets	NIL	NIL
Actual return on plan assets	NIL	NIL
The amount included in the Statement of Financial position arising fro respect of its define benefit plans:	m the entity's	obligation in
Fair value of plan assets	NIL	NIL
Present value of obligation	97.94	95.51
Present value of Funded define obligation	97.94	95.51
Cost of defined benefit Plan:		
Current Service Cost	28.58	17.54
Interest Cost	6.40	5.78
Actuarial (Gain) / Loss	(-)18.94	3.45
Net Cost recognized in the Income Statement	16.04	26.77
Major Categories of Plan Assets:		
GOI Securities	NIL	NIL
Funds with LIC	NIL	NIL
Bank balance	NIL	NIL
Total	NIL	NIL
Actuarial Assumptions:		
Discount rate p.a	6.97%	7.22%
Rate of escalation in salary p.a	5.00%	5.00%
Attrition rate	0.05%	0.50%
Estimate of Expected Benefit payments		
Year 1	2.73	2.26
Year 2	6.35	9.90
Year 3	7.86	3.06
Year 4	11.88	9.18
Year 5	6.33	14.21
Next 5 Years	29.31	31.19



		( <b>₹ In Lakhs)</b>
Particulars	As at 31-03-2024	As at 31-03-2023
Quantitative Sensitivity Analysis for Significant Assumptions		
0.50% Increase in Discount Rate	25.43	28.47
0.50% Decrease in Discount Rate	28.38	31.89
0.50% Increase in Salary Growth Rate	28.41	31.93
0.50% Decrease in Salary Growth Rate	25.39	28.41

The above sensitivity analysis is based on a change in an assumption while holding all other assumptions constant. When calculating the sensitivity of the defined benefit obligation as significant actuarial assumptions the same method (Projected unit credit method) has been applied as when calculating the defined benefit obligation recognised with in the Balance Sheet.

#### Note No. 45

#### Disclosure Of Interests In Associates Under Equity Method

Name of the Company	Location	Principal activities of Business
Material Associates		
M/s. The Ramco Cements Limited	India	Manufacture of Building materials
M/s. Rajapalayam Mills Limited	India	Manufacturer of Cotton yarn
Immaterial Associates		
M/s. Ramco Industries Limited	India	Manufacture of Building materials
M/s. Ramco Systems Limited	India	Software development
M/s. Sri Vishnu Shankar Mill Limited	India	Manufacturer of Cotton yarn
M/s. Shri Harini Media Limited	India	Publications

Norse of the Component	% of Shareholding as at		
Name of the Company	31-03-2024	31-03-2023	
M/s. The Ramco Cements Limited	1.40	1.40	
M/s. Ramco Industries Limited	0.16	0.16	
M/s. Ramco Systems Limited	0.04	0.04	
M/s. Rajapalayam Mills Limited	1.83	1.83	
M/s. Sri Vishnu Shankar Mill Limited	0.75	0.75	
M/s. Shri Harini Media Limited	2.65	2.65	



# (₹ In Lakhs)

#### Summarised financial information for Associates:

The summarized consolidated financial statements of the material associates are as below:

Balance Sheet	Non-current Assets	Investment in Associates	Current Assets	Non-current Liabilities	Current Liabilities	Total Equity
As at 31-03-2024						
The Ramco Cements Limited	13,79,046.00	23,231.00	2,24,996.00	5,05,981.00	3,97,143.00	7,24,149.00
Rajapalayam Mills Limited	1,06,853.00	1,90,339.00	54,443.00	54,672.00	66,800.00	2,30,162.00
As at 31-03-2023						
The Ramco Cements Limited	12,70,787.00	24,438.00	1,88,687.00	4,63,859.00	3,08,809.00	6,86,806.00
Rajapalayam Mills Limited	1,02,880.02	1,85,747.37	58,544.84	53,480.38	69,520.33	2,24,171.52

Profit and Loss	The Ramco Cements Limited		Rajapalayam Mills Limited	
	31-03-2024	31-03-2023	31-03-2024	31-03-2023
Total Revenue	9,41,527.00	8,19,019.00	86,856.00	87,169.00
Profit before tax	54,166.00	47,198.00	(1,404.00)	3,765.50
Tax expenses	14,813.00	12,999.00	(486.00)	590.04
Profit after Tax	39,353.00	34,199.00	(918.00)	3,175.46
Share of profit in Associates	(3,704.00)	(2,724.00)	5,354.00	5,012.90
Other Comprehensive Income	6,425.00	(109.00)	79.00	(23.31)
Share of OCI of Associate	-	-	1,568.00	88.18
Total Comprehensive Income	42,074.00	31,366.00	6,083.00	8,253.23

#### Fair Value of Investments

Name of the material Associates	31-03-2024	31-03-2023
The Ramco Cements Limited	16,608.00	16,033.37
Rajapalayam Mills Limited	1,485.53	1,496.22

#### Share of contingent Liabilities in respect of associates

Name of the material Associates	31-03-2024	31-03-2023
The Ramco Cements Limited	1,246.11	1,444.06
Rajapalayam Mills Limited	11.70	8.68



#### (₹ In Lakhs)

#### Reconciliation to the carrying amount of investment in associates as on 31-03-2024 and 31-03-2023:

Profit and Loss	The Ramco Cements Limited		Rajapalayam Mills Limited	
Profit and Loss	31-03-2024	31-03-2023	31-03-2024	31-03-2023
Entity's TCI	42,074.00	31,366.00	6,083.00	8,253.23
Entity's Adjusted TCI	42,074.00	31,366.00	6,083.00	8,253.23
Effective shareholding %	1.40	1.40	1.83	1.83
Associates share of profit / OCI	550.94	478.76	(10.74)	69.90
Amount recognized in P & L	550.94	478.76	(10.74)	69.90
Reconciliation				
Opening Carrying amount	16,033.37	15,655.52	1,496.22	1,363.86
Add: Associate's share of Profit & OCI	640.89	477.24	(8.99)	69.83
Less: Dividend received	66.26	99.39	1.69	1.57
De-recognition of Associates	-	-	-	-
Add: Subscription to Rights Issue	-	-	-	64.10
Net Carrying amount	16,608.00	16,033.37	1,485.54	1,496.22

Notes:

- 1) Adjusted TCI represents total comprehensive income of the entity after eliminating effects of reciprocal interests and unrealized profits.
- 2) Effective shareholdings represent the aggregate of direct holding and indirect holding through fellow associates.

The Group's aggregate share of profit and other comprehensive income in its individually immaterial associates are furnished below:

Aggregate amounts of Group's share of:	31-03-2024	31-03-2023
Profit after Tax	10.42	(0.94)
Other Comprehensive Income	9.14	1.84
Total Comprehensive Income	19.56	0.90



#### (₹ In Lakhs)

#### Note No. 46

#### **Related Party Transactions**

Information on names of Related parties and nature of Relationship as required by Ind AS 24 on Related party disclosures for the year ended 31<sup>st</sup> March 2024:

#### i. Subsidiary Company

Name of the Company	Country of	% of Shareholding as at		
Name of the Company	Incorporation	31-03-2024	31-03-2023	
M/s. Madras Chipboard Limited	India	75.01	75.01	
M/s. Taram Textiles LLC	USA	100.00	100.00	
Name of the Step Down Subsidiary				
M/s. Taram Textiles Online, INC.,	USA	70.02	70.02	

#### il. Associate Companies

Name of the Company	Country of	% of Shareholding as at	
Name of the Company	Incorporation	31-03-2024	31-03-2023
M/s. The Ramco Cements Limited	India	1.40	1.40
M/s. Ramco Industries Limited	India	0.16	0.16
M/s. Ramco Systems Limited	India	0.04	0.04
M/s. Rajapalayam Mills Limited	India	1.83	1.83
M/s. Sri Vishnu Shankar Mill Limited	India	0.75	0.75
M/s. Shri Harini Media Limited	India	2.65	2.65

#### iii. Key Managerial Personnel (including Directors under the Companies Act, 2013)

·	
Name of the Key Managerial Personnel	Designation
Shri P.R. Venketrama Raja	Chairman
Smt Nalina Ramalakshmi	Managing Director
Shri N.R.K. Ramkumar Raja	Managing Director
Shri N.K. Shrikantan Raja	Non-Executive Director
Shri A.Ramasubramania Raja*	Independent Director
Justice Shri P.P.S. Janarthana Raja	Independent Director
Shri V. Santhanaraman	Independent Director
Shri P.J. Ramkumar Rajha	Independent Director
Shri P.A.S. Alaghar Raja	Independent Director
Shri S. Sarathy Subburaj	Nominee Director
Shri N. Vijay Gopal	Chief Financial Officer
Shri P.Muthukumar**	Company Secretary

\* Appointed w.e.f. 24.05.2023 \*\* Appointed w.e.f. 12.08.2023



(₹ In Lakhs)

#### iv. Relatives of Key Managerial Personnel

Name of the Relative of KMP	Relationship
Smt. R. Sudarsanam	Mother of Shri. P.R.Venketrama Raja
Smt. Saradha Deepa	Sister of Shri. P.R. Venketrama Raja
Smt. P.V. Nirmala	Spouse of Shri P.R. Venketrama Raja
Shri. Abhinav Ramasubramaniam Raja	Son of Shri P.R. Venketrama Raja
Smt. B. Sri Sandhya Raju	Daughter of Shri P.R. Venketrama Raja
N.R.K Ramkumar Raja (HUF)	N.R.K Ramkumar Raja , Karta for HUF
Shri N.K. Ramasuwamy Raja	Brother of Shri N.R.K. Ramkumar Raja
Shri N.R.K. Venkatesh Raja	Brother of Shri N.R.K. Ramkumar Raja
Smt. P.S. Ramani Devi	Sister of Shri N.R.K. Ramkumar Raja
Smt. N.S. Gitalakshmi	Spouse of Shri N.K. Shrikantan Raja
N.K.Srikantan Raja (HUF)	N.K. Srikantan Raja, Karta for HUF
Shri Harish Krishnakumar	Son of Shri N.R.K. Ramkumar Raja
Ms.Nithya Lakshmi	Daughter of Shri N.R.K Ramkumar Raja

#### v. Companies over which KMP/Relatives of KMP exercise significant influence

M/s. Sandhya Spinning Mill Limited M/s. Rajapalayam Textile Limited M/s. Ramco Windfarms Limited M/s. N.R.K. Infra System Private Limited M/s. Tirupathi Yarntex Spinners Pvt Ltd M/s. Vinvent Chemilab Private Limited M/s. Digvijai Polytex Private Limited M/s Sri Yannarkay Servicers Ltd

#### vi. Employee Benefit Funds where control exists

The Ramaraju Surgical Cotton Mills Limited Officers' Superannuation Trust Fund The Ramaraju Surgical Cotton Mills Limited Employees' Gratuity Fund

#### vii. Other entities over which there is a significant influence

M/s. P.A.C.R. Sethuramammal Charity Trust
M/s. P.A.C. Ramasamy Raja Centenary Trust
M/s. N.R.K. Distribution Services
M/s. Gowrihouse Metal Works LLP
Smt. Lingammal Ramaraju Shastra Prathishta Trust
P.A.C. Ramasamy Raja Education Charity Trust



#### (₹ In Lakhs)

Disclosure in respect of Related Party Transactions (excluding Reimbursements) during the year and outstanding balances including commitments as at the reporting date:

	Name of the Related Party	2023-24	2022-23
i.	Goods Supplied / Services rendered Associates		
	M/s. Rajapalayam Mills Limited	812.87	970.10
	M/s. Ramco Industries Limited	134.19	NIL
	M/s. The Ramco Cements Limited	NIL	0.33
	M/s. Sri Vishnu Shankar Mill Limited	602.23	413.88
	Companies over which KMP / Relative of KMP exercise signific	ant Influence	
	M/s. Sandhya Spinning Mill Limited	218.08	665.16
	M/s. Rajapalayam Textile Limited	130.31	2.38
	M/s. Digvijai Polytex Private Limited	0.32	0.21
	M/s. Tirupathi Yarntex Spinners Pvt Ltd	NIL	NIL
	Other Entities over which there is a significant influence		
	M/s. Gowrihouse Metal Works LLP	4.78	0.25
i.	Cost of Goods and Services Purchased / Availed		
	Associates		
	M/s. The Ramco Cements Limited	7.29	14.58
	M/s. Ramco Industries Limited	675.08	865.56
	M/s. Ramco Systems Limited	20.62	21.49
	M/s. Rajapalayam Mills Limited	1,019.26	687.88
	M/s. Sri Vishnu Shankar Mill Limited	407.41	891.93
	M/s. Shri Harini Media Limited	71.83	64.08
	Companies over which KMP / Relative of KMP exercise signific	ant Influence	
	M/s. Ramco Windfarms Limited	208.08	289.33
	M/s. Sandhya Spinning Mill Limited	622.36	765.62
	M/s. Rajapalayam Textile Limited	628.26	471.05
	M/s. N.R.K. Infra Systems Private Limited	7.06	7.98
	M/s. Vinvent Chemilab Private Limited	4.17	4.05
	M/s. Tirupathi Yarntex Spinners Pvt Ltd	19.73	364.71



			( <b>₹ In Lakhs)</b>
	Name of the Related Party	2023-24	2022-23
	Other entities over which there is a significant influence		
	M/s. P.A.C.R. Sethuramammal Charity Trust	53.64	35.02
	M/s. P.A.C. Ramasamy Raja Centenary Trust	8.98	8.73
	M/s. N.R.K. Distribution Services	102.09	102.94
	M/s. Gowrihouse Metal Works LLP	0.04	0.30
	Relative of KMP exercise significant Influence		
	Smt. N.S. Gitalakshmi	0.11	0.16
ii.	Purchase of Right Issues		
	M/s. Rajapalayam Mills Limited	NIL	64.10
iii.	Leasing Arrangements – Rent Paid		
	Associates		
	M/s. Rajapalayam Mills Limited	68.55	NIL
	Key Managerial Personnel		
	Smt. Nalina Ramalakshmi	0.79	0.72
iv.	Share of Enterprise Agreement License Systems for Microsoft	t Products - Paid	
	Associates		
	M/s. The Ramco Cements Limited	20.39	19.78
ν.	Dividend Paid		
	Key Managerial Personnel		
	Shri. P.R. Venketrama Raja	0.03	0.05
	Smt. Nalina Ramalakshmi	7.75	15.19
	Shri. N.R.K. Ramkumar Raja	1.07	2.12
	Shri. P.A Ramasubramania Raja	0.01	0.03
	Associates		
	M/s. Rajapalayam Mills Limited	0.02	0.04
	M/s. Sri Vishnu Shankar Mill Limited	0.01	0.02

\_



			( <b>₹ In Lakhs)</b>
	Name of the Related Party	2023-24	2022-23
	Relatives of Key Managerial Personnel		
	Smt. R. Sudarsanam	0.05	0.09
	Smt. Saradha Deepa	0.05	0.09
	Shri. N.K. Ramasuwami Raja	0.06	0.12
	Shri. N.K. Shrikantan Raja	0.02	0.12
	Shri. N.R.K. Venkatesh Raja	0.10	0.20
	Smt. P.S. Ramani Devi	0.07	0.13
	Shri. N R K Ramkumar Raja HUF	0.23	0.46
	Shri. N.K. Shrikantan Raja HUF	0.04	0.08
	Companies Over Which KMP/Relative of KMP exercise Significate Influence		
	Sri Yannarkay servicers Limited	0.02	NIL
vi.	Leasing Arrangements - Rent Received		
	Associates		
	M/s. Rajapalayam Mills Limited	68.42	NIL
vii.	Corporate Guarantee availed		
	M/s. Ramco Industries Limited	NIL	4,629.00
viii.	Dividend Received Associates		
	M/s. The Ramco Cements Limited	66.26	99.39
	M/s. Ramco Industries Limited	1.36	1.35
	M/s. Rajapalayam Mills Limited	1.69	1.57
	M/s. Vishnu Shankar Mill Limited	NIL	0.11
ix.	Right Issue Amount Received Key Managerial Personnel		
	Shri. P.R. Venketrama Raja	5.64	NIL
	Smt. Nalina Ramalakshmi	2444.26	NIL
	Shri. N.R.K. Ramkumar Raja	240.30	NIL
	Shri. N.K. Shrikantan Raja	3.34	NIL
	Associates		
	M/s Rajapalayam Mills Limited	3.71	NIL
	M/s Sri Vishnu Shankar Mill Limited	2.04	NIL
	IVI/S ON VISHINU ONANKAI IVIII LINIILEU	2.04	



		(₹ In Lakhs)
Name of the Related Party	2023-24	2022-23
x. Relatives of Key Managerial Personnel		
Smt. R. Sudarsanam	9.37	NIL
Smt. Saradha Deepa	8.71	NIL
Smt. P.V.Nirmala	0.37	NIL
Shri. Abhinav Ramasubramaniam Raja	Nil	NIL
Smt. B. Sri Sandhya Raju	3.15	NIL
Shri. N.R.K Venketesh Raja	0.10	NIL
Smt. N.S. Gitalakshmi	0.03	NIL
xi. Companies Over Which KMP/Relative of KMP exercise Significate Influence		
Sri Yannarkay servicers Limited	45.77	NIL
xii. Interest Paid / (Received)		
Key Managerial Personnel		
Smt. Nalina Ramalakshmi	109.35	43.10
Shri. N.R.K. Ramkumar Raja	7.00	3.78
Associates		
M/s Rajapalayam Mills Limited	88.12	87.88
xiii. Director's Sitting Fees		
Smt. P.R. Venketrama Raja	1.65	1.30
Smt. Nalina Ramalakshmi	1.15	1.20
Shri. N.R.K. Ramkumar Raja	1.95	1.35
Shri. N.K. Shrikantan Raja	3.15	2.70
Shri. P.J. Alaga Raja	NIL	2.20
Justice Shri. P.P.S. Janarthana Raja	1.95	1.90
Shri. V. Santhanaraman	1.95	2.25
Shri. P.J. Ramkumar Rajha	3.30	2.70
Shri S. Sarathy Subburaj	1.00	0.80
Shri P.A. Ramasubramania Raja	1.35	NIL
Shri P.A.S Alaghar Raja	2.25	1.35

			(₹ In Lakhs)
	Name of the Related Party	2023-24	2022-23
xiv.	Remuneration to Key Managerial Personnel (Other than Sitting R	Fees)	
	Smt. Nalina Ramalakshmi, Managing Director	126.21	126.21
	Shri. N.R.K. Ramkumar Raja, Managing Director	126.21	126.21
	Shri. N. Vijay Gopal, Chief Financial Officer	85.01	85.81
	Shri. Walter Vasanth, Company Secretary*	NIL	14.18
	Shri. P.Muthukumar, Company Secretary**	9.95	NIL
	* Resigned on 10-03-2023.		
	** Appointed w.e.f. 12-08-2023.		
	Remuneration to Relative of KMP (Other than Sitting Fees)		
	Shri. Harish Krishnakumar	198.33	9.47
	Ms.Nithya Lakshmi	145.20	90.47
xv.	Contribution to Superannuation Trust Fund / Gratuity Fund		
	Other entities over which there is a significant influence		
	The Ramaraju Surgical Cotton Mills Limited Officers'	18.15	20.83
	Superannuation Trust Fund		_0.00
	The Ramaraju Surgical Cotton Mills Limited Employees Gratuity Fund	125.00	100.00
xvi.	Maximum amount of loans and advance/ (borrowings) outstand	ing during the yea	ır
	Key Managerial Personnel		
	Smt. Nalina Ramalakshmi	(4,078.87)	(943.83)
	Shri. N.R.K. Ramkumar Raja	(179.50)	(80.50)
	Associates		
	M/s Rajapalayam Mills Limited	(950.00)	(950.00)
	a. CSR Donation Given:		
	Other Entities over which there is a significant influence		
	Smt. Lingammal Ramaraju Sastra Prathista Trust	1.00	13.87
	b. Outstanding balance including commitments		
	i. Borrowings:		
	Key Managerial Personnel		
	Smt. Nalina Ramalakshmi	(631.87)	(590.83)
	Shri. N.R.K. Ramkumar Raja	(74.00)	(58.50)
	onn. na han na hannan haja	(74.00)	(00.00)



	Particulars	31-03-2024	( <b>₹ In Lakhs)</b> 31-03-2023
	Associates		
	M/s Rajapalayam Mills Limited	(950.00)	(950.00)
i	ii. Security deposit paid by virtue of Joint Ownership of s	hares with APGPC	CL
	Associates		
	M/s. The Ramco Cements Limited	11.50	11.50
i	iii. Outstanding balance on supply of goods/ services Sub	sidiaries	
	M/s. P.A.C Ramasamy raja Centenary Trust	0.17	NIL
	<ul> <li>Financial Guarantee given to Bank to avail loan facility by related parties</li> </ul>		
	M/s. Taram Textiles, LLC	4,400.00	NIL
	ctual amount of loan outstanding against above Financial Guarantee		
	M/s. Taram Textiles, LLC	1,025.50	NIL
	Disclosure of Key Managerial Personnel compensation i total and for each of the following categories:	n	
	Short – Term Benefits (1)	330.64	332.48
I	Defined Contribution Plan (2)	16.74	18.01
I	Defined Benefit Plan / Other Long-Term Benefits (3)	NIL	NIL
	Total	347.38	350.49
	1. It includes bonus, sitting fees, and value of perquisites.		
	2 It includes contribution to Provident fund and Superannuati	on fund	

- 2. It includes contribution to Provident fund and Superannuation fund.
- 3. As the liability for gratuity and compensated absences are provided on actuarial basis for the Company as a whole, amounts accrued pertaining to key managerial personnel are not included above

#### Note No. 47

Earnings per Share		
Net Profit after tax (₹ in Lakhs) (A)	(3,771.14)	(2,936.73)
Weighted average number of Equity shares [In Lakhs] (B)	40.18	39.98
Nominal value per equity share (in ₹)	10.00	10.00
Basic & Diluted Earnings per share (A)/(B) (in ₹)	(93.94)	(73.46)

# Note No. 48

# Segment Information for the year ended 31st March, 2024

	Textiles	iles	Surgicals	icals	Windmi	Windmill Power	Total	tal
Particulars	31-Mar-2024	31-Mar-2023	31-Mar-2024	31-Mar-2023	31-Mar-2024	31-Mar-2023	31-Mar-2024	31-Mar-2023
REVENUE External Sales / Other Operating	30,927.83	35,188.81	5,631.37	5,522.19		•	36,559.20	40,711.00
Inter Segment Sale	376.06	352.96		1	875.71	813.31	1,251.77	1,166.27
Total Revenue	31,303.89	35,541.77	5,631.37	5,522.19	875.71	813.31	37,810.97	41,877.27
RESULT								
Segment Result	( 3,410.44)	(2,781.52)	1,830.75	1,641.88	516.07	482.58	(1,063.62)	(657.06)
Unallocated Income							340.56	44.89
Unallocated Expenses							693.37	506.42
Operating Profit							(1,416.43)	(951.54)
Interest Expenses							3,756.54	3,158.65
Interest Income							238.62	223.32
Provision for Taxation								
Current Tax							(82.50)	(5.83)
Deferred Tax							(618.97)	(407.89)
MAT Credit entitilement								
Profit / (Loss) for the year							(4,232.88)	(3,473.15)
Profit / (Loss) from ordinary activities							( 26.70)	(34.63)
Other Comprehensive Income							( 0.26)	(3.83)
Share of TCI from Associates							550.62	551.52
<b>Total Comprehensive Income</b>							( 3,709.22)	(2,960.09)
OTHER INFORMATION Segment Assets Unallocated Assets	48,652.12	50,033.34	2,911.68	2,850.13	866.32	1,102.26	52,430.12 19,916.58	53,985.73 18,764.24
Total Assets	48,652.12	50,033.34	2,911.68	2,850.13	866.32	1,102.26	72,346.70	72,749.97
Segment Liabilities Unallocated Liabilities	45,032.35	45,079.58	735.06	879.63			45,767.41 -	45,959.21 -
Total Liabilities	45,032.35	45,079.58	735.06	879.63	ı	I	45,767.41	45,959.21
Capital Expenditure	2,212.11	9,742.69	301.78	302.78			2,513.89	10,045.47
Unallocated Capital Expenditure							•	I
Depreciation	3,280.58	3,960.26	125.02	104.54	137.54	140.95	3,543.14	4,205.75
Unallocated Depreciation Expenditure							•	ı
Non-Cash expenses other than Depreciation							I	I

# DISCLOSURE FORMING PART OF CONSOLIDATED FINANCIAL STATEMENTS





(₹ in Lakhs)

#### Note No. 49

#### Disclosure of Fair value measurements

The fair values of financial assets and liabilities are determined at the amount at which the instrument could be exchanged in a current transaction between willing parties, other than in a forced or liquidation sale. Fair value of cash and short-term deposits, trade and other short term receivables, trade payables, other current liabilities, short term loans from banks and other financial instruments approximate their carrying amounts largely due to their short term maturities of these instruments.

Financial Instruments by category

Amortised Carrying **FVTPL FVTOCI Particulars** Fair Value Cost Amount As at 31-03-2024 **Financial Assets** Investments In Preference Shares 840.00 840.00 840.00 \_ -578.48 Other Investments 578.48 578.48 -**Trade Receivables** 4,638.23 4,638.23 4,638.23 --Cash and Cash Equivalents 4,065.74 4,065.74 4,065.74 -\_ Bank Balance other than Cash and Cash 5.64 5.64 5.64 --Equivalents **Other Financial Assets** 341.93 341.93 341.93 -\_ **Financial Liabilities** Borrowings 45,044.14 45,044.14 45,044.14 --1,262.74 1,262.74 1,262.74 **Trade Payables** --**Other Financial Liabilities** 1,172.99 --1,172.99 1,172.99

Particulars	Amortised Cost	FVTPL	FVTOCI	Carrying Amount	Fair Value
As at 31-03-2023					
Financial Assets					
Investments In Preference Shares	840.00	-	-	840.00	840.00
Other Investments	-	-	8.27	8.27	8.27
Trade Receivables	3,811.44	-	-	3,811.44	3,811.44
Cash and Cash Equivalents	303.48	-	-	303.48	303.48
Bank Balance other than Cash and Cash Equivalents	7.11	-	-	7.11	7.11
Other Financial Assets	200.23	-	-	200.23	200.23
Financial Liabilities					
Borrowings	42,273.54	-	-	42,273.54	42,273.54
Trade Payables	1,454.09	-	-	1,454.09	1,454.09
Other Financial Liabilities	963.13	-	-	963.13	963.13

#### Fair value hierarchy

The Company uses the following hierarchy for determining and disclosing the fair value of financial instruments by valuation technique:

Level 1 : Quoted (Unadjusted) prices in active markets for identical assets or liabilities.

Level 2 : Other techniques for which all inputs which have a significant effect on the recorded fair value are observable, either directly or indirectly.

Level 3 : Techniques which use inputs that have a significant effect on the recorded fair value that are not based on observable market data.

The details of financial instruments that are measured at fair value on recurring basis are given below:

(₹ in Lakhs)	
--------------	--

Particulars	Level 1	Level 2	Level 3	Total		
Financial Instruments at FVTOCI	inancial Instruments at FVTOCI					
Investment in unlisted securities						
As at 31-03-2024	-	-	578.48	578.48		
As at 31-03-2023	-	-	8.27	8.27		
Financial Instruments at FVTPL						
As at 31-03-2024	-	-	-	-		
As at 31-03-2023	-	27.16	-	27.16		

#### Valuation techniques used to determine the fair value

The significant inputs used in the fair value measurement categorized within the fair value hierarchy are given below:

Nature of Financial Instrument	Valuation Technique	Remarks
Investment in Listed securities / Mutual Funds	Market Value	Closing Price as at reporting date in Stock Exchange
Investment in Unlisted securities	Adjusted Net Assets	Net Assets value as per Balance Sheet of respective Companies as at reporting date.
Foreign exchange forward contracts	Mark to Market	Based on MTM valuation provided by the Banker



#### Note No. 50

#### **Financial Risk Management**

The Board of Directors (BOD) has overall responsibility for the establishment and oversight of the Company's risk management framework and thus established a risk management policy to identify and analyse the risk faced by the Company. Risk Management systems are reviewed by the BOD periodically to reflect changes in market conditions and the Company's activities. The Company through its training and management standards and procedures develop a disciplined and constructive control environment in which all employees understand their roles and obligations. The Audit Committee oversees how management monitors compliance with the Company's risk management policies and procedures, and reviews the risk management framework. The Audit committee is assisted in the oversight role by Internal Audit. Internal Audit undertakes reviews of the risk management controls and procedures, the results of which are reported to the Audit Committee.

Categories of Risk	Nature of Risk	
Credit Risk	Receivables	
	Financial Instruments and Cash deposits	
Liquidity Risk	Fund Management	
Market Diak	Foreign Currency Risk	
Market Risk	Cash flow and fair value interest rate risk	

#### The Company has the following financial risks:

The Board of Directors regularly reviews these risks and approves the risk management policies, which covers the management of these risks:

#### Credit Risk

Credit Risk is the risk of financial loss to the Company if the customer or counterparty to the financial instruments fails to meet its contractual obligations and arises principally from the Company's receivables, treasury operations and other operations that are in the nature of lease.

#### Receivables

The Company's exposure to credit risk is influenced mainly by the individual characteristic of each customer. The Company extends credit to its customers in the normal course of business by considering the factors such as financial reliability of customers. The Company evaluates the concentration of the risk with respect to trade receivables as low, as its customers are located in several jurisdictions and operate in largely independent markets. In case of Corporate / Export Customer, credit risks are mitigated by way of enforceable securities. However, unsecured credits are extended based on creditworthiness of the customers on case to case basis.

Trade receivables are written off when there is no reasonable expectation of recovery, such as a debtor declaring bankruptcy or failing to engage in a repayment plan with the company and where there is a probability of default, the company creates a provision based on Expected Credit Loss for trade receivables under simplified approach as below:



(₹ in Lakhs)

(₹ in Lakhs)

As at 31-03-2024	Due less than 45 days	46 to 90 days	More than 90 days	Total
Gross carrying amount	4,232.32	337.35	68.56	4,638.23
Expected Loss Rate	0%	0%	0%	0%
Expected Credit Losses	-	-	-	-
Carrying amount of trade receivables net of impairment	4,232.32	337.35	68.56	4,638.23

As at 31-03-2023	Due less than 45 days	46 to 90 days	More than 90 days	Total
Gross carrying amount	3,513.17	37.90	260.37	3,811.44
Expected Loss Rate	0%	0%	0%	0%
Expected Credit Losses	-	-	-	-
Carrying amount of trade receivables net of impairment	3,513.17	37.90	260.37	3,811.44

#### **Financial Instruments and Cash deposits**

Investments of surplus funds are made only with the approved counterparties. The Company is presently exposed to counter party risk relating to short term and medium term deposits placed with Banks. The Company places its cash equivalents based on the creditworthiness of the financial institutions.

#### Liquidity Risk

Liquidity Risks are those risk that the Company will not be able to settle or meet its obligations on time or at reasonable price. In the management of liquidity risk, the Company monitors and maintains a level of cash and cash equivalents deemed adequate by the management to finance the company's operations and to mitigate the effects of fluctuations in cash flows.

#### Fund Management

Due to the dynamic nature of the underlying business, the Company aims at maintaining flexibility in funding by keeping both committed and uncommitted credit lines available. The Company has laid well defined policies and procedures facilitated by robust information system for timely and qualitative decision making by the management including its day to day operations.

#### **Financial arrangements**

The Company has access to the following undrawn borrowing facilities:

		(( 11 2010))
Particulars	31-03-2024	31-03-2023
Expiring within one year		
Bank Overdraft and other facilities	12,972.08	13,711.78
Term Loans	1,000.00	1,941.94



Maturities of Financial Liabilities				(₹ in Lakhs)
Nature of Financial Liability	< 1 Year	1 – 5 Years	>5 years	Total
As at 31-03-2024				
Borrowings	21,561.85	23,482.29	-	45,044.14
Trade payables	1,262.74	-	-	1,262.74
Other Financial Liabilities (Incl. Interest)	1,172.99	-	-	1,172.99
As at 31-03-2023				
Borrowings	20,037.02	22,236.52	-	42,273.54
Trade payables	1,454.09	-	-	1,454.09
Other Financial Liabilities (Incl. Interest)	963.13	-	-	963.13

#### Foreign Currency Risk

The Company's exposure in USD and other foreign currency denominated transactions in connection with import of cotton, capital goods & spares, besides exports of finished goods and borrowings in foreign currency, gives rise to exchange rate fluctuation risk. The Company has following policies to mitigate this risk:

Decisions regarding borrowing in Foreign Currency and hedging thereof, (both interest and exchange rate risk) and the quantum of coverage is driven by the necessity to keep the cost comparable. Foreign Currency loans, imports and exports transactions are hedged by way of forward contract after taking into consideration the anticipated Foreign exchange inflows/outflows, timing of cash flows, tenure of the forward contract and prevailing Foreign exchange market conditions.

The Company uses derivative financial instruments viz. Foreign Exchange Forward Contracts exclusively for hedging currency risks that arise from imports / exports transactions. The Company measures the risk by forecasting foreign currency cash flows and manages its currency risks by appropriately hedging the transactions. When a forward contract is entered into for the purpose of being a hedge, the Company finalizes the terms of those forward contracts to match the terms of the hedged exposure i.e. receivables / payables / Firm Commitments. All identified exposures are managed as per the policy duly approved by the Board of Directors.

# The carrying amounts of the Company's foreign currency denominated monetary assets and monetary liabilities / Firm Commitments as at the end of reporting periods are given below :

#### As at 31-03-2024

Туре	Particulars	USD	EURO
	Financial Assets / Firm Commitments related to Financial Assets		
	a) Trade Receivables	29.16	
Hedged	b) Export sale Contracts	21.87	26.93
Items	Financial liabilities / Firm Commitments related to Financial		_0.00
Items	Liabilities		
	a) Buyers Credit Loan	17.92	
	b) Foreign Currency Loan		3.00
	Instruments for hedging the currency risk on Financial Assets		
Hedging	a) PCFC Loan	10.00	-
Instruments	b) Bill Discount - Export	8.71	
(forward	Instruments for hedging the currency risk on Financial Liabilities		
Contracts)	a) Forward Contract for Buyers Credit Loan	16.38	
contracts)	b) Forward Contract for Export Sales Contracts	24.00	24.12
	c) Forward contract for Foreign Currency Loan		3.00



#### As at 31-03-2023

#### (₹ in Lakhs)

Туре	Particulars	USD	EURO
Hedged Items	Financial Assets / Firm Commitments related to Financial Assets a) Trade Receivables b) Export sale Contracts Financial liabilities / Firm Commitments related to Financial Liabilities	29.61 -	3.27
	a) Buyers Credit Loan b) Foreign Currency Loan	27.68 -	- 6.97
Hedging Instruments	Instruments for hedging the currency risk on Financial Assets a) PCFC Loan b) Bill Discount - Export	15.30 6.14	3.08
(forward Contracts)	<ul> <li>Instruments for hedging the currency risk on Financial Liabilities</li> <li>a) Forward Contract for Buyers Credit Loan</li> <li>b) Forward contract for Foreign Currency Loan</li> </ul>	27.68 -	

#### Cash flow and fair value interest rate risk

Interest rate risk arises from long term borrowings with variable rates which exposed the company to cash flow interest rate risk. The Company's fixed rate borrowing are carried at amortized cost and therefore are not subject to interest rate risk as defined in Ind AS 107 since neither the carrying amount nor the future cash flows will fluctuate because of the change in market interest rates. The Company is exposed to the evolution of interest rates and credit markets for its future refinancing, which may result in a lower or higher cost of financing, which is mainly addressed through the management of the fixed/floating ratio of financial liabilities. The Company constantly monitors credit markets to strategize a well-balanced maturity profile in order to reduce both the risk of refinancing and large fluctuations of its financing cost. The Company believes that it can source funds for both short term and long term at a competitive rate considering its strong fundamentals on its financial position.

#### Interest rate risk exposure

Particulars	31-03-2024	31-03-2023
Variable Rate Borrowings	21,960.55	25,886.15

The Company does not have any interest rate swap contracts.

#### Sensitivity on Interest rate fluctuation

Incremental Interest Cost works out to	31-03-2024	31-03-2023
1% Increase in Interest Rate	219.60	258.86



		(₹ In Lakhs)
Particulars	As at	As at
	31-03-2024	31-03-2023
Note No. 51		
Financial Guarantee		
Financial Guarantee given to Bank to avail loan facility by related parties		
M/s. Taram Textiles, LLC	4,400.00	NIL
Actual amount of loan outstanding against above Financial Guarantee		
M/s. Taram Textiles, LLC	1,025.50	NIL
(Refer Note No. 29 Additional Disclosures (a))		
Note No. 52		
Events After the Reporting Period – Distribution Made and Proposed		(₹ in Lakhs)
Particulars	31-03-2024	31-03-2023
Cash Dividends on Equity Shares declared and paid Final Dividend for the year ended 31 <sup>st</sup> March, 2023 ₹ 0.50/- per share	19.99	39 47

(PY: ₹ 1/- per Share)	19.99	39.47	
<b>Proposed Dividends on Equity Shares</b> Final Dividend for the year ended 31 <sup>st</sup> March, 2024 Nil per share (PY: ₹ 0.50/- per Share)	NIL	19.99	

#### Note No.53

#### Additional Regulatory Information as required under Companies Act, 2013 / IND AS

a) Details of loans granted to Promoters, Directors, KMP and related parties:

Type of Borrower	Amount of Loan outstanding as on 31-03-2024	% to the Total Loans and advances in the nature of Loans	
Nil			

- b) Undisclosed Income The Company do not have any transaction which are not recorded in the books of accounts that has been surrendered or disclosed as income in the tax assessments under the Income Tax Act, 1961 during any of the years.
- c) Benami property

The Company did not have any Benami property, where any proceeding has been initiated or pending against the Company for holding any Benami property.

- d) Relationship with Struck off Companies The Company did not have any transactions with Companies struck off under Section 248 of Companies Act, 2013 or Section 560 of Companies Act, 1956 considering the information available with the Company.
- e) Details of Crypto Currency or Virtual Currency The Company did not trade or invest in Crypto Currency or virtual currency during the financial year. Hence disclosure relating to it are not applicable.



- f) The Company has neither advanced or loaned or invested, nor received any fund, to or from, any other persons or entities (intermediaries) with the understanding that the intermediary shall:
  - i) directly or indirectly lend or invest in other persons or entities identified in any manner whatsoever by or onbehalf of the Company or
  - ii) provide any guarantee, security or the like to or onbehalf of the ultimate beneficiaries.

#### g) Disclosures related to CSR activities

(₹ in Lakhs)

Particulars	Amount
Amount required to be spent by the company during the year	4.58
Amount of expenditure incurred	4.62
Shortfall at the end of the year	Nil
Total of previous years shortfall	Nil
Reason for shortfall	Not Applicable
Nature of CSR activities	Refer Table A
Details of related party transactions	Refer Table A

Note : The Company has not made any provision related to CSR activities for the FY 2023-24 and FY 2022-23.

Table A - Nature of CSR Activities:

#### (₹ in Lakhs)

SI.	CSR Project or Activity identified & Sector in which the	Locations	Amount
No.	project is covered	Locations	Actual
1.	Promotion of Education *	Rajapalayam, (Tamil Nadu),	1.25
2	Promotion of preventive health care	Chennai, (Tamil Nadu),	2.21
3.	Protection of culture	Virudhunagar, (Tamil Nadu),	1.16
TOTAL		4.62	

\* ₹ 1.00 Lakh Paid to Lingammal Ramaraju Shastra Prathishta Trust (Related Party Transaction).



#### Note No. 54

#### Capital Management

For the purpose of the Company's capital management, capital includes issued equity share capital and all other equity reserves attributable to the equity holders of the Company. The primary objective of the Company's capital management is to maximize the Shareholders' wealth.

The Company manages its capital structure and makes adjustments in the light of changes in economic conditions and the requirements of the financial covenants. The Company monitors capital using a gearing ratio, which is net debt divided by total capital plus Debt.

Particulars	31-03-2024	31-03-2023
Long Term Borrowings	23,482.29	22,236.52
Current maturities of Long Term borrowings	5,699.53	4,599.63
Short Term Borrowings	15,862.32	15,437.39
Less: Cash and Cash Equivalents	4,071.38	310.59
Net Debt (A)	40,972.76	41,962.95
Equity Share Capital	581.50	399.78
Other Equity	25,997.79	26,390.98
Total Equity (B)	26,579.29	26,790.77
Total Capital Employed (C) = (A) + (B)	67,552.05	68,753.72
Capital Gearing Ratio (A) / (C)	61%	61%

In order to achieve the overall objective, the Company's capital management, amongst other things, aims to ensure that it meets financial covenants attached to the interest-bearing loans and borrowings that define capital structure requirements. There have been no breaches in the financial covenants of any interest-bearing loans/borrowing. The Company has been consistently focusing on reduction in long term borrowings. There are no significant changes in the objectives, policies or processes for managing capital during the year ended 31-03-2024 and 31-03-2023.

As per our report annexed

For N.A. Jayaraman & Co Chartered Accountants Firm Registration No. 001310S

**R. Palaniappan** Partner Membership No. 205112


Rajapalayam 29<sup>th</sup> May, 2024

On behalf of the Board of Directors For The Ramaraju Surgical Cotton Mills Limited

Shri P.R.Venketrama Raja Chairman (DIN: 00331406)

N.Vijay Gopal Chief Financial Officer Shri N.R.K.Ramkumar Raja Managing Director (DIN: 01948373)

P.Muthukumar Company Secretary, Mem.No. FCS12904



119, P.A.C. Ramasamy Raja Salai, Rajapalayam 626 117, Tamilnadu, India